
CAROLINA FOOTBALL

OVERALL 8-4 SACC 4-4 SHOME 6-1 SAWAY 1-3 SNEUTRAL 1-0



North Carolina Tar Heels

Head Coach: Mack Brown UNC Record: 107-72-1 (15th year)



West Virginia Mountaineers AP/Coaches Poll: NR / NR Head Coach: Neal Brown

DECEMBER 27. 2023 5:30 P.M. BANK OF AMERICA STADIUM & CHARLOTTE. N.C.

2023 SCHEDULE/RESULTS

Sept. 2	South Carolina^	W, 31-17
Sept. 10	App State	W, 40-34 (20T)
Sept. 16	Minnesota	W, 31-13
Sept. 23	at Pittsburgh*	W, 41-24
0ct. 7	Syracuse*	W, 40-7
Oct. 14	Miami*	W, 41-31
Oct. 21	Virginia*	L, 27-31
Oct. 28	at Georgia Tech*	^e L, 42-46
Nov. 4	Campbell	W, 59-7
Nov. 11	Duke* (HC)	W, 47-45 (20T)
Nov. 18	at Clemson*	L, 20-3 1
Nov. 25	at NC State*	L, 39-20
Dec. 27	West Virginia+ 5	i:30 p.m. (ESPN)

Duke's Mayo Classic *ACC Conference Game HC = Homecoming +Duke's Mayo Bowl

2022 Information

2022 Overall Record	. 9-5
2022 ACC Record	6-2
Starters Returning/Lost	15/7

Team History

First Year of Football 1888
All-Time Record745-568-54 (.565)
All-Time ACC Record321-202-16 (.610)

Matt Barrie · Dan Mullen · Harry Lyles Jr.

LEARFIELD Jones Angell · Brian Simmons · Lee Pace

((SiriusXM))

ROTEELS CON Live Stats at GoHeels.com

Channel 106 or 193

THE LEAD: For the fifth year in a row and 38th time in program history, the North Carolina Tar Heels football team will play in a bowl game. This time, the Tar Heels will face West Virginia in the 2023 Duke's Mayo Bowl. This will be the third matchup between the Tar Heels and Mountaineers and their first meeting since the 2008 Meineke Car Care Bowl in Charlotte.

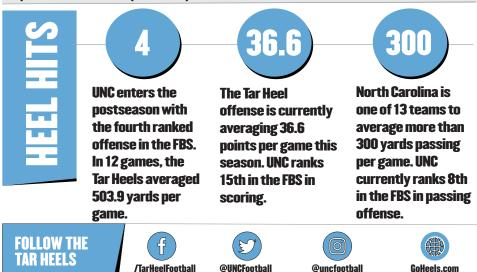
KEY STORYLINES

Following the regular season, 13 Tar Heels were named All-ACC. Omarion Hampton. **Bryson Nesbit and Cedric Gray were named** first team. Drake Mave. Kaimon Rucker and Noah Burnette were second team. **Newcomers Tez Walker and Willie Lampkin** were named to the third team along with Power Echols. Spencer Rolland, Corey Gaynor, Myles Murphy and Alijah Huzzie were named honorable mention All-ACC.

Since the end of the regular season, Omarion Hampton has garnered multiple All-America awards. Hampton was named a first-team Walter Camp All-American and a second-team All-American on the AFCA, AP, ESPN, Fox Sports, Sports Illustrated, CBS Sports/247Sports

and Sporting News lists. He was also named to the College Football News All-American Honorable Mention team.

- **UNC** has scored 30 or more points in 14 of its last 20 games.
- Carolina has scored 50 times in 56 drives in the red zone this season. The Tar Heels have scored 35 TDs and have made 15 field goals when advancing into the red zone.
- Mack Brown's five bowl victories are the most by a head coach in North Carolina history.
- In both matchups with the Mountaineers, the game was decided by seven points or less.



OFFENSE

Left Tackle

61 - Diego Pounds (6-5.5, 330, So.) 76 - William Barnes (6-4, 320, Sr.)

Left Guard

63 - Ed Montilus (6-3.25, 315, Gr.) 64 - Malik McGowan (6-3.5, 320, Jr.)

Center

53 - Willie Lampkin (5-11, 290, Jr.) -or-54 - Chance Carroll (6-2, 295, Jr.)

Right Guard

76 - William Barnes (6-4, 320, Sr.) 52 - Jonathan Adorno (6-4, 315, Sr.)

Right Tackle

75 - Spencer Rolland (6-6, 315, Gr.) 78 - Trevyon Green (6-7.5, 340, Fr.*)

Tight End

82 - Deems May (6-1.75, 230, Fr.*) 87 - Cort Halsey (6-2, 215, Fr.) 89 - Cal Tierney (6-5, 235, Fr.*)

Quarterback

15 - Conner Harrell (6-0.5, 205, Fr.*) 14 - Jefferson Boaz (6-7, 235, Jr.)

Running Back

28 - Omarion Hampton (6-0, 220, So.) 24 - British Brooks (5-11, 225, Gr.) 4 - Caleb Hood (5-11.5, 225, Jr.)

Wide Receiver

2 - Gavin Blackwell (5-11.5, 180, So.) 3 - Chris Culliver (6-1, 185, Fr.)

Wide Receiver

6 - Nate McCollum (5-8.5, 185, Jr.) 7 - Christian Hamilton (5-11, 185, Fr.)

Wide Receiver

5 - J.J. Jones (6-2.25, 210, Jr.) 11 - Paul Billups (6-1.5, 195, Fr.)

2023 DEPTH CHART

DEFENSE

Power End

10 - Desmond Evans (6-6.25, 275, Sr.) 12 - Beau Atkinson (6-5.5, 270, Fr.*)

Nose

- 98 Kevin Hester Jr. (6-3.5, 315, Sr.) -or-
- 0 Tomari Fox (6-3, 300, Sr.) 4 - Travis Shaw (6-5.25, 335, So.)

3 Tech

8 - Myles Murphy (6-4.5, 310, Sr.) -or-5 - Jahvaree Ritzie (6-4.5, 295, Jr.)

Jack

25 - Kaimon Rucker (6-1.5, 265, Sr.) 3 - Amari Gainer (6-3.5, 235, Gr.)

Linebacker (Mike)

17 - Amare Campbell (6-0, 230, Fr.) 30 - Michael Short (6-3, 225, Fr.)

Linebacker (Will)

23 - Power Echols (6-0, 225, Jr.) 34 - Caleb LaVallee (6-0.25, 225, Fr.)

Cornerback

9 - Armani Chatman (6-0, 205, Gr.) 21 - Kaleb Cost (5-10, 190, Fr.)

Boundary Safety

1 - Stick Lane (5-8.5, 190, Gr.) 13 - Ayden Duncanson (6-0.25, 185, Fr.)

Field Safety

2 - Don Chapman (6-1, 200, Sr.) 27 - Gio Biggers (6-1.5, 200, Gr.)

29 - Marcus Allen (6-1.5, 185, So.)

21 - Kaleb Cost (5-10, 190, Fr.) -or-26 - D.J. Jones (5-10.5, 200, Sr.)

SPECIAL TEAMS

Place-Kicker

98 - Noah Burnette (5-10, 175, Jr.) 37 - Liam Boyd (6-0, 200, Fr.*)

Kickoff Specialist

37 - Liam Boyd (6-0, 200, Fr.*)

Punter

96 - Tom Maginness (6-0.25, 205, So.) 92 - Cole Maynard (6-1, 180, So.)

Snapper

61 - Drew Little (5-11.25, 240, Gr.) 62 - Spencer Triplett (6-2, 235, Jr.)

Holder

92 - Cole Maynard (6-1, 180, So.)

Kickoff Return

3 - Chris Culliver (6-1, 185, Fr.) 6 - Nate McCollum (5-8.5, 185, Jr.)

Punt Return

6 - Nate McCollum (5-8.5, 185, Jr.) 21 - Kaleb Cost (5-10, 190, Fr.)

* - redshirt freshman

SEASON AND CAREER STARTS

Player, Pos		Career
Ed Montilus, OL		
Myles Murphy, DL	11	
Cedric Gray, LB	11	35
Don Chapman, DB	10	29
Gio Biggers, DB	10	26
Drake Maye, QB	11	25
Kaimon Rucker, DL	11	24
Power Echols, LB	11	24
Corey Gaynor, OL	11	24
Spencer Rolland, OT	11	23
J.J. Jones, WR	11	22
Desmond Evans, LB		
William Barnes, OL	7	20
Kevin Hester, DL	10	18
Kamari Morales, TE	5	17
DeAndre Boykins, DB	0	13
Omarion Hampton, RB	10	13
Marcus Allen, DB	11	11
Alijah Huzzie, DB	11	11
John Copenhaver, TE	9	10
Willie Lampkin, OL		
Jahvaree Ritzie, DL		
Gavin Blackwell, WR		
Kobe Paysour, WR	5	7
Diego Pounds, OL		
Tayon Holloway	6	6
Elijah Green, RB		
Tez Walker		
Caleb Hood, RB		
Nate McCollum		
Bryson Nesbit, TE		
Armani Chatman		
British Brooks, RB	2	3
Jonathan Adorno, OL		
Lejond Cavazos, DB	0	2
D.J. Jones, DB		2
Will Hardy, DB	0	1
Amari Gainer		1
Tomari Fox		
Stick Lane		1

PRONUNCIATION GUIDE

Diavore

Players
Milad Aghaiepour mih-LAHD ah-GUY-ah-pour
Beau AtkinsonBo
Kedrick Bingley-JonesKEY-drick
Jefferson Boaz BO-az
Lejond CavazosLegend cuh-VAH-sos
Jacolbe Cowan COW-ihn
Tomari Foxtuh-MAHR-ee
Trevyon Greentrey-vee-on
Omarion Hampton oh-mar-ee-on
Malaki Hamrickmahl-uh-kye
Justin KanyukCAN-yook

i layel ə	
Ben Kiernan	KEER-nehn
Caleb LaVallee	lah-VAL-ee
Jordan Louie	LEW-ee
Tom Maginness	mah-guiness
Ed Montilus	MAHN-tuh-luhs
Kamari Morales	kuh-MAHR-ee
Kobe Paysour	PAY-sore
Jahvaree Ritzie	juh-VAR-ee
Spencer Rolland	RAHL-ind
Kaimon Rucker	KAY-mun
Joel Starlings	Jo-ehl

1	×.		
		S.,	

Cornerback

15 - Tre Miller (5-9.5, 175, Fr.)

Star

2023 NUMERICAL ROSTER

No	Nama	Dec	U+	\A/+	V	Homotown	High School / Provinus School
<u>NO.</u> 0	Name Tomari Fox	Pos. DL	Ht. 6-3	<u>Wt.</u> 300	Yr. Gr.	Hometown Lawrenceville, Ga.	High School/Previous School Collins Hill
0	Tychaun 'Doc' Chapman	WR	5-9.25	300 175	Fr.*	Virginia Beach, Va.	Princess Anne
1	Andre Greene Jr.	WR	6-2	200	Fr.*	Richmond, Va.	St. Christopher's School
1	Antavious 'Stick' Lane	DB	5-8.5	190	Gr.	West Palm Beach, Fla.	William T. Dwyer/Georgia St.
2	Gavin Blackwell	WR	5-11.5	130	So.	Indian Trail, N.C.	Sun Valley
2	Don Chapman	DB	6-1	200	Sr.	San Diego, Calif.	Lincoln
3	Amari Gainer	JACK	6-3.5	235	Gr.	Tallahassee, Fla.	Chiles/Florida St.
3	Chris Culliver	WR	6-1	185	Fr.	Maiden, N.C.	Maiden
4	Caleb Hood	RB	5-11.5	225	Jr.	Rockingham, N.C.	Richmond Senior
4	Travis Shaw	DL	6-5.25	335	So.	Greensboro, N.C.	Grimsley
5	J.J. Jones	WR	6-2.25	210	Jr.	Myrtle Beach, S.C.	Myrtle Beach
5	Jahvaree Ritzie	DL	6-4	295	Jr.	Kernersville, N.C.	Glenn
6	Lejond Cavazos	DB	6-0	200	Jr.	Dallas, Texas	IMG Academy/Ohio St.
6	Nate McCollum	WR	5-8.5	185	Jr.	Atlanta, Ga.	Dutchtown/Georgia Tech
7	Derrik Allen	DB	6-1.5	210	Gr.	Marietta, Ga.	Lassiter/Georgia Tech
7	Christian Hamilton	WR	5-11	185	Fr.	Harrisburg, N.C.	Hickory Ridge
8	Myles Murphy	DL	6-4.5	310	Sr.	Greensboro, N.C.	Dudley
8	Kobe Paysour	WR	6-0.5	190	So.	Kings Mountain, N.C.	Kings Mountain
9	Armani Chatman	DB	6-0	205	Gr.	Virginia Beach, Va.	Catholic/Virginia Tech
9	Devontez 'Tez' Walker	WR	6-2.5	200	Jr.	Charlotte, N.C.	West Charlotte/Kent St.
10	Desmond Evans	DL	6-6.25	275	Sr.	Sanford, N.C.	Lee County
10	Drake Maye	QB	6-4	230	So.	Huntersville, N.C.	Myers Park
11	Ty Adams	DB	5-11	175	Fr.	Swainsboro, Ga.	Swainsboro
11	Paul Billups II	WR	6-1.5	195	Fr.	Chesapeake, Va.	Western Branch
12	Beau Atkinson	DL	6-5.5	270	Fr.*	Raleigh, N.C.	Leesville Road
12	Tad Hudson	QB	6-2.5	225	Fr.	Huntersville, N.C.	Hough
13	Ayden Duncanson	DB	6-0.25	185	Fr.	Atlanta, Ga.	Whitefield Academy
13	Tylee Craft	WR	6-5	200	Sr.	Sumter, S.C.	Sumter
14	Jefferson Boaz	QB	6-7	235	Jr.	Pilot Mountain, N.C.	East Surry
14	Jaybron Harvey	JACK	6-2.5	240	Fr.	Mebane, N.C.	Southern Durham
15	Conner Harrell	QB	6-0.5	205	Fr.*	Alabaster, Ala.	Thompson
15	Tre Miller	DB	5-9.5	175	Fr.	Birmingham, Ala.	Deer Creek (Okla.)
16	DeAndre Boykins	DB	5-11.5	205	Jr.	Concord, N.C.	Central Cabarrus
16	Russell Tabor	QB	6-2	215	So.	Charlotte, N.C.	Charlotte Country Day
17	Amare Campbell	LB	6-0	230	Fr.	Manassas, Va.	Unity Reed
18	Christopher Holliday	DB	6-4	220	Jr.	Chapel Hill, N.C.	Jordan
18	Bryson Nesbit	TE	6-5.25	235	Jr.	Charlotte, N.C.	South Mecklenburg
19	Reggie Love II	DB	5-7	165	Fr.	Raleigh, N.C.	Rolesville
19	Grady Sherrill	WR	5-8.5	180	Fr.*	Greensboro, N.C.	Page
20	Tayon Holloway	DB	6-0.5	185	Fr.*	Virginia Beach, Va.	Green Run
20	Brooks Miller	WR	5-10	180	So.	Duluth, Ga.	Greater Atlanta Christian
21	Kaleb Cost	DB	5-10	190	Fr.	Atlanta, Ga.	Sandy Creek
21	Elijah Green	RB	5-11	210	Jr.	Roswell, Ga.	Blessed Trinity
23	Power Echols	LB	6-0	225	Jr.	Charlotte, N.C.	Chambers
23	George Pettaway	RB	5-10	195	So.	Suffolk, Va.	Nansemond-Suffolk Academy
24	British Brooks	RB	5-11 6-2.5	225	Gr.	Gastonia, N.C.	Ashbrook
24 25	Malaki Hamrick	JACK	6-2.5 5-10.5	220	So. Fr.*	Shelby, N.C.	Shelby Bishmond Soniar
25 25	Kellan Hood Kaimon Rucker	rb Jack	6-1.5	190 265		Rockingham, N.C.	Richmond Senior
25 26	D.J. Jones	DB	5-1.5 5-10.5	265 200	Sr. Gr.	Hartwell, Ga. Fayetteville, N.C.	Hart County Pine Forest
20	Giovanni Biggers	DB	6-1.5	200		Woodbridge, Va.	Boys' Latin
27	Michael Hall	WR	6-1.5 6-0	200 180	Gr. Fr.*	Eden, N.C.	Morehead
27	Omarion Hampton	RB	6-0 6-0	220	So.	Clayton, N.C.	Cleveland
28 28	Alijah Huzzie	DB	5-10	220	зо. Jr.	LaGrange, Ga.	Heard County/East Tennessee St.
28 29	Marcus Allen	DB	6-1.5	185	So.	Marietta, Ga.	Walton
30	Michael Short	LB	6-3	225	50. Fr.	Charlotte, N.C.	Mallard Creek
31		DB	6-2	210	So.	Lawrenceville, Ga.	Greater Atlanta Christian
	Sebastian Cheeks	LB	6-2.5	230	50. Fr.*	Skokie, Ill.	Evanston Township
33	Cedric Gray	LB	6-2.5	235	Sr.	Charlotte, N.C.	Ardrey Kell
			-			-, -	

2023 NUMERICAL ROSTER

No.	Name	Pos.	Ht.	Wt.	Yr.	Hometown	High School/Previous School
34	Caleb LaVallee	LB	6-0.25	225	Fr.	Smyrna, Ga.	Whitefield Academy
34	Jordan Louie	RB	5-10.25	215	Fr.	Tuscaloosa, Ala.	Meadowcreek (Ga.)
35	Jaden Selby	DB	6-0.5	190	Fr.*	Potomac, Md.	Winston Churchill
36	Jalen Brooks	LB	5-10.5	240	Jr.	Knightdale, N.C.	Cardinal Gibbons
37	Jack Blythe	DB	6-2	190	Fr.	Charlotte, N.C.	Charlotte Country Day
38	Aiden Cloninger	WR	5-11.5	190	Fr.*	Gastonia, N.C.	East Gaston
38	Naari Short	DB	5-8.5	185	Jr.	Durham, N.C.	Hillside
39	Major Byrd	DB	5-9.5	200	Fr.*	Chicago, III.	Myers Park
40	Ryan Coe	PK	6-2.5	225	Gr.	McDonald, Pa.	South Fayette/Cincinnati
40	Tyler Thompson	JACK	6-5	220	Fr.	Cary, N.C.	Panther Creek
41	Kedrick Bingley-Jones	DL	6-4	305	Jr.	Concord, N.C.	Providence Day
43	Garrett Jordan	DS	6-0.5	225	Fr.*	Waxhawn, N.C.	Marvin Ridge
44	Randy 'Deuce' Caldwell	LB	6-0	230	So.	Mauldin, S.C.	Mauldin (Legacy Early College)
45	Jake Harkleroad	LB	5-10	215	Gr.	Charlotte, N.C.	Myers Park
47	CJ Murphy	LB	6-1.5	220	Fr.*	Bryn Mawr, Pa.	Radnor
48	Milad Aghaiepour	LB	5-10	220	So.	Chapel Hill, N.C.	Chapel Hill/Guilford College
51	R.J. Grigsby	OL	6-3	315	Fr.	Kennesaw, Ga.	North Cobb
52	Jonathan Adorno	OL	6-4	315	Sr.	Raleigh, N.C.	Rolesville
52	Jonny Fritz	LB	6-1	190	Fr.	Atlanta, Ga.	The Westminster Schools
53	Willie Lampkin	OL	5-11	290	Jr.	Lakeland, Fla.	Lakeland/Coastal Carolina
53	Gibson Macrae	LB	5-11	220	So.	Pinehurst, N.C.	Pinecrest
54	Chance Carroll	OL	6-2	295	Jr.	Mooresville, N.C.	Hough
55	Cade Law	LB	6-1	225	Fr.*	Kingston Springs, Tenn.	Christ Presbyterian Academy/Vanderbilt
55	Zach Rice	OL	6-4.5	315	Fr.*	Lynchburg, Va.	Liberty Christian Academy
60	Carter Kulka	OL	6-3	270	So.	Atlanta, Ga.	Woodward Academy
61	Drew Little	DS	5-11.25	240	Gr.	Richfield, N.C.	North Stanly
61	Diego Pounds	OL	6-5.5	330	So.	Raleigh, N.C.	Millbrook
62	Spencer Triplett	DS	6-2	235	Jr.	Shelby, N.C.	Shelby
63	Ed Montilus	OL	6-3.25	315	Gr.	Apopka, Fla.	Apopka
64	Malik McGowan	OL	6-3.5	320	Jr.	Charlotte, N.C.	Charlotte Catholic
65	Corey Gaynor	OL	6-3	305	Gr.	Parkland, Fla.	Stoneman Douglas/Miami
68	D.J. Geth	OL	6-3	305	Fr.	Spartanburg, S.C.	Dorman
69	Jarvis Hicks	OL	6-6.75	295	Fr.*	Cartersville, Ga.	Woodland
72	Nolan McConnell	OL	6-6.5	320	Fr.	Stafford, Va.	Colonial Forge
73	Eli Sutton	OL	6-6.75	315	So.	Murfreesboro, Tenn.	Brentwood Academy
74	Justin Kanyuk	OL	6-5.75	315	Fr.*	Bath, Pa.	Bethlehem Catholic
75	Spencer Rolland	OL	6-6	315	Gr.	Burnsville, Minn.	Apple Valley/Harvard
76	William Barnes	OL	6-4	320	Sr.	Apopka, Fla.	Apopka
78	Trevyon Green	OL	6-7.5	340	Fr.*	Prince George, Va.	Life Christian Academy
79	Bo Burkes	OL	6-2	300	Fr.*	Centreville, Ala.	Bibb County
80	Julien Randolph	TE	6-4.75	220	Fr.	Purcellville, Va.	Independence
81	John Copenhaver	TE	6-3	240	Jr.	Roswell, Ga.	Roswell
82	Deems May	TE	6-1.75	230	Fr.*	Charlotte, N.C.	Myers Park
83	Josh Espindola	WR	5-10.25	170	Fr.	Hendersonville, Tenn.	Pope John Paul II Prep
84	Cyrus Rogers	WR	5-11.5	185	So.	Raleigh, N.C.	Rolesville
85	Landon Stevens	WR	6-2	200	Jr.	Danbury, N.C.	East Surry
86	Thomas Flynn	WR	6-3	205	So.	Charlotte, N.C.	Providence Day
87	Colby Doreen	JACK	6-5	225	Jr.	Middletown, Md.	Middletown
87	Cort Halsey	TE	6-2	215	Fr.	Atherton, Calif.	Menlo School
88	Kamari Morales	TE	6-2	245	Gr.	Buck Lake, Fla.	Lincoln
89	Cal Tierney	TE	6-5	235	Fr.*	Charlotte, N.C.	Charlotte Country Day/Furman
90	Todd Pledger	РК	6-8.5	210	So.	Charlotte, N.C.	Mountain Island Charter
91	Ben Kiernan	Р	6-0	210	Gr.	Dublin, Ireland	Wakefield
92	Rodney Lora	DL	6-3	275	Fr.	North Arlington, N.J.	Woodberry Forrest (Va.)
92	Cole Maynard	Р	6-1	180	So.	Mooresville, N.C.	Hough
93	Jacolbe Cowan	DL	6-4.25	280	Jr.	Charlotte, N.C.	Providence Day/Ohio St.
94	Joel Starlings	DL	6-3.25	320	Fr.	Richmond, Va.	Benedictine
95	Liam Boyd	РК	6-0	200	Fr.*	Asheville, N.C.	Asheville/Clemson
96	Damon Bremer	DL	6-2	255	Fr.	Cameron, N.C.	Union Pines
00	Tom Maginness	Р	6-0.25	205	So.	Melbourne, Australia	St. Bede's College/Monash University
96							
96 98 98	Noah Burnette Kevin Hester Jr.	PK DL	5-10 6-3.5	175 315	Jr. Sr.	Raleigh, N.C. Kennesaw, Ga.	Leesville Road North Cobb



2023 ALPHABETICAL ROSTER

No	Name	Pos.	Ht.	Wt.	Yr.	Hometown	High School/Previous School
-	Ty Adams	DB	5-11	175	Fr.	Swainsboro, Ga.	Swainsboro
	Jonathan Adorno	OL	6-4	315	Sr.	Raleigh, N.C.	Rolesville
48	Milad Aghaiepour	LB	0-4 5-10	220	So.	Chapel Hill, N.C.	Chapel Hill/Guilford College
7	Derrik Allen	DB	6-1.5	210	Gr.	Marietta, Ga.	Lassiter/Georgia Tech
, 29	Marcus Allen	DB	6-1.5 6-1.5	185	So.	Marietta, Ga.	Walton
			6-1.5 6-5.5	270	50. Fr.*	-	Leesville Road
12	Beau Atkinson William Barnes	DL OL	6-4	320		Raleigh, N.C.	
76					Sr.	Apopka, Fla.	Apopka Boug' Lotin
27	Giovanni Biggers	DB	6-1.5	200	Gr.	Woodbridge, Va.	Boys' Latin
11	Paul Billups II	WR	6-1.5	195	Fr.	Chesapeake, Va.	Western Branch
41	Kedrick Bingley-Jones	DL	6-4	305	Jr.	Concord, N.C.	Providence Day
2	Gavin Blackwell	WR	5-11.5	180	So.	Indian Trail, N.C.	Sun Valley
37	Jack Blythe	DB	6-2	190	Fr.	Charlotte, N.C.	Charlotte Country Day
14	Jefferson Boaz	QB	6-7	235	Jr.	Pilot Mountain, N.C.	East Surry
95	Liam Boyd	PK	6-0	200	Fr.*	Asheville, N.C.	Asheville/Clemson
16	DeAndre Boykins	DB	5-11.5	205	Jr.	Concord, N.C.	Central Cabarrus
96	Damon Bremer	DL	6-2	255	Fr.	Cameron, N.C.	Union Pines
24	British Brooks	RB	5-11	225	Gr.	Gastonia, N.C.	Ashbrook
36	Jalen Brooks	LB	5-10.5	240	Jr.	Knightdale, N.C.	Cardinal Gibbons
79	Bo Burkes	OL	6-2	300	Fr.*	Centreville, Ala.	Bibb County
98	Noah Burnette	РК	5-10	175	Jr.	Raleigh, N.C.	Leesville Road
39	Major Byrd	DB	5-9.5	200	Fr.*	Chicago, III.	Myers Park
44	Randy 'Deuce' Caldwell	LB	6-0	230	So.	Mauldin, S.C.	Mauldin (Legacy Early College)
17	Amare Campbell	LB	6-0	230	Fr.	Manassas, Va.	Unity Reed
54	Chance Carroll	OL	6-2	295	Jr.	Mooresville, N.C.	Hough
6	Lejond Cavazos	DB	6-0	200	Jr.	Dallas, Texas	IMG Academy/Ohio St.
2	Don Chapman	DB	6-1	200	Sr.	San Diego, Calif.	Lincoln
0	Tychaun 'Doc' Chapman	WR	5-9.25	175	Fr.*	Virginia Beach, Va.	Princess Anne
9	Armani Chatman	DB	6-0	205	Gr.	Virginia Beach, Va.	Catholic/Virginia Tech
32	Sebastian Cheeks	LB	6-2.5	230	Fr.*	Skokie, III.	Evanston Township
38	Aiden Cloninger	WR	5-11.5	190	Fr.*	Gastonia, N.C.	East Gaston
40	Ryan Coe	РК	6-2.5	225	Gr.	McDonald, Pa.	South Fayette/Cincinnati
81	John Copenhaver	TE	6-3	240	Jr.	Roswell, Ga.	Roswell
21	Kaleb Cost	DB	5-10	190	Fr.	Atlanta, Ga.	Sandy Creek
93	Jacolbe Cowan	DL	6-4.25	280	Jr.	Charlotte, N.C.	Providence Day/Ohio St.
13	Tylee Craft	WR	6-5	200	Sr.	Sumter, S.C.	Sumter
3	Chris Culliver	WR	6-1	185	Fr.	Maiden, N.C.	Maiden
87	Colby Doreen	JACK	6-5	225	Jr.	Middletown, Md.	Middletown
13	Ayden Duncanson	DB	6-0.25	185	Fr.	Atlanta, Ga.	Whitefield Academy
23	Power Echols	LB	6-0	225	Jr.	Charlotte, N.C.	Chambers
83	Josh Espindola	WR	5-10.25	170	Fr.	Hendersonville, Tenn.	Pope John Paul II Prep
10	Desmond Evans	DL	6-6.25	275	Sr.	Sanford, N.C.	Lee County
86	Thomas Flynn	WR	6-3	205	So.	Charlotte, N.C.	Providence Day
0	Tomari Fox	DL	6-3	300	Gr.	Lawrenceville, Ga.	Collins Hill
52	Jonny Fritz	LB	6-1	190	Fr.	Atlanta, Ga.	The Westminster Schools
3	Amari Gainer	JACK	6-3.5	235	Gr.	Tallahassee, Fla.	Chiles/Florida St.
65	Corey Gaynor	OL	6-3	305	Gr.	Parkland, Fla.	Stoneman Douglas/Miami
68	D.J. Geth	OL	6-3	305	Fr.	Spartanburg, S.C.	Dorman
33	Cedric Gray	LB	6-2.5	235	Sr.	Charlotte, N.C.	Ardrey Kell
21	Elijah Green	RB	5-11	210	Jr.	Roswell, Ga.	Blessed Trinity
78	Trevyon Green	OL	6-7.5	340	Fr.*	Prince George, Va.	Life Christian Academy
1	Andre Greene Jr.	WR	6-2	200	Fr.*	Richmond, Va.	St. Christopher's School
51	R.J. Grigsby	OL	6-3	315	Fr.	Kennesaw, Ga.	North Cobb
27	Michael Hall	WR	6-0	180	Fr.*	Eden, N.C.	Morehead
87	Cort Halsey	TE	6-2	215	Fr.	Atherton, Calif.	Menlo School
7	Christian Hamilton	WR	5-11	185	Fr.	Harrisburg, N.C.	Hickory Ridge
28	Omarion Hampton	RB	6-0	220	So.	Clayton, N.C.	Cleveland
20	Malaki Hamrick	JACK	6-2.5	220	So.	Shelby, N.C.	Shelby
31	Will Hardy	DB	6-2	210	So.	Lawrenceville, Ga.	Greater Atlanta Christian
45	Jake Harkleroad	LB	5-10	215	Gr.	Charlotte, N.C.	Myers Park
43 15	Conner Harrell	QB	6-0.5	215	Fr.*	Alabaster, Ala.	Thompson
13	Jaybron Harvey	JACK	6-2.5	203	Fr.	Mebane, N.C.	Southern Durham
14		57 1011	5 2.5	2.10			

2023 ALPHABETICAL ROSTER

No.	Name	Pos.	Ht.	Wt.	Yr.	Hometown	High School/Previous School
98	Kevin Hester Jr.	DL	6-3.5	315	Sr.	Kennesaw, Ga.	North Cobb
69	Jarvis Hicks	OL	6-6.75	295	Fr.*	Cartersville, Ga.	Woodland
18	Christopher Holliday	DB	6-4	220	Jr.	Chapel Hill, N.C.	Jordan
20	Tayon Holloway	DB	6-0.5	185	Fr.*	Virginia Beach, Va.	Green Run
4	Caleb Hood	RB	5-11.5	225	Jr.	Rockingham, N.C.	Richmond Senior
25	Kellan Hood	RB	5-10.5	190	Fr.*	Rockingham, N.C.	Richmond Senior
12	Tad Hudson	QB	6-2.5	225	Fr.	Huntersville, N.C.	Hough
28	Alijah Huzzie	DB	5-10	200	Jr.	LaGrange, Ga.	Heard County/East Tennessee St.
26	D.J. Jones	DB	5-10.5	200	Gr.	Fayetteville, N.C.	Pine Forest
5	J.J. Jones	WR	6-2.25	210	Jr.	Myrtle Beach, S.C.	Myrtle Beach
43	Garrett Jordan	DS	6-0.5	225	Fr.*	Waxhawn, N.C.	Marvin Ridge
74	Justin Kanyuk	OL	6-5.75	315	Fr.*	Bath, Pa.	Bethlehem Catholic
91	Ben Kiernan	Р	6-0	210	Gr.	Dublin, Ireland	Wakefield
60	Carter Kulka	OL	6-3	270	So.	Atlanta, Ga.	Woodward Academy
53	Willie Lampkin	OL	5-11	290	Jr.	Lakeland, Fla.	Lakeland/Coastal Carolina
1	Antavious 'Stick' Lane	DB	5-8.5	190	Gr.	West Palm Beach, Fla.	William T. Dwyer/Georgia St.
34	Caleb LaVallee	LB	6-0.25	225	Fr.	Smyrna, Ga.	Whitefield Academy
55	Cade Law	LB	6-1	225	Fr.*	Kingston Springs, Tenn.	Christ Presbyterian Academy/Vanderbill
61	Drew Little	DS	5-11.25	240	Gr.	Richfield, N.C.	North Stanly
92	Rodney Lora	DL	6-3	275	Fr.	North Arlington, N.J.	Woodberry Forrest (Va.)
34	Jordan Louie	RB	5-10.25	215	Fr.	Tuscaloosa, Ala.	Meadowcreek (Ga.)
19	Reggie Love II	DB	5-7	165	Fr.	Raleigh, N.C.	Rolesville
53	Gibson Macrae	LB	5-11	220	So.	Pinehurst, N.C.	Pinecrest
96	Tom Maginness	Р	6-0.25	205	So.	Melbourne, Australia	St. Bede's College/Monash University
82	Deems May	TE	6-1.75	230	Fr.*	Charlotte, N.C.	Myers Park
10	Drake Maye	QB	6-4	230	So.	Huntersville, N.C.	Myers Park
92	Cole Maynard	Р	6-1	180	So.	Mooresville, N.C.	Hough
6	Nate McCollum	WR	5-8.5	185	Jr.	Atlanta, Ga.	Dutchtown/Georgia Tech
72	Nolan McConnell	OL	6-6.5	320	Fr.	Stafford, Va.	Colonial Forge
64	Malik McGowan	OL	6-3.5	320	Jr.	Charlotte, N.C.	Charlotte Catholic
20	Brooks Miller	WR	5-10	180	So.	Duluth, Ga.	Greater Atlanta Christian
15	Tre Miller	DB	5-9.5	175	Fr.	Birmingham, Ala.	Deer Creek (Okla.)
63	Ed Montilus	OL	6-3.25	315	Gr.	Apopka, Fla.	Apopka
88	Kamari Morales	TE	6-2	245	Gr.	Buck Lake, Fla.	Lincoln
47	CJ Murphy	LB	6-1.5	220	Fr.*	Bryn Mawr, Pa.	Radnor
8	Myles Murphy	DL	6-4.5	310	Sr.	Greensboro, N.C.	Dudley
18	Bryson Nesbit	TE	6-5.25	235	Jr.	Charlotte, N.C.	South Mecklenburg
8	Kobe Paysour	WR	6-0.5	190	So.	Kings Mountain, N.C.	Kings Mountain
23	George Pettaway	RB	5-10	195	So.	Suffolk, Va.	Nansemond-Suffolk Academy
90	Todd Pledger	РК	6-8.5	210	So.	Charlotte, N.C.	Mountain Island Charter
61	Diego Pounds	OL	6-5.5	330	So.	Raleigh, N.C.	Millbrook
80	Julien Randolph	TE	6-4.75	220	Fr.	Purcellville, Va.	Independence
55	Zach Rice	OL	6-4.5	315	Fr.*	Lynchburg, Va.	Liberty Christian Academy
5	Jahvaree Ritzie	DL	6-4	295	Jr.	Kernersville, N.C.	Glenn
84	Cyrus Rogers	WR	5-11.5	185	So.	Raleigh, N.C.	Rolesville
75	Spencer Rolland	OL	6-6	315	Gr.	Burnsville, Minn.	Apple Valley/Harvard
25	Kaimon Rucker	JACK	6-1.5	265	Sr.	Hartwell, Ga.	Hart County
35	Jaden Selby	DB	6-0.5	190	Fr.*	Potomac, Md.	Winston Churchill
4	Travis Shaw	DL	6-5.25	335	So.	Greensboro, N.C.	Grimsley
- 19	Grady Sherrill	WR	5-8.5	180	50. Fr.*	Greensboro, N.C.	Page
30	Michael Short	LB	6-3	225	Fr.	Charlotte, N.C.	Mallard Creek
38	Naari Short	DB	5-8.5	185	Jr.	Durham, N.C.	Hillside
зо 94	Joel Starlings	DB DL	5-8.5 6-3.25	320	Fr.	Richmond, Va.	Benedictine
	-						
85 72	Landon Stevens	WR	6-2 6 6 75	200	Jr.	Danbury, N.C. Murfreesboro, Tenn.	East Surry Brontwood Academy
73 16	Eli Sutton	OL	6-6.75	315	So.	,	Brentwood Academy
16	Russell Tabor	QB	6-2	215	So.	Charlotte, N.C.	Charlotte Country Day
40	Tyler Thompson	JACK	6-5	220	Fr.	Cary, N.C.	Panther Creek
89	Cal Tierney	TE	6-5	235	Fr.*	Charlotte, N.C.	Charlotte Country Day/Furman
62	Spencer Triplett	DS	6-2	235	Jr.	Shelby, N.C.	Shelby
9	Devontez 'Tez' Walker	WR	6-2.5	200	Jr.	Charlotte, N.C.	West Charlotte/Kent St.

HEAD COACH

MACK BROWN 15th year at UNC

College: Florida State ('74)

Wife: Sally

Children: Matt, Chris Katherine & Barbara

Grandchildren: Tyler, Mack, Bailey,

Caroline, Janie & Truett

COACH NOTES

- » Named North Carolina's head coach on November, 27, 2018.
- » Mack Brown's 282 career victories rank eighth on the FBS all-time list.
- Owns the second most wins among active coaches. (Nick Saban)
- » Mack Brown became the first head coach to win 100 games at two FBS schools after the Tar Heels season-opening win over South Carolina.
- » Named the 2005 Paul W. "Bear" Bryant National Coach of the Year.
- » Named the 2008 Bobby Dodd National Coach of the Year.
- » Mack Brown is one of only five active head coaches who has won a National Championship. Brown, who won the 2005 title at Texas in 2005, is accompanied by Jimbo Fisher, Nick Saban, Kirby Smart and Dabo Swinney.
- In 2022, Carolina won nine games for just the second time since Brown's first stint in Chapel Hill with 2015 being the other occurrence.
- » 2022 was UNC's sixth nine-win season since 1982 with Brown-led teams accounting for five of them.
- » In 2022, Brown led the Tar Heels to their fourth consecutive bowl game, which hadn't happened since 2016 and occurred only one other time since his departure in 1997.
- Brown was inducted into the National Football Foundation College Football Hall of Fame in December of 2018.
- In 34 drafts as a head coach, Mack
 Brown has seen 141 of his former players selected in the NFL Draft.

6	and the second			
	16	10		
	C	2	1	
1	X		1	
		0	CAR	يخ 1110
-			-	Raymon a

COACHING STAFF				
NAME	POSITION	'EARS AT UNC	COLLEGE	
Gene Chizik	Defensive Coordinator (Booth)	4th	Florida	
Lonnie Galloway	Pass Game Coord. / WRs	5th	Western Carolina	
Tommy Thigpen	Co-Defensive Coord. / Inside LBs	12th	North Carolina	
Charlton Warren	Co-Defensive Coord. / DBs	2nd	Air force	
Chip Lindsey	Offensive Coord. / QBs (Booth)	1st	Alabama	
Larry Porter	Special Teams / RBs	3rd	Memphis	
Randy Clements	Offensive Line	1st	Stephen F. Austin	
Tim Cross	Defensive Line	5th	N. Colorado	
Jason Jones	Cornerbacks (Booth)	1st	Alabama	
Freddie Kitchens	Run Game Coord. / TEs (Booth)	1st	Alabama	
Darrell Moody	Senior Advisor to the Head Coach	16th	NC State	
Sparky Woods	Senior Advisor to the Head Coach	5th	Carson-Newman	
Brian Hess	Head Strength and Conditioning Co	ach 5th	Springfield Coll.	

BROWN'S YEAR-BY-YEAR BREAKDOWN

Year	School	Record	Postseason
2023	North Carolina	8-4	Duke's Mayo Bowl
2022	North Carolina	9-5	Holiday Bowl
2021	North Carolina	6-7	Duke's Mayo Bowl
2020	North Carolina (AP: 18, ESPN 17)		8-4 Orange Bowl
2019	North Carolina	7-6	Military Bowl
2013	Texas	8-5	Valero Alamo Bowl
2012	Texas	9-4	Valero Alamo Bowl
2011	Texas	8-5	Holiday Bowl
2010	Texas	5-7	'
2009	Texas (AP: 2, USA Today: 2)	13-1	BCS National Championship
2008	Texas (AP: 4, USA Today: 3)	12-1	Fiesta Bowl
2007	Texas (AP: 10, USA Today: 10)	10-3	Holiday Bowl
2006	Texas (AP: 13, USA Today: 13)	10-3	Alamo Bowl
2005	Texas (AP: 1, USA Today/ESPN: 1)	13-0	Rose Bowl (BCS National Champions)
2004	Texas (AP: 5, USA Today/ESPN: 6)	11-1	Rose Bowl
2003	Texas (AP: 12, USA Today/ESPN: 11)	10-3	Holiday Bowl
2002	Texas (AP: 6, USA Today/ESPN: 7)	11-2	Cotton Bowl
2001	Texas (AP: 5, USA Today/ESPN: 5)	11-2	Holiday Bowl
2001	Texas (AP: 12, USA Today/ESPN: 12)	9-3	Holiday Bowl
1999	Texas (AP: 21, USA Today/ESPN: 23)	9-5	Cotton Bowl
1998	Texas (AP: 15, USA Today/ESPN: 16)	9-3	Cotton Bowl
1997	North Carolina (AP: 6, USA Today/ESPN 4)	10-1	Gator Bowl
1996	North Carolina (AP: 10, USA Today/CNN 10)	10-2	Gator Bowl
1995	North Carolina	7-5	Carquest Bowl
1994	North Carolina	8-4	Sun Bowl
1993	North Carolina (AP: 19, USA Today/CNN 21)	10-3	Gator Bowl
1992	North Carolina (AP: 19, USA Today/CNN 18)	9-3	Peach Bowl
1992	North Carolina	5-3 7-4	
1990	North Carolina	6-4-1	
1989	North Carolina	1-10	
1989	North Carolina	1-10	
1988 1987	Tulane	6-6	 Independence Bowl
	Tulane	4-7	
1986 1985	Tulane		
1985		1-10 	
1984	Oklahoma (OC)		
1983	Appalachian State	6-5	
1982	LSU (QBs)		
1981	Iowa State (OC)		
1980	Iowa State (OC)		
1979	Iowa State (WRs)		
1978	Memphis State (WRs)		
1977	Southern Miss (WRs)		
1976	Southern Miss (WRs)		
1975	Southern Miss (WRs)		
1974	Florida State (Student: WRs)		
1973	Florida State (Student: WRs)		
Total:	46 years (35 as HC)	282-148-1	26 Bowl Games (15-11)

BY THE NUMBERS



Following a recordbreaking season, **Omarion Hampton** was named to nine All-America teams.



Entering the bowl game, North Carolina is the only ACC school that touts three pass catchers in the top-20 in ACC receiving yards. (Tez Walker, J.J. Jones, Bryson Nesbit).



North Carolina is one of four teams to eclipse 2,300 yards rushing and 3,600 passing this season (LSU, Oregon, Texas, UNC).



The North Carolina offense currently ranks 10th in the FBS in 3rd down conversions. Currently, UNC is 85/173 on 3rd down.



Kaimon Rucker's 14 tackles for loss rank 6th in the ACC while his 96 TFL yards rank 1st in the ACC and 7th nationally.



Power Echols is one of seven ACC defenders with 90 or more tackles this season. Currently, Echols has 92 tackles.



Noah Burnette currently holds the fourth-highest FG percentage in the FBS (94.7%).

INSIDE THE SERIES



ACC Specialist of the Week (Nov. 11)

Neutral: 1-1-0 Last Time: L, 30-31

British Brooks

Noah Burnette

-2nd team AP All-ACC

-Mackey Award Watch List

Honorable Mention All-ACC

Butkus Award Semifinalist

-ACC LB of the Week (Oct. 16)

-Preseason All-ACC -Nagurski Award Watch List

-Lombardi Award Watch List

-2nd Team AFCA All-American

2nd Team Sporting News All-

2nd Team AP All-American

ACC RB of the Week (Nov. 18)

ACC RB of the Week (Nov. 11)

ACC RB of the Week (Oct. 16)

-ACC RB of the Week (Sept. 9)

-Honorable Mention All-ACC

ACC Specialist of the Week (Sept. 25)

Doak Walker Finalist

-1st Team All-ACC

Alijah Huzzie

Willie Lampkin

3rd Team All-ACC

-1st Team All-ACC (AP)

-2nd Team Sports Illustrated All-

-2nd Team CBS Sports All-American

Senior Bowl Defensive PLayer of the

-Walter Camp 1st Team All-American

2nd team All-ACC

John Copenhaver

-3rd Team All-ACC

-AP 1st Team All-ACC

1st team All-ACC

Omarion Hampton

American

American

Week (Oct. 23)

Power Echols

Corey Gaynor

Cedric Gray

Current Streak: 1 by WYU

TIED 1-1

HONOR ROLL

Drew Little ACC RB of the Week (Sept. 2) -Mannelly Award Watch List

> Bryson Nesbit AP 1st Team All-ACC 1st Team All-ACC Mackey Award Watch List

Drake Maye 2nd Team AP All-ACC

2nd Team All-ACC -Manning Award Finalist -Davey O'Brien Great 8 (Week 6) Manning Award Week 6 "Star of the Week' ACC QB of the Week (Oct. 16) ACC QB of the Week (Oct. 9) Preseason All-ACC Preseason Player of the Year Maxwell Award Watch List Walter Camp Award Watch List -Manning Award Watch List

Nate McCollum ACC WR of the Week (Oct. 9) ACC WR of the Week (Sept. 18)

Myles Murphy -Honorable Mention All-ACC

Spencer Rolland -Honorable Mention All-ACC -William V. Campbell Trophy Semifinalist

Kaimon Rucker

-AP 2nd Team All-ACC 2nd Team All-ACC -ACC DL of the Week (Sept. 25) ACC DL of the Week (Sept. 2) Walter Camp National Player of the Week (Sept. 2) -Wuerffel Trophy Watch List -AFCA Good Works Team Nominee

Tez Walker

3rd Team All-ACC ACC WR of the Week (Oct. 16) Preseason All-ACC Biletnikoff Award Watch List

STANDINGS

	AUU	UVEKALL
FLORIDA STATE	8-0	13-0
LOUISVILLE	7-1	10-3
NC STATE	6-2	9-3
GEORGIA TECH	5-3	6-6
VIRGINIA TECH	5-3	6-6
CLEMSON	4-4	8-4
NORTH CAROLINA	4-4	8-4
DUKE	4-4	7-5
MIAMI	3-5	7-5
BOSTON COLLEGE	3-5	6-6
SYRACUSE	2-6	6-6
PITT	2-6	3-9
VIRGINIA	2-6	3-9
WAKE FOREST	1-7	4-8

FROM THE NOTES

- » Under Brown, the Tar Heels are 47-1 when they score 40-plus points and 71-8 when they score 30-plus points.
- Since Mack Brown returned to take over the UNC program in 2019, Carolina owns a 38-26 overall record. 16 of the 26 losses have been by seven points or less with four setbacks coming in overtime.
- Carolina opened the season in Charlotte with a 31-17 victory over South Carolina in the Duke's Mayo Classic.
- Following the regular season, four Tar Heels rank in the Top-50 for All-Purpose yards in the ACC. Omarion Hampton ranks second, J.J. Jones is 38th, Bryson Nesbit is 49th and wide receiver Nate McCollum is 50th.
- The Tar Heels have only allowed points on their opponents' opening drive three times this season. Last year, Carolina allowed points on their opponents' opening drive in eight out of their 14 games.
- In Conner Harrell's lone appearance this season against Campbell, his 61-yard rush was the third longest from scrimmage and his 41-yard pass to Chris Culliver was the 15th longest pass this season for the Tar Heels. Both plays resulted in touchdowns in North Carolina's 59-7 win over the Fighting Camels.
- The 2023 Duke's Mayo Bowl is the first game North Carolina will have a different quarterback other than Drake Maye behind center since Sam Howell started the 2021 Duke's Mayo Bowl.
- Omarion Hampton's 1,442 rushing yards are the third most in a season by a Tar Heel.
 With a few yards seperating third and second place, Hampton only needs 21 yards to move up to second place.

- » Hampton rushed for 100 yards in six straight games earlier this season. He became the first Tar Heel to rush for 100 yards in six straight games since Don McCauley ran for 100 yards in eight straight games in 1970.
- Hampton became the first Tar Heel to have seven 100-yard rushing games in a season since Giovani Bernard in 2011.
- » Hampton is the first Tar Heel running back to have five games with multiple rushing touchdowns in a season since Javonte Williams in 2020.
- Hampton's 15 rushing touchdowns equal the sixthmost in a single season in UNC history.
- Hampton is currently tied with Amos Lawrence for the 9th most rushing attempts in a single season (234).
- Hampton is one of three running backs in the country that has rushed for over 1,400 yards and scored 15 touchdowns.
- » Against Duke, Bryson Nesbit tied the UNC record for career touchdown receptions by a tight end. Nesbit and former teammate Kamari Morales currently share the UNC record with 10 touchdown catches.
- » Kaimon Rucker ranks third in the ACC with 8.5 sacks this season. Rucker needs a half sack to tie Greg Ellis and William Fuller for the 9th most sacks in a single season at UNC.
- » Rucker's 81 sack yards are the most in the ACC and are tied for eighth in the FBS.
- Carolina has recorded an interception in eight of its 11 games this season. The Tar Heels have recorded two interceptions in four of its 11 games this season.

CFP POLL

RK	TEAM	W-L
1.	MICHIGAN	13-0
2.	WASHINGTON	13-0
3.	TEXAS	12-1
4.	ALABAMA	12-1
5.	FLORIDA STATE	13-0
6.	GEORGIA	12-1
7.	OHIO STATE	11-1
8.	OREGON	11-2
9.	MISSOURI	10-2
10.	PENN STATE	10-2
11.	OLE MISS	10-2
12.	OKLAHOMA	10-2
13.	LSU	9-3
14.	ARIZONA	9-3
15.	LOUISVILLE	10-3
1 6 .	NOTRE DAME	9-3
17.	IOWA	10-3
18.	NC STATE	9-3
19.	OREGON STATE	8-4
20.	OKLAHOMA STATE	9-4
21.	TENNESSEE	8-4
22.	CLEMSON	8-4
23.	LIBERTY	12-0
24.	SMU	11-2
25.	KANSAS STATE	8-4
-		

ASSOCIATED PRESS POLL

RK	TEAM	W-L
1.	MICHIGAN	13-0
1. 2.	WASHINGTON	13-0
2. 3.	TEXAS	12-1
3. 4.	FLORIDA STATE	13-0
4. 5.	ALABAMA	12-1
J. 6.	GEORGIA	12-1
o. 7.	OHIO STATE	11-1
	•••••	
8. 0	OREGON	11-2
9. 10	MISSOURI	10-2
10.	PENN STATE	10-2
11.	OLE MISS	10-2
12.	OKLAHOMA	10-2
13.	LSU	9-3
14.	ARIZONA	9-3
15.	NOTRE DAME	9-3
1 6 .	LOUISVILLE	10-3
17.	SMU	10-3
1 8 .	LIBERTY	13-0
1 9 .	NC STATE	9-3
20.	IOWA	10-3
21.	OREGON STATE	8-4
22.	OKLAHOMA STATE	9-4
23.	TULANE	11-2
24.	JAMES MADISON	11-1
25.	TENNESSEE	8-4

2023 NCAA STAT RANKINGS

Team Rankings Category

Category	NCAA	ACC
3rd Down Conversion	10th	1st
1st Down Offense	10th	1st
Passing Offense	8th	1st
Red Zone Offense	31st	1st
Rushing Offense	16th	1st
Scoring Offense	15th	2nd
Team passing Efficiancy	32nd	2nd
Total Offense	4th	1st

INDIVIDUAL RANKINGS Category NCAA

Noah Burnette

Noan burnette		
Field Goal Percentage	4th	1st
Field Goals Per Game	10th	1st
Scoring	9th	1st
Cedric Gray		
Solo Tackles	15th	4th
Total Tackles	13th	2nd
Omarion Hampton		
All Purpose	6th	2nd
Rush Yards Per Carry	24th	2nd
Rushing Touchdowns	9th	1st
Rushing Yards	5th	1st
Rushing Yards Per Game	5th	1st
Scoring	36th	5th
Total Touchdowns	11th	1st
Alijah Huzzie		
Punt Return Touchdowns	2nd	1st
Drake Maye		
Completions Per Game	18th	1st
Passing Touchdowns	19th	2nd
Passing Yards	8th	1st
Passing Yards Per Game	8th	1st
Points Responsible For	15th	2nd
Points Responsible For Per	Game 15th	2nd
Total Offense	2nd	1st
Kaimon Rucker		
Sacks	16th	3rd

TAR HEEL 2023 SEASON HIGHS & LOWS

CAROLINA

Total Yards	
High644 vs. Syracuse (10/7)	
Low	

Rushing Yards

```
High ...... 319 vs. App State (9/9)
Low ......77 at Pittsburgh (9/23)
```

Rushing Attempts

```
High ......48 vs. Syracuse (10/7)
Low .....21 vs. NC State (11/25)
```

Passing Yards

ACC

Completions

High33 vs. Syracuse (10/7) Low16 vs. Clemson (11/18)

Attempts

```
High ......49 vs. Syracuse (10/7)
Low......21 vs. Campbell (11/4)
```

Sacks

High0 vs. App State/Ga. Tech/Clemson

OPPONENTS

Total Yards High635 vs. Georgia Tech (10/28) Low221 vs. Syracuse (10/7)

Rushing Attempts

Passing Yards

Completions

High31 vs. Miami (10/15) Low11 vs. Minnesota (9/16)

Attempts

High49 vs. Miami (10/15) Low23 vs. Syracuse/Ga. Tech

Sacks

```
High .....5, Pitt/Miami
Low.....0, South Carolina (9/2)
```

TAR HEEL TRENDS

	2022	2023	Streak
August/September	3-1	4-0	W4
October	4-0	2-2	L2
November	2-2	2-2	L2
December/January	0-2	0-0	L4
	<u> </u>	00	
UNC's Conference Record	ł		
at home	2-2	3-1	W1
on the road	4-0	1-3	L3
on the rout	+0	15	25
UNC's Non-Conference R	ecord		
at home	1-1	3-0	W3
on the road	2-0	0-0	W2
neutral	0-1	1-0	W1
neutrai	0-1	1-0	VVI
LINC vs. Banked Onnone	ato		
UNC vs. Ranked Oppone		0.0	1.4
overall	0-2	0-0	L4
at home	0-0	0-0	W1
on the road	0-0	0-0	L3
neutral	0-2	0-0	L4
vs. Top 10	0-0	0-0	W1
UNC's Record in Games			
decided by 7 pts or less		1-2	L2
decided by 3 pts or less	5-1	1-0	W1
UNC's Record When Scor	ing		
less than 21 points	0-2	0-2	L6
21 or more points	8-2	7-2	W2
24 or more points	8-3	7-2	W2
30 or more points	8-1	8-1	W2
UNC's Record When Allo	wing		
less than 21 points	1-0	4-0	W8
21 or more points	5-3	3-4	L2
24 or more points	7-2	3-4	L2
30 or more points	4-3	3-4	L2
UNC's Record When			
UNC scores first	5-3	6-2	L1
Opponent scores first	4-2	2-2	L2
Leading after 1Q	6-2	4-2	L1
Trailing after 1Q	2-2	0-2	L4
Leading at halftime	5-2	6-2	W2
Trailing at halftime	3-3	1-2	L2
	<u> </u>	8-1	W2
Leading after 3Q			
Trailing after 3Q	2-3	0-2	L4
UNC's Record With	0.0	0.0	12
less than 300 yards	0-0	0-0	L2
400+ yards total offense	9-0	7-3	L1
500+ yards total offense	5-0	6-1	W2
600+ yards total offense	1-0	1-0	W8
less than 100 yards rush	1-1	1-0	W2
150+ yards rushing	7-1	5-0	W5
200+ yards rushing	2-0	4-2	L1
250+ yards rushing	1-0	2-1	W1
less than 200 yards pass	0-0	0-0	L1
200+ yards passing	9-5	8-4	L2
300+ yards passing	6-1	4-2	W2
350+ yards passing	5-0	3-1	W1
400+ yards passing	1-0	2-0	W5
450+ yards passing	0-0	0-0	W1
		~ ~	

CAREER RECORDS

TOTAL OFFENSE

<u>Rk.</u>	Name, Pos., Years	Yards
1.	Sam Howell, QB, 2019-20	11,292
2.	Marquise Williams, QB, 2012-15	10,423
3.	Darian Durant, QB, 2001-04	. 9,630
4.	Drake Maye, QB, 2021	9,227
5.	T.J. Yates, QB, 2007-10	. 9,044
6.	Bryn Renner, QB, 2010-13	. 8,128
7.	Ronald Curry, QB, 1998-2001.	. 6,236
8.	Jason Stanicek, QB, 1991-94	. 5,497
9.	Mitch Trubisky, QB, 2014-16 .	. 5,201
10.	Charlie Justice, HB, 1946-49	. 4,883

PASSING TOUCHDOWNS

TDs

Rk. Name, Years

- 5. Marquise Williams, 2012-15.....61
- 6. T.J. Yates, 2007-10.....58
- 7. Mitch Trubisky, 2014-16......41
- 8. Chris Keldorf, 1996-97......35
- 9. Matt Kupec, 1976-79..... 33
- 10. Scott Stankavage, 1980-83 30

CAREER 300-YARD GAMES

Rk.	Name, Years	Games
1.	Sam Howell, 2019-21	14

- 2. Drake Maye, 2021-.... 12
- 3. Bryn Renner, 2010-13 10
- 4. T.J. Yates, 2007-10.....6
 - Mitch Trubisky, 2014-16.....6

PASSING YARDS

Rk. Name, Years	Yards
1. Sam Howell, 2019-21	10,283
2. T.J. Yates, 2007-10	. 9,377
3. Darian Durant, 2001-04	. 8,755
4. Bryn Renner, 2010-13	. 8,221
5. Drake Maye, 2021	8,018
6. Marquise Williams, 2012-15.	. 7,965
7. Ronald Curry, 1998-2001	. 4,987
8. Mitch Trubisky, 2014-16	. 4,762
9. Jason Stanicek, 1991-94	. 4,683
10. Mike Thomas, 1991-95	. 4,368

CAREER COMPLETIONS

Rk.	Name, Years	Comp.
1.	T.J. Yates, 2007-10	795
2.	Sam Howell, 2019-21	713
3.	Darian Durant, 2001-04	701
4.	Bryn Renner, 2010-13	668
5.	Marquise Williams, 2012-15.	625
6.	Drake Maye, 2021	618
7.	Mitch Trubisky, 2014-16	386
8.	Jason Stanicek, 1991-94	372
9.	Ronald Curry, 1998-2001	345
10.	Matt Kupec, 1976-79	305
	Chris Keldorf, 1996-97	305

CAREER 400-YARD GAMES

Rk	. Name, Years	Games
1.	T.J. Yates, 2007-10	3
	Mitch Trubisky, 2014-16	3
	Sam Howell, 2019-21	3
	Drake Maye, 2021	3
4.	Marquise Williams,	2
5.	Mark Maye, Chris Keldorf, Da	arian
	Durant	.1 Each

SEASON RECORDS

TOTAL OFFENSE

Rk. Name, Year Yards		
1.	Drake Maye, 2022	5,019
2.	Drake Maye, 2023	4,057
3.	Mitch Trubisky, 2016	.4,056
4.	Marquise Williams, 2015	.4,020
5.	Marquise Williams, 2014	.3,856
6.	Sam Howell, 2021	.3,884
7.	Sam Howell, 2020	.3,732
8.	Sam Howell, 2019	.3,676
9.	Bryn Renner, 2012	.3,394
10	. T.J. Yates, 2010	.3,341

TOTAL PLAYS

Rk. Name, Year Plays			
1.	Drake Maye, QB, 2022		
2.	Marquise Williams, QB, 2014621		
3.	Mitch Trubisky, QB, 2016540		
4.	Drake Maye, 2023537		
5.	Sam Howell, QB, 2021530		
6.	Sam Howell, QB, 2019516		
7.	Marquise Williams, QB, 2015515		
8.	T.J. Yates, QB, 2010		
9.	Bryn Renner, QB, 2012		
10	. Darian Durant, QB, 2003480		

SINGLE-SEASON 200-YARD GAMES

Rk. Name, Years Games

1.	Drake Maye, 2022 14
2.	Sam Howell, 2020
	Drake Maye, 2023 12
4.	Bryn Renner, 201110
	Bryn Renner, 201210
	Marquise Williams, 2015 10
	Mitch Trubisky, 201610
	Sam Howell, 2019 10
	Sam Howell, 2021 10

SINGLE-SEASON 300-YARD GAMES

Rk. Name, Years	Games
1. Drake Maye, 2022	7

COMPLETIONS

Rk	. Name, Year Comp.
1.	Drake Maye, 2022 342
2.	Mitch Trubisky, 2016
3.	T.J. Yates, 2010
4.	Bryn Renner, 2012
5.	Marquise Williams, 2014 270
6.	Drake Maye, 2023 269
7.	Sam Howell, 2019 259
8.	Bryn Renner, 2011
9.	Sam Howell, 2020 237
10	. Darian Durant, 2003 234

PASSING ATTEMPTS

Rk	. Name, Year	Attempts
1.	Drake Maye, 2022	517
2.	Mitch Trubisky, 2016	447
3.	Marquise Williams, 2014 .	428
4.	Drake Maye, 2023	425
5.	T.J. Yates, 2010	422
	Bryn Renner, 2012	422
	Sam Howell, 2019	422
8.	Darian Durant, 2003	389
9.	T.J. Yates, 2007	365
	Marquise Williams, 2015 .	357

PASSING YARDS

Rk. Name, Year Yards		
1.	Drake Maye, 2022	4,321
2.	Mitch Trubisky, 2016	3,748
3.	Sam Howell, 2019	3,641
4.	Drake Maye, 2023	3,608
5.	Sam Howell, 2020	3,586
6.	T.J. Yates, 2010	3,418
7.	Bryn Renner, 2012	3,356
8.	Bryn Renner, 2011	3,086
9.	Marquise Williams, 2015	3,072
10	. Marquise Williams, 2014	3,068

PASSING TOUCHDOWNS

Rk. Name, Year	. TDs
1. Sam Howell, 2019	38
Drake Maye, 2022	38
3. Mitch Trubisky, 2016	30
Sam Howell, 2020	30
5. Bryn Renner, 2012	28
6. Bryn Renner, 2011	26
7. Marquise Williams, 2015	24
Sam Howell, 2021	24
Drake Maye, 2023	24
10. Chris Keldorf, 1996	23

COMPLETION PERCENTAGE

Rk. Name, Year		Cmp-Att. Pct.
1.	Chris Kupec, 1974	104-150693
2.	Bryn Renner, 2011	239-350 683
3.	Sam Howell, 2020	237-348 681
4.	Mitch Trubisky,2016	304-447 680
5.	T.J. Yates, 2010	282-422668
6.	Drake Maye, 2022	342-517 662
7.	Bryn Renner, 2013	152-231658
8.	Bryn Renner, 2012	276-422 654
9.	Jason Stanicek, 1993	139-217641
10	. Darian Durant, 2001	142-223637
	Drake Maye, 2023	269-425 633

SINGLE GAME RECORDS

TOTAL OFFENSE

GAME (400 OR MORE YARDS)

Rk.	Name, Opponent, Year	Yards	
1.	Sam Howell vs. Wake Forest, 2020	571	
2.	Marquise Williams vs. Duke, 2015	524	
3.	Drake Maye at Wake Forest, 2022	. 519	
4.	Drake Maye vs. Syracuse, 2023	. 497	
5.	Marquise Williams vs. Old Dominion, 2013	469	
6.	Marquise Williams vs. Georgia Tech, 2014	463	
7.	Mitch Trubisky vs. James Madison, 2016	458	
8.	Sam Howell vs. Georgia State, 2021	456	
9.	Drake Maye vs. Minnesota, 2023	. 448	
10.	T.J. Yates at Florida State, 2010	443	
11.	Sam Howell at Notre Dame, 2021	441	
12.	Mitch Trubisky vs. Pittsburgh, 2016	440	
13.	Marquise Williams at Notre Dame, 2014	435	
14.	Darian Durant at Arizona State, 2002	426	
15.	Mark Maye at Georgia Tech, 1987	420	
16.	Sam Howell vs. Virginia, 2021	419	
17.	Sam Howell at Virginia, 2020	418	
18.	Gayle Bomar at Wake Forest, 1968	416	
19.	Drake Maye vs. Pittsburgh, 2022	. 413	
20.	Sam Howell at NC State, 2019	405	

TOTAL PLAYS

GAME

- Rk. Name, Opponent
- Drake Maye at Wake Forest, 2022 (467 yards)...68 1.
- 2. Marquise Williams vs. Georgia Tech, 2014. 63 (463 yards)
- Drake Maye vs. NC State, 2022 (265 yards) 63 Gayle Bomar at Wake Forest, 1968 (416 yards) 4. Drake Maye vs. Syracuse, 2023 (497 yards) 61

MOST YARDS GAINED

Game: 571 by Sam Howell vs. Wake Forest, 2020 (21 rushing, 550 passing)

TOTAL OFFENSE

TOTAL OFFENSE	
SINGLE-GAME HIGHS (600 OR MOR	
778 at Miami, 2020	W, 62-26
742 vs. Wake Forest, 2020	W, 59-53
721 vs. Old Dominion, 2013	W, 80-20
714 vs. Maryland, 1993	W, 59-42
704 vs. Duke, 2015	W, 66-31
699 vs. Virginia, 2021	W, 59-39
675 vs. VMI, 1969	W, 61-11
656 vs. Virginia Tech, 2020	W, 56-45
654 vs. Western Carolina, 2018	W, 49-26
644 vs. Syracuse, 2023	W, 40-7
643 vs. Army, 1982	W, 62-8
637 vs. Ohio, 1995	W, 62-0
635 vs. James Madison, 2016	W, 56-28
620 at NC State, 2019	W, 41-10
616 vs. Duke, 1970	W, 59-34
613 vs. The Citadel, 1986	W, 45-14
611 vs. Western Carolina, 2017	W, 65-10
608 vs. Florida A&M, 2022	W, 56-24
607 vs. Georgia State, 2021	W, 59-17
605 at Duke, 1986	W, 42-35
604 vs. Virginia, 1935	W, 61-0
600 vs. Virginia, 1943 (Norfolk)	W, 54-7

RUSHING YARDS

GAME (200 OR MORE YARDS)

0/11		
Rk.	Name, Opponent, Year	Yards
1.	Derrick Fenner vs. Virginia, 1986	328
2.	Michael Carter at Miami, 2020	308
3.	Kennard Martin at Duke, 1988	291
4.	Amos Lawrence at Virginia, 1977	286
5.	Don McCauley vs. Duke, 1970	279
6.	Giovani Bernard vs. Virginia Tech, 2012	262
7.	Mike Voight vs. Duke, 1976	261
8.	Natrone Means at Duke, 1990	256
9.	Natrone Means at Maryland, 1992	249
10.	Kelvin Bryant at Duke, 1981	247
11.	Ronnie McGill vs. Wake Forest, 2003	244
12.	Javonte Williams at Miami, 2020	236
13.	Omarion Hampton vs. App State, 2023	234
14.	Tyrone Anthony vs. Duke, 1983	232
15.	Mike Voight vs. Clemson, 1975	228
16.	Tyrone Anthony vs. Wake Forest, 1981	224
17.	Elijah Hood at NC State, 2015	220
18.	Amos Lawrence at NC State, 1977	216
	Derrick Fenner vs. The Citadel, 1986	216
	Natrone Means vs. Virginia, 1992	216
21.	Amos Lawrence at Army, 1979	214
	Michael Carter vs. Virginia Tech, 2020	214
23.	Ty Chandler vs. Wake Forest, 2021	213
24.	Kelvin Bryant vs. East Carolina, 1981	211
25.	Mike Voight vs. East Carolina, 1975	209
	Ethan Horton at Memphis State, 1984	209
27.	Ethan Horton vs. Vanderbilt, 1982	201

PASSING YARDS

GAME (400 OR MORE YARDS)

Plays

Rk.	Name, Opponent, Year	Yards
1.	Sam Howell vs. Wake Forest, 2020	550
2.	Marquise Williams vs. Duke, 2015	494
3.	Mitch Trubisky vs. Pittsburgh, 2016	453
4.	Drake Maye at Wake Forest, 2022	448
5.	Sam Howell at Virginia, 2020	443
6.	Drake Maye vs. Syracuse, 2023	442
7.	T.J. Yates at Florida State, 2010	439
8.	Mitch Trubisky vs. James Madison, 2016	432
9.	Darian Durant at Arizona State, 2002	417
10		445

- 10. Chris Keldorf at Texas Christian, 1997415
- 11. Drake Maye vs. Minnesota, 2023...... 414

TOUCHDOWN PASSES

GAME

Rk.	Name, Opponent, Year	TDs
1.	Sam Howell vs. Wake Forest, 2020	6
2.	Kevin Anthony vs. Wake Forest, 1985	5
	Darian Durant at Arizona State, 2002	5
	Bryn Renner at Louisville, 2012	5
	Bryn Renner vs. Maryland, 2012	5
	Marquise Williams vs. Old Dominion, 2013	5
	Mitch Trubisky vs. Pittsburgh, 2016	5
	Sam Howell at Virginia Tech, 2019	5
	Sam Howell vs. Virginia, 2021	5
	Drake Maye vs. Florida A&M, 2022	5
	Drake Maye vs. Notre Dame, 2022	5
	Drake Maye vs. Pittsburgh, 2022	5

RECEPTION YARDS

GAI	ME (150 OR MORE YARDS)
Rk.	Name, Opponent, Year Yards
1.	Randy Marriott at Georgia Tech, 1987 247
2.	Dyami Brown at Virginia, 2020
3.	Dwight Jones at Florida State, 2010 233
4.	Jheranie Boyd vs. LSU in Atlanta, 2010 221
5.	Hakeem Nicks vs. West Virginia, 2008*217
	(Meineke Car Care Bowl)
6.	Octavus Barnes vs. Ohio, 1995
7.	Ryan Switzer vs. Pittsburgh, 2016 208
8.	Josh Downs vs. Virginia, 2021
9.	Dyami Brown vs. Virginia, 2019 202
10.	Eric Ebron vs. Miami, 2013 199

RECEIVING TOUCHDOWNS

GAME Rk. Name, Opponent, Year TDs 1. Chesley Borders vs. Arizona State, 2002 4 2. Charles Waddell at Clemson, 1974 3 Mark Smith vs. Miami of Ohio, 1983 3 Earl Winfield vs. Wake Forest, 1985 3 Randy Marriott at Georgia Tech, 1987 3 Marcus Wall at Wake Forest, 1994 3 Octavus Barnes vs. Ohio, 1995...... 3 L.C. Stevens vs. Maryland, 1996...... 3 Hakeem Nicks vs. Boston College, 2008 3 Hakeem Nicks vs. West Virginia 2008 (Meineke Car Care Bowl) 3 Dwight Jones vs. Duke, 2011 3 Mack Hollins vs. Wake Forest, 2015 3 Dyami Brown vs. Virginia, 2019 3 Dyami Brown at Virginia, 2020...... 3 Josh Downs at Wake Forest, 2022 3 Tez Walker vs. Miami, 2023.....3

SACKS

GAI	ME	
Rk.	Name, Opponent, Year Sa	icks
1.	Julius Peppers, Virginia, 2001	4
2.	Kareem Martin, at Pittsburgh, 2013	3.5
3.	Tomon Fox, Miami, 2019	3

INTERCEPTIONS

GAI	ME	
Rk.	Name, Opponent, Year	INT
1.	Don Jackson at Tennessee, 1935	4
2.	Dre Bly vs. Georgia Tech, 1996	3
	Walter Black vs. Virginia, 1981	3
	Steve Streater vs. Duke, 1980	3

QUARTERBACKS



6-4.5 • 220 • SOPHOMORE • Charlotte, N.C. • Myers Park

SEASON HIGHS

Passing Yards: 442 vs. Syracuse
Touchdown Passes: 4, vs. Miami/Campbell
Longest Pass: 77, vs. Syracuse
Total Passes: 48, vs. Virginia
Completed Passes: 33, vs. Syracuse
Rushing Yards: 106, at NC State
Rushing Touchdowns: 2, 2 Times (Pitt & Duke)
Rushing Attempts: 14, vs. Syracuse
Longest Rush: 56, at NC State

CAREER HIGHS

Passing Yards: 448 at Wake Forest , 11/12/22Touchdown Passes: 5, 3 times, Last vs. Pitt, 10/29/22Longest Pass: 80 vs. Notre Dame, 09/24/22Total Passes: 49, 2 times, Last vs. NC State, 11/25/22Completed Passes: 34 vs Pittsburgh, 10/29/22Rushing Yards: 106, at NC State, (11/25/23)Rushing Touchdowns: 2, 2 Times, Last vs. Pitt (9/23)Rushing Attempts: 19 at Wake Forest, 11/12/22Longest Rush: 56 at NC State, 11/25/23

CAREER STATISTICS

	PASSING									RUSHING							
YR	GP	CMP	ATT	INT	YDS	TDS	LG	%	AVG/P	AVG/G	ATT	YDS	TD	LONG	AVG/A	AVG/G	
2023	12	269	425	9	3608	24	77	.63	13.4	300.7	112	449	9	56	4.0	37.4	
2022	14	342	517	7	4321	38	80	.66	12.6	308.6	184	698	7	42	3.8	49.9	
2021	4	7	10	0	89	1	46	.70	12.7	22.3	6	62	0	19	10.3	15.5	
TOTAL	00	618	952	10	0040	63	80	.65	0.4	267.3	302	1209	16	56	4.0	40.3	

- » After declaring for the 2024 NFL Draft, Maye will leave UNC with the second most 300-yard passing games at Carolina with 12. He is fourth all time in passing touchdowns (63) and total offense with 9,227 total yards. He ranks fifth in career passing yards with 8,018 and sixth in career completions with 618.
- Maye is the only FBS QB to produce 9,000 yards of total offense over the last two seasons and his 7,929 passing yards over the last two seasons are the fourth-most in the FBS.
- His 78 touchdown passes over the last two seasons is the fifth-most among FBS players.
- » Maye is the only FBS QB with 7,500 passing yards and 1,000 rushing yards over the last two seasons.
- » Nationally, Maye ended the regular season averaging 338.1 yards per game. He only trailed Heisman winner Jayden Daniels of LSU.
- » Amongst national quarterback leaders this season, Maye ranked 8th in passing yards per game (300.7) and passing yards with 3,608.
- » Since the start of 2022, in the red zone, Drake Maye threw 34 TD's and only two INT's.
- Drake Maye led the ACC with 3,354 passing yards this season. Maye is the only ACC quarterback with more than 3,000 passing yards this season.
- In 2023, when the Tar Heels trailed by a touchdown, Maye's passer rating was 174.79.
- » Maye threw for at least 300 yards 12

times in his career. UNC's record was 9-3 in those games.

- Maye threw for at least 200 yards in all 12 games this season and in all 26 games as a starter. Against NC State, Maye passed Bryn Renner for the second most 200 yard passing games in Tar Heel history.
- » With his 12th 200-yard passing game this season, Maye became the first Tar Heel to record 12 or more 200 yard passing games in two seasons as a starter.
- » Maye completed 20 or more passes 17 times and 30 or more passes four times since the start of the 2022 season. The Tar Heels have a 4-0 record when Maye throws for over 30 completions.
- Against ACC opponents this season, Maye was 179 of 300 (59.7%) for 2,473 yards, 16 TD's and five INT's.
- Maye threw at least one touchdown pass in 11 of the 12 games this season and in 23 of 26 career starts. He threw multiple touchdowns in 19 of 26 career starts.
- » Maye recorded 11 games in his career with at least three passing touchdowns and no interceptions.
- » As a starter, Maye passed for 8,018 yards. He is the third Tar Heel quarterback to eclipse 8,000 passing yards and 9,000 total offense yards (Sam Howell and Darian Durant).
- » Maye posted 1,209 career rushing yards. He is only the fourth Tar Heel quarterback since 1980 to have over 1,000 rushing yards in his career. The other three are Ronald Curry, Marquise Williams and Sam Howell.

- » On six occasions this season and 11 times during his career, Maye rushed for and threw a touchdown pass.
- » Maye threw his 60th career passing touchdown on a go-ahead fourthquarter score to Bryson Nesbit against Duke.
- » Against UVA, Maye recorded his seventh career game with multiple 20+ yard TD passes and the sixth quarterback in UNC history to tally 500 or more career completions.
- » Maye has recorded two of the top-10 total offense games in UNC history this season. Maye tallied 448 yards versus Minnesota and 497 against Syracuse.
- This season, Maye recorded two of UNC's top-11 highest single-game passing yard games. He collected 414 passing yards against Minnesota and 442 versus Syracuse.
- » Maye threw for a season-high four touchdowns against Miami, his fifth career game with four or more passing touchdowns. Maye also registered his 10th career game with three or more touchdown passes without an interception.
- » Against Miami, Maye became the sixth Tar Heel to accumulate 7,000 career total yards and became only the sixth quarterback in North Carolina history to tally 50 touchdown passes in his career.
- » Named ACC Quarterback of the Week following his performance against Syracuse and Miami.
- Named ACC QB of the Week, Davey O'Brien "Great 8" and the Manning "Star of the Week" following Cuse.

- Maye became the first UNC QB to complete 70% of his passes in each of the first five games of a season against Syracuse and recorded his third 400-yard passing game. He is now tied with T.J. Yates, Mitch Trubisky and Sam Howell for the most 400-yard passing games in UNC history.
- » Against the Orange, Maye set season-highs in passing yards (442), touchdown passes (3), longest pass (77 yards), total passes (47), completed passes (33) and rushing attempts (14).
- » Maye tied his career-high with two rushing touchdowns versus Pittsburgh.
- » Named Shaun Alexander, FWAA Freshman All-American and FWAA Freshman of the Year in 2022.
- » Manning Award Finalist last season.
- Selected ACC Player of the Year, ACC Offensive Player of the Year, ACC Rookie of the Year and ACC Offensive Rookie of the Year in 2022.
- » Only the second player in ACC history to sweep all four awards joining Jameis Winston in 2013.
- » First-team All-ACC in 2022.
- » Named ACC Rookie of the Week five times and QB of the Week on six occasions.
- Completed 342-of-517 passes (66.2%) for 4,321 yards and 38 TDs, while rushing for 698 yards and seven TDs.
- Became just the sixth QB since 2010 to post 4,000 pass yards, 35 pass TDs, 650 rush yards and seven rush TDs in a season joining Kyler Murray (2018), DeShaun Watson (2015, '16), Marcus Mariota (2014), Johnny Manziel (2013) and Robert Griffin III (2011).
- » Finished second nationally in total offense per game (358.5), sixth in passing yards (308.6) and tied for fifth in passing TDs (38).
- » Tied for third nationally and ranked second in the Power 5 with 45 total touchdowns (38 pass, 7 rush) and 272 points accounted for.
- Set school single-season records for yards passing (4,321), completions (342) and attempts (517).
- » Tied the UNC single-season record for touchdown passes (38).
- » Averaged 308.6 yards passing per game and led the team with 698 yards rushing.
- » Joined Patrick Mahomes (2016) and Johnny Manziel (2013) as the last three QBs to average over 300 pass yards per game, while leading their team in rushing.
- » Sixth player in ACC history with more than 4,300 yards passing.

Became the fifth quarterback in ACC history with over 5,000 yards of total offense for a single-season finishing with 5,019 yards.

DRAKE MAYE

2023 GAME BY GAME STATS

LAPON	10								nu		J
OPP.	CMP	ATT	INT	%	YDS	TD	LG	ATT	YDS	TDS	LG
SCAR	24	32	2	75.0	269	2	37	4	25	0	16
APP	21	30	0	70.0	208	0	57	11	57	1	13
MINN	29	40	2	72.5	414	2	55	13	34	0	12
PITT	22	30	0	73.3	296	1	52	10	3	2	15
SU	33	47	0	70.2	442	3	77	14	55	1	12
MIAMI	17	33	0	51.5	273	4	56	10	10	0	12
UVA	24	48	1	50.0	347	2	62	6	17	1	10
GT	17	25	0	68.0	310	2	46	10	58	1	14
CU	16	23	0	69.6	244	4	45	3	-5	0	4
DUKE	28	43	1	65.1	342	1	48	12	22	2	14
CLEM	16	36	1	44.4	209	1	43	10	67	0	30
NCST	22	38	2	57.9	254	2	30	9	106	1	56
TOTALS	269	425	9	64.0	3608	24	77	112	449	9	56

2022 GAME BY GAME STATS

LY22II	16								KU	SHIN	Ĵ
OPP.	CMP	ATT	INT	%	YDS	TD	LG	ATT	YDS	TDS	LG
FL A&M	29	37	0	78.4	294	5	33	4	55	0	42
APP ST	24	36	0	66.7	352	4	42	12	76	1	27
GA ST.	19	24	1	79.2	284	2	55	10	15	0	7
ND	17	32	0	53.1	301	5	80	13	36	0	15
VA TECH	126	36	0	72.2	363	3	35	13	73	2	14
MIAMI	19	28	2	67.9	309	2	74	14	53	0	33
DUKE	28	38	0	73.7	380	3	53	18	70	0	16
PITT	34	44	0	77.3	388	5	50	14	61	0	15
UVA	26	37	0	70.3	293	2	32	16	74	1	26
WF	31	49	0	63.3	448	3	45	19	71	1	19
GT	16	30	1	53.3	202	0	36	14	13	0	16
NCSU	29	49	1	59.2	233	1	19	14	32	1	14
CLEM.	26	42	2	61.9	268	0	28	11	24	1	12
UO	18	35	0	51.4	206	3	49	12	45	0	24
TOTALS	342	517	7	66.2	4321	38	80	184	698	7	42

2021 GAME BY GAME STATS

THIC CEACON.

OPP.	CMP	ATT	INT	%	YDS	TD	LG	ATT	YDS	TDS	LG
GA ST.	0	0	0	0	0	0	0	0	0	0	0
DUKE	0	0	0	0	0	0	0	0	0	0	0
WOFF.	7	9	0	77.8	89	1	46	4	38	0	18
S. CAR.	0	1	0	0	0	0	0	2	24	0	19
TOTALS	7	10	0		89	1	46	6	62	0	19

3RD QUARTER BREAKDOWN

THIS SEASON:	•44 first downs
• 79-117 (67.5%)	•24 plays of 15+
 1050 passing yds 	yards.
• 8 TD • 1 INTs	 12 plays of 25+
 Rating of 163.8 	yards.

1ST DOWN BREAKDOWN

THIS SEASON:

- 126-183 (69%)
- 1506 passing yards
- 9 TD 5 INTs
- Rating of 148.8
- 53 completions went for 1st downs.
- 36 plays went 15+ yards.
- 17 plays went for 25+ yards.

3RD DOWN BREAKDOWN

THIS SEASON:

- ·50-84 (60%)
- 719 passing yards
- 5 TD 0 INTs
- Rating of 151.1
- 33 completions went for 1st downs.
- 13 plays went 15+ yards.
- Eight plays went for 25+ yards.

WHEN TRAILING BY 1-7 POINTS

THIS SEASON:

- •44-71 (62%)
- 781 passing yards
- 5 TD 1 INTs
- Rating of 174.8
- 26 completions went for 1st downs.
- 18 plays went 15+ yards.
- 13 plays went for 25+ yards.

DRAKE VS. THE FIELD

THIS SLASUN.					
Jayden Daniels -	236/327	(72.2%),	3,812 yds,	33 TDs,	9 INTs
Drake Maye -	269/425	(63.3%),	3,608 yds,	, 24 TDs,	9 INTs
Bo Nix -	336/435	(77.2%),	4,145 yds,	40 TDs,	3 INTs ^
Michael Penix -	307/466	(65.9%),	4,218 yds,	33 TDs,	9 INTs ^
Caleb Williams -	266/388	(68.6%),	3,633 yds,	30 TDs,	5 INTs

^Played in one more game than Drake

Drake Maye is the only QB on the list with an All-American and 1st team All-Conference Running Back.

ck in ACC ds of total

RIISHING

DUCUINO

CONNER HARRELL 6-0.5 • 205 • REDSHIRT FRESHMAN

ALABASTER, ALA. • THOMPSON

SEASON HIGHS

Passing Yards: 71, vs. Campbell **Touchdown Passes: 1, vs. Campbell** Longest Pass: 41, vs. Campbell **Total Passes: 4, vs. Campbell Completed Passes: 4, vs. Campbell Rushing Yards: 61, vs. Campbell Rushing Touchdowns: 1, vs. Campbell** Rushing Attempts: 2, Twice, Last vs. Campbell Longest Rush: 61, vs. Campbell

CAREER HIGHS

Passing Yards: 71, vs. Campbell, 11/04/23 Touchdown Passes: 1, vs. Campbell, 11/04/23 Longest Pass: 41, vs. Campbell, 11/04/23 Total Passes: 4, vs. Campbell, 11/04/23 Completed Passes: 4, vs. Campbell, 11/04/23 Rushing Yards: 61, vs. Campbell, 11/04/23 Rushing Touchdowns: 1, vs. Campbell, 11/04/23 Rushing Attempts: 2, Twice, Last vs. Campbell, 11/04/23 Longest Rush: 61, vs. Campbell, 11/04/23

CAREER STATISTICS

PASSING

		CMP	ATT	INT	YDS	TDS	LG	%	
2022	0	0	0	0	0	0	0	0	
2023	4	4	6	0	71	1	41	66.7	
TOTAL	3	4	6	0	71	1	41	66.7	

2023 GAME BY GAME STATS

OPP.	CMP	ATT	INT	YDS	TDS	LG	%	
SCAR	DNP							
APP	DNP							
MINN	DNP							
PITT	0	0	0	0	0	0	0	
SU	0	2	0	0	0	0	0	
MIAMI	DNP							
UVA	DNP							
GT	DNP							
CU	4	4	0	71	1	41	100	
DUKE	DNP							
CLEM	DNP							
NCSU	0	0	0	0	0	0	0	
TOTALS	4	6	0	71	1	41	66.7 %	

- Entered in relief of Drake Maye in the fourth quarter of the NC State game in 2023. Did not attempt a pass.
- » Threw for 71 yards and one touchdown while adding a 61-yard rush touchdown against Campbell.
- Recorded his first collegiate passing attempts against Syracuse earlier this season.
- Took one snap in relief of Drake Maye against Pitt for his Tar Heel debut.
- Redshirted in 2022.
- An early enrollee who is a three-star prospect listed as the nation's No. 42 quarterback and the No. 29 player in Alabama in the 247Sports Composite.
- Ranked as the nation's No. 10 dualthreat guarterback and the No. 27 player in the state by Rivals.
- Tabbed as the nation's No. 23 dualthreat guarterback and the No. 35 player in the state according to ESPN.
- Listed as the Nation's No. 30 quarterback and the No. 24 player in the state by On3.
- Tabbed the Alabama Sports Writers Association 7A Back of the Year.
- A first-team all-state and all-county selection.
- » A two-time state champion.
- Completed 371-of-515 passes (72%) for 6,100 yards and 81 TDs with only six INTs over his final two prep seasons and rushed for 680 yards and nine TDs.
- Went 24-1 as the starting QB in high school.
- Posted 2,532 yards and 39 TDs on 142-203 (70%) passing as a senior.
- » Led Thompson to a 13-1 record and the state championship.
- Notched 3,568 passing yards and 42 TDs on 229-of-312 (73.4%) as a junior.
- Led Thompson to a 14-0 record and a state title.
- Named Alabama's Gatorade Player of the Year

JEFFERSON BOAZ 6-7 • 235 • JUNIOR

PILOT MOUNTAIN, N.C. • EAST SURRY

SEASON HIGHS

Passing Yards: 3, vs. Campbell	
Touchdown Passes:	
Longest Pass: 3, vs. Campbell	
Total Passes: 1, vs. Campbell	
Completed Passes: 1, vs. Campbell	
Rushing Yards:	
Rushing Touchdowns:	
Rushing Attempts:	
Longest Rush:	

CAREER HIGHS

Passing Yards: 3, Twice, Last vs. Campbell 11/04/23 **Touchdown Passes:**

Longest Pass: 3, Twice, Last vs. Campbell, 11/04/23 Total Passes: 1, Twice, Last vs. Campbell, 11/04/23 Completed Passes: 1, Twice, Last vs. Campbell, 11/04/23 **Rushing Yards: Rushing Touchdowns: Rushing Attempts:** Ŀ.

rongesenusn

CAREER STATISTICS

PASSI	NG							
YR	GP	CMP	ATT	INT	YDS	TDS	LG	%
2020	1	1	1	0	3	0	3	1.00
2023	1	1	1	0	3	0	3	1.00
TOTAL	2	2	2	0	6	0	3	1.00

2023 GAME BY GAME STATS

OPP.	CMP	ATT	INT	YDS	TDS	LG	%	
SCAR	DNP							
APP	DNP							
MINN	DNP							
PITT	DNP							
SU	DNP							
MIAMI	DNP							
UVA	DNP							
GT	DNP							
CU	1	1	0	3	0	3	100	
DUKE	DNP							
CLEM	DNP							
NCSU	DNP							
TOTALS	1	1	0	3	0	3	100	

» Completed one pass against Campbell in 2023.

QUARTERBACKS

RUNNING BACKS



BRITISH BROOKS

5-11 • 225 • GRADUATE STUDENT GASTONIA, N.C. • ASHBROOK

SEASON HIGHS

Rushing Attempts: 15, vs. South Carolina Rushing Yards: 103, vs. South Carolina Rushing Touchdowns: 1, Twice, Last at Georgia Tech Longest Rush: 29, vs. South Carolina Receptions: 6, at NC State Receptions Yards: 40, at NC State Receptions Touchdowns: Longest Reception: 12, vs. Minnesota

CAREER HIGHS

Rushing Attempts: 15, 3 Times,

Last vs. South Carolina, 9/02/23

Rushing Yards: 124, at NC State, 11/26/21

- Rushing Touchdowns: 2, vs Wofford, 11/20/21
- Longest Rush: 63, vs South Carolina, 12/30/21
- Receptions: 6, at NC State, 11/25/23

Receptions Yards: 40, at NC State, 11/25/23

Receptions Touchdowns:

Longest Reception: 12, vs. Minnesota, 09/16/23

CAREER STATISTICS

RUSHING

YR	GP	ATT	YDS	TDS	LG	AVG/P	AVG/G
2018	6	7	57	0	27	8.1	9.5
2019	11	3	10	1	12	3.3	0.9
2020	12	24	99	0	17	4.1	8.3
2021	11	31	295	4	63	9.5	26.8
2022	N/A	1					
2023	11	71	318	2	29	4.5	28.9
TOTAL	51	136	779	7	63	5.7	15.3

OPP.	ATT	YDS	TD	LG	REC	YDS	TDS	LG
SCAR	15	103	0	29	3	18	0	8
APP	DNP							
MINN	11	25	1	7	1	12	0	12
PITT	8	12	0	6	1	-6	0	0
SU	6	25	0	9	2	9	0	8
MIAMI	5	15	0	7	0	0	0	0
UVA	3	7	0	5	1	0	0	0
GT	8	56	1	14	0	0	0	0
CU	10	64	0	13	0	0	0	0
DUKE	1	4	0	4	0	0	0	0
CLEM	2	4	0	2	0	0	0	0
NCSU	2	3	0	8	6	40	0	11
TOTALS	71	318	2	29	14	73	0	12

- Recorded career highs in receiving yards with 40 and receptions with six against NC State in 2023.
- » Scored his first touchdown since week one versus Georgia Tech.
- » Tied a career-high with 15 rushing attempts against South Carolina in the 2023 season opener.
- » Missed the 2022 season after suffering a lower body injury during preseason practice.
- » Appeared in 11 games at running back and on special teams in 2021.
- 2021 Special Teams MVP and special teams captain for the second year in a row.
- » Averaged 9.5 rushing yards per attempt with 295 yards on 31 carries and scored four rushing TDs in 2021.
- » Blocked a punt against Georgia State back in 2021.
- In 2021, he rushed seven times for 89 yards and scored two rushing touchdowns against Wofford.
- Recorded a career-high 124 rushing yards on 15 carries at NC State in 2021.
- » Had a team-leading 72 rushing yards on five carries against South Carolina at the Duke's Mayo Bowl.
- Scored a 63-yard rushing TD against the Gamecocks, the longest rush of his career and the longest rushing TD in Duke's Mayo Bowl history.
- » Appeared in all 12 games at running back and on special teams in 2020.
- In 2020, Brooks was named Special Teams MVP and special teams captain.
- » Made first collegiate start at running back in the Orange Bowl against Texas A&M.
- Scored from 12 yards out against Mercer in 2019 for his first collegiate rushing TD.
- » Rushed for 2,597 yards and 31 TDs over his final two high school seasons.

RUNNING BACKS



OMARION HAMPTON

6-0 • 220 • SOPHOMORE Clayton, N.C. • Cleveland

SEASON HIGHS

 Rushing Attempts: 31, vs. Duke

 Rushing Yards: 234, vs. App State

 Rushing Touchdowns: 3, vs. App State

 Longest Rush: 68, vs. App State

 Receptions: 8, vs. Duke

 Receptions Yards: 47, vs. Duke

 Receptions Touchdowns: 1, vs. Miami

 Longest Reception: 29, at Georgia Tech

CAREER HIGHS

Rushing Attempts: 31, vs. Duke, 11/11/23 Rushing Yards: 234, vs. App State, 09/9/23 Rushing Touchdowns: 3, vs. App State, 09/9/23 Longest Rush: 68, vs. App State, 09/9/23 Receptions: 8, vs. Duke, 11/11/23 Receptions Yards: 47, vs. Duke, 11/11/23 Receptions Touchdowns: 1, Twice, Last vs. Miami, 10/14/22

10/14/23

Longest Reception: 29, at Georgia Tech 10/28/23

CAREER STATISTICS

RUSHING / RECEIVING

YR	GP	ATT	YDS	TDS	REC	YDS	TD	
2022	13	88	401	6	6	40	1	
2023	12	234	1,442	15	26	215	1	
TOTAL	25	322	1,843	21	32	255	2	

2023 GAME BY GAME STATS

OPP.	ATT	YDS	TD	LG	REC	YDS	TDS	LG	
SCAR	16	37	2	6	0	0	0	0	
APP	26	234	3	68	1	10	0	10	
MINN	13	46	1	17	2	21	0	17	
PITT	18	66	1	26	2	22	0	19	
SU	15	78	0	17	3	25	0	13	
MIAMI	24	197	1	60	2	20	1	16	
UVA	19	112	0	18	1	19	0	19	
GT	29	153	2	17	4	41	0	29	
CU	15	144	2	54	1	-1	0	-1	
DUKE	31	169	1	19	8	47	0	13	
CLEM	19	178	2	64	0	0	0	0	
NCSU	9	28	0	19	2	11	0	8	
TOTALS	234	1,442	15	68	26	215	1	29	

- Entering the bowl game, Hampton is ranked fifth in the FBS in rushing yards (1,442) and yards per game (120.17) and ninth in touchdowns (15), total attempts (234) and attempts per game (19.50).
- In the ACC, Hampton ranks first in attempts (234), yards (1,442), touchdowns (15), attempts per game (19.50) and yards per game (120.17). He ranks fourth in average per attempt with 6.16.
- Hampton needs 50 yards to pass Elijah Hood for the second most rushing yards in a single season at North Carolina. Don McCauley ranks first with 1,720.
- » Hampton's 15 rushing touchdowns rank fifth all time in a single season at UNC.
- Hampton's 234 rushes ranks in the top 10 for the most rushing attempts in a single season.
- This season, Hampton has been named the ACC Running Back of the Week four times. (Sept. 9, Oct. 16, Nov. 11 and Nov. 18)
- » Hampton was named first-team All-American by the Walter Camp Football Foundation and second team by numerous other outlets.
- Hampton was named first-team All-ACC following the 2023 regular season.
- » Hampton is the first Tar Heel to rush for 100 yards in six straight games since Don McCauley rushed for 100-yards in eight straight games in 1970.
- » Before his sixth consecutive 100yard rushing game against Clemson, Hampton was tied with Gio Bernard, Ethan Horton, Mike Voight and Don McCauley with five straight 100-yard rushing games.
- » His 197 yard effort against Miami led him to break the 1,000 career yard mark as a sophomore. He broke the 1,000 yard rushing mark after only nine games.
- Hampton broke a career high in carries (29) and receiving yards (41) against Georgia Tech.
- » Holds the UNC record for most yards in a home-opener (234 vs. App State in 2023).

- Set a new career-high in rushing attempts (26), yards (234), and touchdowns (3) against App State in 2023. Also had the longest rush of his career on a 68-yard touchdown run in the same game.
- » Became the first UNC true freshman with 100 rushing yards in first career game since Carolina legend Charlie "Choo Choo" Justice had 102 yards against Virginia Tech in 1946.

1ST DOWN BREAKDOWN

THROUGH 12 GAMES:

- 133 rushing attempts
- 826 rushing yards
- 6.2 average per attempt
- 8 TDs
- 19 first downs
- •20 rushes went for 10+ yards
- Four went for 20+ yards

RUNNING BACKS



SEASON HIGHS

 Rushing Attempts: 7, vs. Syracuse

 Rushing Yards: 26, vs. App State

 Rushing Touchdowns: 1, vs. App State

 Longest Rush: 13, vs. App State

 Receptions: 1, vs. Syracuse

 Receptions Yards: 9, vs. Syracuse

 Receptions Touchdowns:

 Longest Reception: 9, vs. Syracuse

CAREER HIGHS

Rushing Attempts: 13, at Miami, 10/08/22

Rushing Yards: 87 at App State, 09/03/22

Rushing Touchdowns: 1, 2 Times, Last vs App State, 09/09/23

Longest Rush: 71 at App State, 09/03/22

Receptions: 5, Two times, Last at Duke, 10/15/22

Receptions Yards: 50 at Miami, 10/08/22 Receptions Touchdowns: 1 at Duke, 10/15/22

Longest Reception: 22, Two times, Last at Miami 10/08/22

CAREER STATISTICS

RUSHING / RECEIVING

YR	GP	ATT	YDS	TDS	REC	YDS	TD	
2021	7	22	97	1	0	0	0	
2022	7	43	250	0	13	119	1	
2023	6	15	43	1	1	9	0	
TOTAL	20	80	390	2	14	128	1	

								-	
OPP.	ATT	YDS	TD	LG	REC	YDS	TDS	LG	
SCAR	DNP								
APP	6	26	1	13	0	0	0	0	
MINN	DNP								
PITT	DNP								
SU	7	23	0	10	1	9	0	9	
MIAMI	2	-6	0	0	0	0	0	0	
UVA	0	0	0	0	0	0	0	0	
GT	0	0	0	0	0	0	0	0	
CU	DNP								
DUKE	DNP								
CLEM	0	0	0	0	0	0	0	0	
NCSU	DNP								
TOTALS	15	43	1	13	1	9	0	9	

- Tallied a season high seven carries versus Syracuse.
- » Recorded his first TD since 2021 against App State in 2023.
- » Played in the first seven games of 2022, starting four, before he suffered an upper body injury against Pitt and missed the remainder of the season.
- » Started games at running back against Virginia Tech, Miami, Duke and Pitt.
- » Last season, had a game-high 109 allpurpose yards (87 rush, 22 receiving) against App State, including a career long rush of 71 yards.
- » Made first career start against Virginia Tech in 2022 and had seven carries for 32 yards.
- Started again at Miami and had a career-high 13 carries for a team-high 74 yards and added five catches for 50 yards.
- » Appeared in seven games at running back and on special teams in 2021.
- A three-star prospect listed as the nation's 49th-best athlete and the No. 36 player in North Carolina in the 247Sports Composite.
- » An SI All-America candidate prior to his senior season.
- » Father, Errol, was recruited by Mack Brown and played for UNC from 1998-2001.



SEASON HIGHS

Receptions: 4, vs. App State

Receptions Yards: 38, vs. Minnesota Receptions Touchdowns: Longest Reception: 38, vs. Minnesota

CAREER HIGHS

Receptions: 4, 2 Times, Last vs App State, 09/09/23 Receptions Yards: 54 vs Georgia Tech 11/19/22 Receptions Touchdowns: 1 vs Florida A&M, 08/27/22 Longest Reception: 38, vs. Minnesota, 09/16/23

CAREER STATISTICS

RECEIVING

YR	GP	REC	YDS	TD	LG	AVG/G	
2021	1	0	0	0	0	0.0	
2022	13	18	239	1	36	18.4	
2023	10	6	88	0	38	8.8	
TOTAL	24	24	327	1	38	13.6	

2023 GAME BY GAME STATS

	••••					
OPP.	REC	YDS	TD	LG	AVG/REC	
SCAR	1	37	0	37	37.0	
APP	4	13	0	6	3.3	
MINN	1	38	0	38	38.0	
PITT	DNP					
SU	0	0	0	0	0.0	
MIAMI	DNP					
UVA	0	0	0	0	0.0	
GT	0	0	0	0	0.0	
CU	0	0	0	0	0.0	
DUKE	0	0	0	0	0.0	
CLEM	DNP					
NCSU	0	0	0	0	0.0	
TOTALS	6	88	0	38	14.7	

- » Recorded a career-long 38 yard reception against Minnesota.
- » Appeared in 13 games dand started the first four games of the season along with the game against Georgia Tech last season.
- » Made first career start and had four catches for 36 yards and a touchdown in the 2022 season opener against FAMU.
- » An early enrollee who is a four-star prospect listed as the nation's 205th best player, the 36th-ranked wide receiver and the No. 13 player in North Carolina in the 247Sports Composite.

WIDE RECEIVERS

CHRIS CULLIVER

6-1 • 185 • FRESHMAN Maiden, N.C. • Maiden

SEASON HIGHS

Receptions: 1, vs. Campbell Receptions Yards: 41, vs. Campbell Receptions Touchdowns: 1, vs. Campbell Longest Reception: 41, vs. Campbell

CAREER HIGHS

Receptions: 1, vs. Campbell, 11/04/23 Receptions Yards: 41, vs. Campbell, 11/04/23 Receptions Touchdowns: 1, vs. Campbell, 11/04/23 Longest Reception: 41, vs. Campbell, 11/04/23

CAREER STATISTICS

RECEIVING

YR	GP	REC	YDS	TD	LG	AVG/G	
2023	11	1	41	1	41	4.1	
TOTAL	10	1	41	1	41	4.1	

2023 GAME BY GAME STATS

OPP.	REC	YDS	TD	LG	AVG/REC
SCAR	0	0	0	0	0.0
APP	0	0	0	0	0.0
MINN	0	0	0	0	0.0
PITT	0	0	0	0	0.0
SU	0	0	0	0	0.0
MIAMI	0	0	0	0	0.0
UVA	0	0	0	0	0.0
GT	0	0	0	0	0.0
CU	1	41	1	41	41.0
DUKE	0	0	0	0	0.0
CLEM	0	0	0	0	0.0
NCSU	DNP				
TOTALS	1	41	1	41	41.0

- » Scored his first touchdown on his first collegiate reception against Campbell.
- » A four-star prospect who is labeled the nation's No. 109 player, the 18th-best wide receiver and the No. 6 player in the state by On3.
- » A two-time all-state and three-time all-conference performer.
- Tallied 173 catches for 3,617 yards and 52 TDs over his last three prep seasons.
- » His 1,809 receiving yards rank fifth nationally according to MaxPreps.

CHRISTIAN HAMILTON 5-11 • 185 • FRESHMAN HARISBURG, N.C. • HICKORY RIDGE

SEASON HIGHS

Receptions:	
Receptions Yards:	
Receptions Touchdowns:	
Longest Reception:	

CAREER HIGHS

Receptions:	
Receptions Yards:	
Receptions Touchdowns:	
Longest Reception:	

CAREER STATISTICS

RECEIVING

YR	GP	REC	YDS	TD	LG	AVG/G	
2023	3	0	0	0	0	0.0	
TOTAL	3	0	0	0	0	0.0	

OPP.	REC	YDS	TD	LG	AVG/REC
SCAR	DNP				
APP	DNP				
MINN	DNP				
PITT	0	0	0	0	0.0
SU	DNP				
MIAMI	DNP				
UVA	0	0	0	0	0.0
GT	DNP				
CU	DNP				
DUKE	DNP				
CLEM	DNP				
NCSU	DNP				
TOTALS	0	0	0	0	0.0

- An early enrollee who is a four-star prospect ranked as the nation's No. 353 player, the 50th-rated wide receiver and the No. 13 player in North Carolina by the 247Sports Composite.
- » An All-American Bowl honoree.
- Tallied 133 receptions for 2,505 yards and 27 TDs over his four-year prep career.
- » Notched 32 receptions for 552 yards and six TDs as a senior.

WIDE RECEIVERS



SEASON HIGHS

Receptions: 6, at Pittsburgh

Receptions Yards: 117, at Pittsburgh Receptions Touchdowns: 1, Twice, Last at Clemson Longest Reception: 57, vs. App State

CAREER HIGHS

Receptions: 6, at Pittsburgh, 09/23/23 Receptions Yards: 117, at Pittsburgh, 09/23/23 Receptions Touchdowns: 1, Four Times, Last at Clemson, 11/18/23

Longest Reception: 74, at Miami, 10/8/22

CAREER STATISTICS

RECEIVING

YR	GP	REC	YDS	TD	LG	AVG/G	
2021	8	4	67	0	46	8.4	
2022	14	24	434	2	74	31.0	
2023	12	42	658	2	57	54.8	
TOTAL	34	70	1,159	4	74	34.1	

2023 GAME BY GAME STATS

OPP.	REC	YDS	TD	LG	AVG/REC
SCAR	2	24	0	18	12.0
APP	5	91	0	57	18.2
MINN	3	64	0	39	21.3
PITT	6	117	0	52	19.5
SU	2	22	0	15	11.0
MIAMI	2	54	0	48	27.0
UVA	5	45	0	18	9.0
GT	3	39	0	17	13.0
CU	3	43	1	21	14.3
DUKE	2	37	0	31	18.5
CLEM	5	60	1	33	12.0
NCSU	4	62	0	30	15.5
TOTALS	42	658	2	57	15.7

- » Enters bowl season ranked 12th in receiving in the ACC.
- Scored his first touchdown of 2023 against Campbell. Also achieved the 1,000 -yard mark for his career in the same game.
- Set a career high 117 yards on six receptions to pace the Tar Heel receiving corp against Pitt in 2023.
- » Appeared in 14 games and made 12 starts at wide receiver in 2022. Finished 2022 with 24 receptions for 434 receiving yards. Ranked second on the team in 2022 with 18.08 yards per catch.

ATLANTA, GA. • DUTCHTOWN SEASON HIGHS

NATE McCOLLUM

5-8.5 • 185 • JUNIOR

Receptions: 15, vs. Minnesota

6

Receptions Yards: 165, vs. Minnesota Receptions Touchdowns: 1, vs. Minnesota Longest Reception: 48, vs. Syracuse

CAREER HIGHS

Receptions: 15, vs. Minnesota 09/16/23

Receptions Yards: 165, vs. Minnesota 09/16/23

Receptions Touchdowns: 1, Five times, Last vs.

Minnesota, 09/16/23

Longest Reception: 56, vs. Virginia Tech, 11/5/22

CAREER STATISTICS

RECEIVING

YR	GP	REC	YDS	TD	LG	AVG/G	
2020	6	2	15	0	10	2.5	
2021	12	13	108	1	44	9.0	
2022	11	60	655	3	56	59.5	
2023	9	39	428	1	48	47.6	
TOTAL	38	114	1,206	5	56	31.7	

OPP.	REC	YDS	TD	LG	AVG/REC
SCAR	DNP				
APP	1	8	0	8	8.0
MINN	15	165	1	46	11.0
PITT	5	47	0	29	9.4
SU	7	135	0	48	19.3
MIAMI	3	19	0	15	6.3
UVA	2	11	0	12	5.5
GT	1	2	0	2	2.0
CU	DNP				
DUKE	2	9	0	13	4.5
CLEM	3	32	0	19	10.7
NCSU	DNP				
TOTALS	39	428	1	48	11.0

- » Despite missing three games, McCollum ranks 20th in the ACC in receiving.
- » Two-time ACC WR of the Week. (Week 3 and Week 6)
- » Passed the career 1,000 yard receiving mark against Syracuse.
- » Became the third Tar Heel to gain more than 300 receiving yards in consecutive games at Kenan Stadium (165 vs. Minnesota and 135 versus Syracuse).
- » Against Minnesota, McCollum recorded a carrer-high 15 receptions in his first start as a Tar Heel. tying him for fourth on Carolina's singlegame receptions list with Josh Downs.



KOBE PAYSOUR

6-0 • 190 • SOPHOMORE Kings Mountain, N.C. • Kings Mountain

SEASON HIGHS

Receptions: 8, vs. App State

Receptions Yards: 100, vs. Syracuse Receptions Touchdowns: 1, Three Times, Last vs. Syracuse

Longest Reception: 77, vs. Syracuse

CAREER HIGHS

Receptions: 8, Two times, Last vs. App State, 09/09/23

Receptions Yards: 100, vs Syracuse, 10/07/23 Receptions Touchdowns: 1, Seven times, Last vs.

Syracuse (10/07/23)

Longest Reception: 77, vs. Syracuse, 10/07/23

CAREER STATISTICS

RECEIVING

YR	GP	REC	YDS	TD	LG	AVG/G	
2021	4	0	0	0	0	0	
202 I	- I	0	0	0	0	0	
2022	12	20	324	4	49	27.0	
		23	JZ4	4	43	27.0	
2023	5	22	282	3	77	56.4	
	•		LOL				
TOTAL	18	51	606	7	77	33.7	
IUIAL	10		000			00.7	

2023 GAME BY GAME STATS

OPP.	REC	YDS	TD	LG	AVG/REC
SCAR	7	66	1	34	9.4
APP	8	73	0	29	9.1
MINN	1	4	0	4	4.0
PITT	3	39	1	22	13.0
SU	3	100	1	77	33.3
MIAMI	DNP				
UVA	DNP				
GT	DNP				
CU	DNP				
DUKE	DNP				
CLEM	DNP				
NCSU	DNP				
TOTALS	5 22	282	3	77	12.8

- After a fast start to the 2023 season, Paysour was sidelined indefinitely because of a lower body injury.
- Paysour set a career high with 100 receiving yards and the longest reception of his career (77) versus the Orange.
- » Appeared in 12 games and made four starts at wide receiver in 2022.
- » Tied for fourth on the team in receptions (29) and was sixth in yards receiving (324) in 2022.

WIDE RECEIVERS

TEZ WALKER

6-2.5 • 200 • JUNIOR Charlotte, n.C. • West Charlotte

SEASON HIGHS

Receptions: 11, vs. Virginia

Receptions Yards: 162, vs. Duke Receptions Touchdowns: 3, vs. Miami Longest Reception: 56, vs. Miami

CAREER HIGHS

Receptions: 11, Twice, Last vs. Virginia, 10/21/23 Receptions Yards: 162, vs. Duke 11/11/23 Receptions Touchdowns: 3, vs. Miami, 10/14/23 Longest Reception: 73, at Wyoming, 12/21/21

CAREER STATISTICS

RECEIVING

YR	GP	REC	; YDS	TD	LG	AVG/G	
2021	8	5	124	1	73	15.5	
2022	12	58	921	11	56	76.8	
2023	8	41	699	7	56	87.4	
TOTAL	28	104	1,744	19	73	62.3	

OPP.	REC	YDS	TD	LG	AVG/REC
SCAR	DNP				
APP	DNP				
MINN	DNP				
PITT	DNP				
SU	6	43	0	9	7.2
MIAMI	6	132	3	56	22.0
UVA	11	146	1	29	13.3
GT	3	76	0	36	25.3
CU	2	41	2	31	20.5
DUKE	7	162	0	48	23.1
CLEM	4	70	0	43	17.5
NCSU	2	29	1	21	14.5
TOTALS	41	699	7	56	17.0

- » Walker was named third-team All-ACC following the regular season.
- » Walker's 162 receiving yards against Duke are a career high.
- » Caught 11 passes for 146 yards and a TD vs. UVA.
- » Recorded a career-high three touchdown catches against Miami. It was Walker's fourth career multiple reception TD game.
- » Became the 16th Tar Heel to ever have three or more touchdown receptions in a game.
- Made his Tar Heel debut against Syracuse after his transfer waiver was granted by the NCAA. Recorded 6 catches for 43 yards.



JOHN COPENHAVER

6-3 • 240 • JUNIOR Roswell, GA. • Roswell

SEASON HIGHS

Receptions: 5, at NC State

Receptions Yards: 64, at NC State Receptions Touchdowns: 1, Four Times, Last at NCSU Longest Reception: 40, at Pittsburgh

CAREER HIGHS

Receptions: 5, at NC State, 11/25/23 Receptions Yards: 64, Twice, Last at NCSU, 11/25/23 Receptions Touchdowns: 1, Five times, Last at NCSU, 11/25/23

Longest Reception: 47, at Georgia St, 09/10/22

CAREER STATISTICS

RECEIVING

YR	GP	REC	C YDS	TD	LG	AVG/G	
2020	3	0	0	0	0	0.0	
2021	11	2	9	1	7	0.8	
2022	13	15	222	0	47	17.1	
2023	12	18	279	4	40	23.4	
TOTAL	39	35	510	5	47	13.1	

2023 GAME BY GAME STATS

OPP.	REC	YDS	TD	LG	AVG/REC
SCAR	3	52	1	18	17.3
APP	0	0	0	0	0.0
MINN	0	0	0	0	0.0
PITT	2	53	0	40	26.5
SU	1	1	1	1	1.0
MIAMI	2	35	0	30	17.5
UVA	0	0	0	0	0.0
GT	1	22	0	22	22.0
CU	1	25	1	25	25.0
DUKE	1	9	0	9	9.0
CLEM	2	18	0	13	9.0
NCSU	5	64	1	20	12.8
TOTALS	18	279	4	40	15.5

- » Scored his third touchdown of the 2023 season against Campbell.
- » Had a season-long catch for 40 yards in North Carolina's win against Pittsburgh in 2023.
- » Recorded his first touchdown reception since 2021 in the seasonopener against South Carolina.
- » Appeared in 13 games last season, starting one, at tight end and on special teams.
- » Finished the 2022 season with 198 yards receiving and 12 catches.

TIGHT ENDS

DEEMS MAY

6-1 • 230 • REDSHIRT FRESHMAN Charlotte, N.C. • Myers Park

SEASON HIGHS

82

Receptions: 1, vs. Campbell Receptions Yards: 12, vs. Campbell Receptions Touchdowns: Longest Reception: 12, vs. Campbell

CAREER HIGHS

Receptions: 1, vs. Campbell
Receptions Yards: 12, vs. Campbell
Receptions Touchdowns:
Longest Reception: 12, vs. Campbell

CAREER STATISTICS

RECEIVING

YR	GP	RE	C YDS	TD	LG	AVG/G	
2023	3	1	12	0	12	4.0	
TOTAL	3	1	12	0	12	4.0	

2023 GAME BY GAME STATS

OPP.	REC	YDS	TD	LG	AVG/REC
SU	0	0	0	0	0/0
MIAMI	0	0	0	0	0/0
CU	1	12	0	12	12.0
TOTALS	1	12	0	12	12.0

- » Redshirted in 2022.
- In high school, tallied 90 tackles, 19 sacks and eight PBU over his final two prep seasons.
- » Mother, Susan, was a gymnast at UNC from 1988-92.
- Father, Deems, played football at UNC from 1987-91 and went on to an NFL career with the Chargers and Seahawks.

BRYSON NESBIT

6-5 • 235 • JUNIOR Charlotte, n.C. • South Mecklenburg

SEASON HIGHS

Receptions: 7, vs. Duke Receptions Yards: 93, vs. Virginia Receptions Touchdowns: 1, Five Times, last vs. Duke Longest Reception: 62, vs. Virginia

CAREER HIGHS

Receptions: 7, vs. Duke, 11/11/23 Receptions Yards: 98, vs Virginia Tech 10/01/22 Receptions Touchdowns: 1, Ten Times, Last vs. Duke, 11/11/23 Longest Reception: 62, vs, Virginia, 10/21/23

CAREER STATISTICS RECEIVING

YR	GP	REC	YDS	TD	LG	AVG/G	
2021	11	7	154	1	47	14.0	
2022	14	35	507	4	36	36.2	
2023	12	41	585	5	62	48.8	
TOTAL	37	83	1,246	10	62	33.7	

OPP.	REC	YDS	TD	LG	AVG/REC
SCAR	3	22	0	13	7.3
APP	1	9	0	9	9.0
MINN	4	46	1	19	11.5
PITT	2	11	0	15	5.5
SU	5	79	1	28	15.8
MIAMI	2	13	0	7	6.5
UVA	3	93	1	62	31.0
GT	3	89	1	46	29.7
CU	6	78	0	28	13.0
DUKE	7	68	1	15	9.7
CLEM	2	29	0	24	14.5
NCSU	3	48	0	23	16.0
TOTALS	41	585	5	62	14.3

- » Nesbit was named 1st Team All-ACC following the 2023 regular season.
- » Posted a career-high 7 receptions vs. Duke.
- » Caught three passes for 89 yards and a TD at Georgia Tech.
- » Recorded a career-long touchdown reception and had a season-high 93 yards against UVA.
- » Recorded his first touchdown of the 2023 season against Minnesota. Had 4 receptions for 46 yards.
- » Named Honorable Mention All-ACC in 2022.

OFFENSIVE LINE



6-4 • 315 • SENIOR RALIEGH, N.C. • ROLESVILLE

- 2023 Senior Season: Has played in multiple games on the offensive line and special teams.
- 2022 Junior Season: Appeared in 14 games on the offensive line and special teams • Played 215 snaps at right guard and didn't allow a sack • Blocked for an offense that averaged 309.3 yards passing per game (11th NCAA/2nd ACC), 462.8 total yards per game (19th NCAA/2nd ACC) and 34.4 points per game (26th NCAA/3rd ACC).



CHANCE CARROLL

6-2 • 295 • JUNIOR MOORESVILLE, N.C. • HOUGH

- » 2023 Junior Season: Has appeared in three games as the backup center. Syracuse, Virginia and Campbell.
- 2022 Sophomore Season: A valuable squad member who added depth on the offensive line.
- 2021 Redshirt Freshman Season: A valuable squad member who added depth on the offensive line • Appeared in the Georgia State game and played three snaps.

WILLIAM BARNES

6-4 • 320 • SENIOR APOPKA, FLA. • APOPKA

- 2023 -- Senior Season: Started in seven games.
- 2022 Senior Season: Started in 13 games in which he appeared on the offensive line and special teams • Missed the Duke game due to injury • Played 839 snaps at right tackle and 79 at right guard.
- 2021 Junior Season: Appeared in 12 games on the offensive line and special teams and made first collegiate start against Virginia • Blocked for an offense that averaged 35.2 points per game (19th NCAA/3rd ACC), 468.2 total yards per game (10th NCAA/4th ACC), including 255.7 passing yards per game (42nd NCAA/6th ACC) and 212.5 rushing vards per game (18th NCAA/2nd ACC) • Played 231 snaps, including a season-high 51 snaps at Pitt • Graded out at 78 percent against Virginia.

COREY GAYNOR

65 6-3 • 305 • GRADUATE STUDENT PARKLAND, FLA. • STONEMAN DOUGLAS • MIAMI

- 2023 -- Graduate Season: Has started in each possible game for North Carolina since the beginning of the 2022 season.
- » Gaynor was named 3rd Team All-ACC following the 2023 regular season.
- 2022 Graduate Season: Started all 14 games at center • Honorable Mention All-ACC • Voted team captain • Played 1,050 snaps and allowed just two sacks • Blocked for an offense that averaged 309.3 yards passing per game (11th NCAA/2nd ACC), 462.8 total yards per game (19th NCAA/2nd ACC) and 34.4 points per game (26th NCAA/3rd ACC).

D.J. GETH

68

6-3 • 305 • FRESHMAN SPARTANBURG. S.C. • DORMAN

- Dorman High School: An early enrollee who is a three-star prospect ranked as the nation's 53rd-best guard and the No. 11 player in the state by ESPN • A Shrine Bowl starter • Earned 5A all-state and Region II-AAAAA all-region honors •
- Personal: Father, Ed, played basketball at UNC • His mom and aunt also attended UNC • Was a member of the Beta Club • Birthday is May 26.

TREVYON GREEN 78 6-7.5 • 340 • REDSHIRT FRESHMAN PRINCE GEORGE, VA. • LIFE CHRISTIAN ΔĊΔDFMY

» 2022 – True Freshman Season: Appeared in the Virginia Tech game for six snaps at right tackle • Redshirted.

51

R.J. GRIGSBY 6-3 • 315 • FRESHMAN KENNESAW, GA. • NORTH COBB

North Cobb High School: An early enrollee who is a three-star prospect ranked as the nation's No. 69 interior offensive lineman and the No. 89 player in Georgia by the 247Sports Composite • Helped North Cobb to a 9-3 record and its third straight regional championship as a senior • Led North Cobb to a 10-2 record and its first-ever back-to-back regional championship as a junior • Earned all-region honors • Coached by Shane Queen.

OFFENSIVE LINE



WILLIE LAMPKIN

5-11 • 290 • JUNIOR Lakeland, Fla. •Lakeland

- » Lampkin was named 3rd Team All-ACC following the 2023 regular season.
- » Has started nine games in the 2023 season.
- » A three-year starter on the offensive line for Coastal Carolina with two years of eligibility remaining.
- » Started 38 consecutive games during his three seasons with the Chanticleers.
- » Started all 13 games at center as a junior in 2022.
- » Named the Sun Belt Offensive Lineman of the Year in 2022 and claimed first-team All-Sun Belt honors.
- » Garned multiple Freshman All-America honors and claimed secondteam All-Sun Belt recognition.
- » Won the 2A state championship at 285 pounds in wrestling after posting a perfect 47-0 record as a senior.



MALIK McGOWAN

6-3.5 • 320 • JUNIOR Charlotte, n.c. • Charlotte Catholic

» 2022 – Sophomore Season: Appeared in 13 games as a reserve on the offensive line and on special teams.



ED MONTILUS

6-3 • 315 • GRADUATE STUDENT APOPKA, FLA. • APOPKA

- » 2023 Graduate Season: Started 10 games this season at left guard. Was out due to injury against App State.
- » 2022 Senior Season: Started all 14 games at left guard on the offensive line • Played 1,054 snaps • Blocked for an offense that averaged 309.3 yards passing per game (11th NCAA/2nd ACC), 462.8 total yards per game (19th NCAA/2nd ACC) and 34.4 points per game (26th NCAA/3rd ACC).
- 2021 Junior Season: Appeared in all 13 games and started the Virginia game on the offensive line • Blocked for an offense that averaged 35.2 points per game (19th NCAA/3rd ACC), 468.2 total yards per game (10th NCAA/4th ACC), including 255.7 passing yards per game (42nd NCAA/6th ACC) and 212.5 rushing yards per game (18th NCAA/2nd ACC) • Played 388 snaps, including a season-high 59 at NC State • Graded out at 86 percent against Virginia and 83 percent against Duke.



ZACH RICE

6-4.5 • 315 •REDSHIRT FRESHMAN Lynchburg, VA. • Liberty Christian Academy

» 2022 – True Freshman Season: Appeared in two games for a total of 16 snaps at right guard • Made his UNC debut against FAMU before playing against Virginia Tech.



- » 2023 Sophomore Season: Started seven games.
- » 2021 True Freshman Season: A valuable squad member that added depth on the offensive line.

SPENCER ROLLAND 6-6 • 315 • GRADUATE STUDENT BURNSVILLE, MINN. • APPLE VALLEY • HARVARD

- » 2023 -- Graduate Season: Started the first 11 games of the 2023 season.
- » Rolland was named 1st Team All-ACC following the 2023 regular season.
- 2022 Graduate Season: Started in 13 games which he played at right tackle • Did not play against Georgia State • Was on the field for 975 snaps • Blocked for an offense that averaged 309.3 yards passing per game (11th NCAA/2nd ACC), 462.8 total yards per game (19th NCAA/2nd ACC) and 34.4 points per game (26th NCAA/3rd ACC).
- 2021 Senior Season (At Harvard): Earned first team All-Ivy League honors • Phil Steele All-Ivy League first team • NFF Hampshire Honor Society • Played in all 10 games guiding the second-highest scoring offense in the Ivy League • Academic All-Ivy League honors • Semifinalist for 2021 William V. Campbell Trophy • Finalist for Doris Robinson Award • Phil Steele Preseason All-Ivy League first team • CoSIDA Academic

All-District • CoSIDA Academic All-American.



- » 2022 Redshirt Freshman Season: A valuable squad member that added depth on the offensive line.
- » 2021 True Freshman Season: A valuable squad member that added depth on the offensive line.
- » Dad, Mark, was a professional tennis player.

DEFENSIVE LINE



SEASON HIGHS

Tackles: 4, at NC State

Sacks: 1.5, vs. South Carolina

Tackles For Loss 1.5, vs. South Carolina
Interceptions:

CAREER HIGHS

Tackles: 3, vs. Campbell, 11/4/23

Sacks: 1.5, vs. South Carolina, 9/2/23

Tackles For Loss: 1.5, vs. South Carolina, 9/2/23 Interceptions:

CAREER STATISTICS

DEFENSE

YR	GP	S	A	TOT	TFL	SK	INT	PBU	FF	FR
2023	12	11	8	19	4.5	3.5	50	0	1	0
TOTAL	12	11	8	19	4.5	3.5	50	0	1	0

2023 GAME BY GAME STATS

OPP	S	A	TOT	TFL	SK	INT	PBU	FF	FR
SCAR	1	1	2	1.5	1.5	0	0	0	0
APP	2	0	2	0	0	0	0	0	0
MINN	0	0	0	0	0	0	0	0	0
PITT	0	0	0	0	0	0	0	0	0
SU	0	0	0	0	0	0	0	0	0
MIAMI	1	1	2	0.5	0.5	0	0	0	0
UVA	2	1	3	1	1	0	0	1	0
GT	1	1	2	0	0	0	0	0	0
CU	1	2	3	0.5	0.5	0	0	0	0
DUKE	0	0	0	0	0	0	0	0	0
CLEM	1	0	1	0	0	0	0	0	0
NCSU	2	2	4	1	0	0	0	0	0
TOTAL	11	8	19	4.5	3.5	0	0	1	0

- » Set a new career high with four tackles against NC State.
- » Recorded one sack, one TFL, and a forced fumble against Virginia
- » Posted a half sack vs. Miami.
- Set career-highs in both sacks (1.5) and tackles for loss (1.5) in the season-opener against South Carolina.
- » Redshirted during the 2022 season.

3 JACUL 6-4 • 28

JACOLBE COWAN

6-4 • 280 • JUNIOR Charlotte, n.C. • Providence Day • Ohio State

SEASON HIGHS

Tackles: 1, vs. Minnesota

Sacks: Tackles For Loss 1, vs. Minnesota Interceptions:

CAREER HIGHS

Tackles: 2, vs. Virginia Tech 10/01/22 Sacks: 1, vs. Virginia Tech 10/01/22 Tackles For Loss: 1, Two times, last vs. Minn. 9/16/23 Interceptions:

CAREER STATISTICS

DEFENSE

YR	GP	S	A	TOT	TFL	SK	INT	PBU	FF	FR
2022	12	4	2	6	1	1	0	0	0	0
2023	5	2	1	3	1	1	0	0	0	0
TOTAL	17	6	3	9	2	2	0	0	0	0

OPP	S	A	TOT	TFL	SK	INT	PBU	FF	FR
SCAR	DN	IP							
APP	0	0	0	0	0	0	0	0	0
MINN	1	0	1	1	1	0	0	0	0
PITT	0	1	1	0	0	0	0	0	0
SU	1	0	1	0	0	0	0	0	0
MIAMI	0	0	0	0	0	0	0	0	0
UVA	DN	IP							
GT	DI	IP							
CU	DN	P							
DUKE	DN	P							
CLEM	DN	P							
NCSU	DN	P							
TOTAL	2	1	3	1	1	0	0	0	0

- » Posted his first sack of the season against Minnesota.
- » Appeared in 12 games on the defensive linein 2022.
- » Transferred from Ohio State after the 2021 season.
- » Appeared in five games in 2021 and tallied three tackles as a redshirt freshman
- » OSU Scholar-Athlete and Academic All-Big Ten honoree.
- » Redshirted his true freshman season in 2020.



DESMOND EVANS

6-6 • 275 • SENIOR SANFORD, N.C. • LEE COUNTY

SEASON HIGHS

Tackles: 6, vs. App State

Sacks: 1, vs. South Carolina Tackles For Loss: 1, vs. South Carolina Interceptions:

CAREER HIGHS

Tackles: 6, Two times, Last vs. App State 9/9/23 Sacks: 1, Two times, Last vs. South Carolina, 9/2/23 Tackles For Loss: 1, Six times Interceptions:

CAREER STATISTICS

DEFENSE

YR	GP	S	A	TOT	TFL	SK	INT	PBU	FF	FR
2020	10	2	8	10	2	1	0	0	0	1
2021	12	6	12	18	2.5	0	0	0	0	1
2022	8	12	13	25	1	0	0	0	0	0
2023	12	17	15	32	4	2	0	4	0	0
TOTAL	42	37	48	85	9.5	3	0	4	0	2

2023 GAME BY GAME STATS

							•		
OPP	S	A	TOT	TFL	SK	INT	PBU	FF	FR
SCAR	2	0	2	1	1	0	0	0	0
APP	3	3	6	0.5	0	0	1	0	0
MINN	1	0	1	0	0	0	1	0	0
PITT	0	3	3	0	0	0	0	0	0
SU	0	1	1	0	0	0	0	0	0
MIAMI	2	0	2	0	0	0	0	0	0
UVA	0	2	2	0	0	0	1	0	0
GT	3	1	4	1	0	0	0	0	0
CU	3	0	3	1	1	0	1	0	0
DUKE	2	3	5	0.5	0	0	0	0	0
CLEM	1	2	3	0	0	0	0	0	0
NCSU	0	0	0	0	0	0	0	0	0
TOTAL	17	15	32	4	2	0	4	0	0

- » Tied his career high of six tackles against App State.
- » Recorded his first sack since 2020 in the season-opener against South Carolina.
- » Appeared in eight games, starting seven, along the defensive line in 2022. Posted 25 tackles, a TFL and three pressures.
- » Appeared in 12 games and started the opening game at Virginia Tech. outside linebacker in 2021.

DEFENSIVE LINE

TOMARI FOX

6-3 • 300 • GRADUATE STUDENT Lawrenceville, GA. • Collins Hill

SEASON HIGHS

Tackles: 3, vs. South Carolina Sacks: 1, vs. South Carolina Tackles For Loss: 1.5, vs. South Carolina Interceptions:

CAREER HIGHS

Tackles: 10, at Virginia 10/31/20 Sacks: 2, vs. Syracuse 09/12/20 Tackles For Loss: 2, vs. Syracuse 09/12/20 Interceptions:

CAREER STATISTICS

DEFENSE

YR	GP	S	A	TOT	TFL	SK	INT	PBU	FF	FR
2019	12	5	10	15	0.5	0	0	0	1	0
2020	12	23	23	46	6	4	0	0	0	0
2021	12	10	15	25	2.5	1.5	i 0	0	0	0
2022	DNF)								
2023	12	6	7	13	1.5	1	0	0	0	0
TOTAL	48	44	55	99	10.5	6.5	i 0	0	1	0

2023 GAME BY GAME STATS

OPP	S	A	TOT	TFL	SK	INT	PBU	FF	FR
SCAR	1	2	3	1.5	1	0	0	0	0
APP	0	0	0	0	0	0	0	0	0
MINN	0	1	1	0	0	0	0	0	0
PITT	0	0	0	0	0	0	0	0	0
SU	1	1	2	0	0	0	0	0	0
MIAMI	1	0	1	0	0	0	0	0	0
UVA	1	1	2	0	0	0	0	0	0
GT	1	0	1	0	0	0	0	0	0
CU	0	0	0	0	0	0	0	0	0
DUKE	1	0	1	0	0	0	0	0	0
CLEM	0	0	0	0	0	0	0	0	0
NCSU	0	2	2	0	0	0	0	0	0
TOTAL	6	7	13	1.5	1	0	0	0	0

- » Did not appear in any games in 2022.
- » Appeared in 12 games and made two starts on the defensive line in 2021.
- Finished the season with 25 tackles,
 2.5 tackles for loss, 1.5 sacks and led the team with six hurries
- Started all 12 games on the defensive line in 2020. Registered a career-high 10 tackles and had a sack at Virginia.
- » Played in 12 games as a true freshman, starting against App State and Clemson as a freshman in 2019.
- » Younger brother of former Carolina defensive lineman Tomon Fox.

KEVIN HESTER JR. 6-3.5 • 315 • SENIOR

KENNESAW, GA. • NORTH COBB

SEASON HIGHS

Tackles: 8, vs. UVA Sacks:

Tackles For Loss Interceptions:

CAREER HIGHS

Tackles: 8, vs. UVA 10/21/23

Sacks: 1, vs. Duke 10/02/21

Tackles For Loss: 1, Four times

Interceptions:

CAREER STATISTICS Defense

YR	GP	S	A	TOT	TFL	SK	INT	PBU	FF	FR
2019	1	1	0	1	1	0	0	0	0	0
2020	10	6	4	10	1	0	0	0	0	1
2021	13	6	14	20	2.5	1.5	0	1	1	0
2022	14	17	32	49	1	0	0	0	1	0
2023	11	12	18	30	0	0	0	0	0	1
TOTAL	49	42	68	110	5.5	1.5	0	1	2	2

							-		
OPP	S	Α	TOT	TFL	SK	INT	PBU	FF	FR
SCAR	1	2	3	0	0	0	0	0	0
APP	0	0	0	0	0	0	0	0	0
MINN	0	0	0	0	0	0	0	0	0
PITT	2	0	2	0	0	0	0	0	0
SU	DN	ו							
MIAMI	0	4	4	0	0	0	0	0	0
UVA	5	3	8	0	0	0	0	0	0
GT	1	1	2	0	0	0	0	0	0
CU	1	2	3	0	0	0	0	0	0
DUKE	1	0	1	0	0	0	0	0	0
CLEM	1	3	4	0	0	0	0	0	0
NCSU	0	3	3	0	0	0	0	0	0
TOTAL	12	18	30	0	0	0	0	0	0

- » Crossed the century mark in career tackles against Campbell.
- » Recorded a career high eight tackles against UVA.
- Appeared in all 14 games, starting nine, on the defensive line and special teams in 2022.
- Registered a career-high six tackles at Georgia State.
- » Matched his career-high with six tackles at Wake Forest and against Georgia Tech.
- » Appeared in 13 games as a reserve defensive lineman in 2021.



MYLES MURPHY

6-4.5 • 310 • SENIOR GREENSBORO, N.C. • JAMES B. DUDLEY

SEASON HIGHS

Tackles: 5, vs. Syracuse	
Sacks: 1, vs. Duke	
Tackles For Loss 2, Duke	
Interceptions:	

CAREER HIGHS

Tackles: 6 vs. South Carolina 12/30/21 Sacks: 1, Seven times Tackles For Loss: 2.5, vs. Duke 10/02/21 Interceptions:

CAREER STATISTICS

DEFENSE

YR	GP	S	A	TOT	TFL	SK	INT	PBU	FF	FR
2020	12	6	2	8	2	1	0	0	0	0
2021	13	19	19	38	9	4	0	3	0	0
2022	14	10	19	29	1.5	1	0	1	0	1
2023	12	14	9	23	2.5	0	0	0	0	0
TOTAL	51	49	49	98	17	7	0	4	0	1

2023 GAME BY GAME STATS

OPP	S	A	TOT	TFL	SK	INT	PBU	FF	FR
SCAR	1	0	1	0	0	0	0	0	0
APP	2	0	2	0	0	0	0	0	0
MINN	0	1	1	0	0	0	0	0	0
PITT	1	1	2	0	0	0	0	0	0
SU	3	2	5	1	0	0	0	0	0
MIAMI	1	2	3	1	0	0	0	0	1
UVA	0	2	2	0.5	0	0	0	0	0
GT	0	0	0	0	0	0	0	0	0
CU	0	0	0	0	0	0	0	0	0
DUKE	3	0	3	2.0	1	0	0	0	0
CLEM	1	1	2	0	0	0	0	0	0
NCSU	2	0	2	0	0	0	0	0	0
TOTAL	14	9	23	4.5	1	0	0	0	1

- » Named Honorable Mention All-ACC.
- Played his best game of the season vs. Duke, posting a sack and two TFL.
- » Appeared in all 14 games, starting 12, on the defensive line in 2022.
- Posted 29 tackles, a sack, 1.5 TFL, a PBU, three pressures and blocked field goal.
- Started all 13 games on the defensive line in 2021.
- Second team All-ACC in 2021.

DEFENSIVE LINE

JAHVAREE RITZIE

6-4 • 295 • JUNIOR **KERNERSVILLE. N.C. • GLENN**

SEASON HIGHS

Tackles: 4. vs. Minneosta Sacks: 0.5, vs. Campbell Tackles For Loss 0.5, vs. Campbell Interceptions:

CAREER HIGHS

Tackles: 8, vs. Georgia Tech 11/19/22 Sacks: 1, vs. Wake Forest 11/06/21 Tackles For Loss: 1. vs. Wake Forest 11/06/21 Interceptions:

CAREER STATISTICS

DEFENSE

YR	GP	S	A	TOT	TFL	SK	INT	PBU	FF	FR
2021	13	9	16	25	1.5	1	0	0	0	0
2022	14	17	31	48	2	1	0	0	0	0
2023	11	12	11	23	0.5	0.5	i 0	1	1	0
TOTAL	39	38	58	96	4	2.5	i 0	1	1	0

2023 GAME BY GAME STATS

OPP	S	Α	TOT	TFL	SK	INT	PBU	FF	FR
SCAR	0	0	0	0	0	0	0	0	0
APP	0	2	2	0	0	0	0	0	0
MINN	2	2	4	0	0	0	0	0	0
PITT	0	1	1	0	0	0	0	0	0
SU	0	0	0	0	0	0	0	0	0
MIAMI	3	0	3	0	0	0	0	1	0
UVA	1	1	2	0	0	0	0	0	0
GT	1	0	1	0	0	0	0	0	0
CU	1	1	2	0	0	0	1	0	0
DUKE	2	2	4	0.5	0.5	0	0	0	0
CLEM	2	1	3	0	0	0	0	0	0
NCSU	0	1	1	0	0	0	0	0	0
TOTAL	12	11	23	0.5	0.5	0	1	1	0

- Appeared in all 14 games, starting seven, on the defensive line last season.
- » Posted 48 tackles, a sack, two TFL and three pressures in 2022.
- Appeared in all 13 games and started the Duke's Mayo Bowl on the defensive line in 2021.
- Made collegiate debut in the 2021 season opener at Virginia Tech and had two tackles.
- A two-time team MVP in track and field, who competed in short sprints, relays and throws



TRAVIS SHAW

6-5 • 335 • SOPHOMORE **GREENSBORO. N.C. • GRIMSLEY**

SEASON HIGHS

Tackles: 3. two times

Sacks-

Tackles For Loss 1, vs. Campbell

Interceptions:

CAREER HIGHS

Tackles: 4, vs. Oregon 12/28/22

Sacks: 1, vs. Campbell 11/4/23

Tackles For Loss:

Interceptions:

CAREER STATISTICS

DEFENSE

YR	GP	S	A	TOT	TFL	SK	INT	PBU	FF	FR
2022	13	11	7	18	0.5	0	0	2	0	0
2023	10	4	7	11	0	0	0	1	0	0
TOTAL	23	15	14	29	1.5	0	0	3	0	0

OPP	S	A	TOT	TFL	SK	INT	PBU	FF	FR
SCAR	DN	IP							
APP	0	1	1	0	0	0	0	0	0
MINN	1	2	3	0	0	0	0	0	0
PITT	0	0	0	0	0	0	0	0	0
SU	1	2	3	0	0	0	0	0	0
MIAMI	DI	IP							
UVA	0	0	0	0	0	0	0	0	0
GT	0	1	1	0	0	0	0	0	0
CU	1	0	1	1	0	0	0	0	0
DUKE	0	0	0	0	0	0	0	0	0
CLEM	1	1	2	0	0	0	0	0	0
NCSU	0	0	0	0	0	0	0	0	0
TOTAL	4	7	11	1	0	0	0	0	0

- » Recorded his first TFL of the season against Campbell.
- Appeared in 13 games on the defensive line last season. Posted 18 tackles, a half TFL and two PBU.
- » Made his collegiate debut in the 2022 season-opener against FAMU.
- Recorded a career-high four tackles in the Holiday Bowl against Oregon.
- An early enrollee who is a fivestar prospect listed as the nation's fifth-best player, the No. 2 defensive lineman and the No. 1 player in North Carolina in the 247Sports Composite.
- An Under Armour All-American coming out of high school.

JACKS



AMARI GAINER 6-3 • 235 • GRADUATE STUDENT

TALLAHASSEE, FLA. • CHILES

SEASON HIGHS

Tackles: 4, Two Times Sacks: 2, vs. South Carolina Tackles For Loss: 2, vs. South Carolina

Interceptions:

CAREER HIGHS

Tackles: 12, vs. NC State, 11/14/2020 Sacks: 2, Two times, Last vs. SCAR, 9/2/23 Tackles For Loss: 2, vs. SCAR, 9/2/23

Interceptions:

CAREER STATISTICS

DEFENSE

VD	00	0	٨	тот	TEL	CI/	INT	וותם	FF	ED.
YR	U۲	S	A	TOT	TFL	SK	INT	PBU	rr.	FR
2018	4	0	0	0	0	0	0	0	0	0
2019	13	31	38	69	7	3.5	0	0	2	1
2020	9	36	29	65	5	0.5	0	0	1	1
2021	12	24	35	59	5.5	1	0	2	1	1
2022	7	7	10	17	1.5	1	0	0	0	0
2023	12	14	10) 24	6	2.5	0	2	0	0
TOTAL	56	112	120) 234	25	8.5	0	4	5	3

2023 GAME BY GAME STATS

OPP	S	A	TOT	TFL	SK	INT	PBU	FF	FR
SCAR	2	0	2	2	2	0	0	0	0
APP	0	0	0	0	0	0	0	0	0
MINN	1	1	2	0	0	0	0	0	0
PITT	0	3	3	0	0	0	0	0	0
SU	0	0	0	0	0	0	0	0	0
MIAMI	4	0	4	1	0	0	0	0	0
UVA	2	1	3	0	0	0	1	0	0
GT	1	0	1	0	0	0	0	0	0
CU	0	2	2	0	0	0	1	0	0
DUKE	1	0	1	1	0	0	0	0	0
CLEM	3	1	4	1	0	0	0	0	0
NCSU	0	2	2	1	0.5	0	0	0	0
TOTAL	14	10	24	6	2.5	0	2	0	0

- » Record a TFL in each of the last three games.
- Recorded a career-high two tackles for loss and tied a career-high with two sacks in the season-opener against South Carolina. Collected his 100th career solo tackle against South Carolina.
- » Posted 210 tackles, six sacks, 19 TFL, five forced fumbles and two PBU at Florida State. Left Florida St. as the program's active leading tackler.

JAYBRON HARVEY

6-2.5 • 240 • FRESHMAN Mebane, N.C. • Southern Durham

SEASON HIGHS

CAREER HIGHS

Tackles: 1, vs. Campbell, 11/4/2023

```
Sacks:
```

```
Tackles For Loss:
Interceptions:
```

CAREER STATISTICS

DEFENSE

YR	GP	S	A	TOT	TFL	SK	INT	PBU	FF	FR
2023	1	0	1	1	0	0	0	0	0	0
TOTAL	1	0	1	1	0	0	0	0	0	0

2023 GAME BY GAME STATS

OPP	S	A	TOT	TFL	SK	INT	PBU	FF	FR
SCAR	DNI	P							
APP	DNI	P							
MINN	DN	כ							
PITT	DN	כ							
SU	DNF)							
MIAMI	DNF	ו							
UVA	DNF)							
GT	DNP								
CU	0	1	1	0	0	0	0	0	0
DUKE	DNP)							
CLEM	DNP)							
NCSU	DNP)							
TOTAL	0	1	1	0	0	0	0	0	0

- Recorded first collegiate tackle against Campbell.
- An early enrollee who is four-star prospect ranked as the nation's No. 186 player in the ESPN 300, the No. 16 outside linebacker and the No. 5 player in the state by ESPN.
- » An all-state and three-time allconference performer in high school.
- Recorded 209 tackles, 38.5 sacks, 50 TFL and 75 hurries over his final two prep seasons.
- » Posted 80 tackles, 10 sacks, 15 TFL and 42 hurries as a senior.
- » Also a standout basketball player.

KAIMON RUCKER 6-1.5 • 265 • SENIOR

HARTWELL, GA. • HART COUNTY

SEASON HIGHS

Tackles: 8 vs. South Carolina

Sacks: 2, Two Times Tackles For Loss: 5.5, vs. South Carolina Interceptions:

CAREER HIGHS

Tackles: 8 vs. South Carolina, 9/2/23Sacks: 2, Three Times, Last vs Pittsburgh, 9/23/23Tackles For Loss: 5.5, vs. South Carolina, 9/2/23Interceptions:

CAREER STATISTICS

DEFENSE

YR	GP	S	A	TOT	TFL	SK	INT	PBU	FF	FR
2020	10	12	9	21	3	0	0	0	0	0
2021	13	18	13	31	5.5	4	0	0	1	0
2022	14	20	17	37	7	3.5	0	1	2	0
2023	12	30	26	56	14	8.5	0	1	1	1
TOTAL	49	80	65	145	29.5	1	6 O	2	4	1

							•		
OPP	S	A	TOT	TFL	SK	INT	PBU	FF	FR
SCAR	6	2	8	5.5	2	0	0	0	0
APP	2	1	3	0	0	0	0	0	0
MINN	0	2	2	0	0	0	0	0	0
PITT	5	2	7	2	2	0	0	0	0
SU	1	2	3	0	0	0	0	0	0
MIAMI	4	2	6	2.5	2.5	0	0	0	0
UVA	3	3	6	1	1	0	0	0	0
GT	3	2	5	0	0	0	0	0	0
CU	0	1	1	0.5	0.5	0	0	0	0
DUKE	2	3	5	0.5	0.5	0	0	0	0
CLEM	2	4	6	1	0	0	0	0	0
NCSU	2	4	6	1	0	0	0	0	0
TOTAL	30	28	58	3 14	8.5	0	0	0	0

- » Named second-team All-ACC.
- » Fourth in the ACC in sacks and sixth in TFL.
- » Tallied six tackles and a sack vs. UVA
- » Posted six tackles and 2.5 sacks vs. Miami.
- » Named the Walter Camp National Defensive Player of the Year after the matchup versus South Carolina.
- Set career-highs in tackles (8), TFL (5.5) and tied a career-high with two sacks against South Carolina.
- » Posted 37 tackles, 3.5 sacks, seven TFL, eight pressures, a PBU and two forced fumbles last season.

JACKS

4)	6)-5 •	R T 220 • C. • P/	FRE	SHM	AN	
SE	AS	DN	HIC	HS					
Tackle	s: 1,	two	tim	es					
Sacks									
Tackle									
Interc									
CA	RE	ER	HIG	HS					
Tackle		two	o tim	es					
Sacks Tackle	-	e l c	00-						
Iackie Interc									
			-						
CA	RE	ER	ST/	TIS	FICS				
DEFEN									
VR	GP	6	A 1	OT T		(INT	וממ	I FF	FD
2023	<u>6</u> 3	<u>\$</u> 2	A 1 0	2 1			PBL 0	11 (0	FR 1
TOTAL	3	2	0	2 1		0	0	0	1
APP Minn Pitt Su	DN DN DN 1	P	1	0	0	0	0	0	0
MIAMI	0	0	0	Ō	Ő	Ō	0	Ő	0
UVA Gt	DNE								
CU	1	0	1	1	0	0	0	0	1
DUKE Clem	DN DNF								
NCSU	DNF)							
TOTAL	2	0	2	1	0	0	0	0	1
					nd a f	umb	le re	ecov	ery
			npb			\ '	a ±-	to all	
				nis fii acuse	rst co e.	meg	ate	Lack	le
					ee wl	ho is	a fo	ur-s	tar
					d as t				
					No. : the s				ule
					state				
		-		e con he ye	iferei ear.	nce d	defe	nsive	è
»	Rac	ked	l up	191	tackl thre				
					es, 1!		-		

Tallied 77 tackles, 15 sacks, 30 TFL, three forced fumbles and a fumble recovery as a senior.



AMARE CAMPBELL

MANASSAS, VA. • UNITY REED

SEASON HIGHS

Tackles: 3, vs. Campbell	
Sacks: 1, vs. Campbell	
Tackles For Loss 1, vs. Campbell	
Interceptions: 1, vs. Syracuse	

CAREER HIGHS

Tackles: 3, vs. Campbell 11/4/202 Sacks: 1, vs. Campbell 11/4/2023 Tackles For Loss: 1, vs. Campbell 11/4/2023 Interceptions: 1, vs. Syracuse 10/7/2023

CAREER STATISTICS

DEFENSE

YR	GP	S	A	TOT	TFL	SK	INT	PBU	FF	FR	
2023	10	8	2	10	1	1	1	1	0	0	
TOTAL	10	8	2	10	1	1	1	1	0	0	

2023 GAME BY GAME STATS

OPP	S	A	TOT	TFL	SK	INT	PBU	FF	FR
SCAR	1	0	1	0	0	0	0	0	0
APP	DN	P							
MINN	0	1	1	0	0	0	0	0	0
PITT	1	0	1	0	0	0	0	0	0
SU	1	0	1	0	0	1	0	0	0
MIAMI	DN	P							
UVA	0	0	0	0	0	0	0	0	0
GT	0	0	0	0	0	0	0	0	0
CU	2	1	3	1	1	0	0	0	0
DUKE	0	0	0	0	0	0	0	0	0
CLEM	1	0	1	0	0	0	0	0	0
NCSU	2	0	2	0	0	0	0	0	0
TOTAL	8	2	10	1	1	1	0	0	0

- Recorded his first collegiate sack and TFL against Campbell.
- Made his first career interception against Syracuse.
- Recorded his first collegiate tackle versus South Carolina.
- » An early enrollee who is a three-star prospect ranked as the nation's No. 70 outside linebacker and the 29thbest player in the state by ESPN.
- A first-team all-state, two-time allregion and all-district linebacker.
- Posted 130 tackles, 12.5 sacks, 30 TFL, five TDs and two blocked punts as a senior.
- Named district defensive player of the year and first-team all-region.

LINEBACKERS

POWER ECHOLS

6-0 • 225 • JUNIOR CHARLOTTE, N.C. • CHAMBERS

SEASON HIGHS

Tackles: 12, vs. UVA

Sacks:

Tackles For Loss 1, vs. App State Interceptions: 1, vs. Minnesota

CAREER HIGHS

Tackles: 14. at Miami 10/08/22 Sacks: 1. Two times. Last vs Notre Dame. 09/24/22 Tackles For Loss: 2. vs Florida A&M 08/27/22 Interceptions: 1, Two times, Last vs Oregon 12/28/22

CAREER STATISTICS

DEFENSE

YR	GP	S	A	TOT	TFL	SK	INT	PBU	FF	FR	
2021	13	16	9	25	1	0	1	1	0	0	
2022	14	70	33	103	5	2	1	3	1	0	
2023	12	55	36	91	5.5	0	1	2	2	0	
TOTAL	39	14	178	<mark>8 219</mark>	11.	5 2	3	6	3	0	

2023 GAME BY GAME STATS

OPP	S	A	TOT	TFL	SK	INT	PBU	FF	FR
SCAR	5	1	6	0	0	0	0	0	0
APP	6	3	9	1	0	0	0	1	0
MINN	7	2	9	0	0	1	0	0	0
PITT	2	5	7	1.5	0	0	1	0	0
SU	2	2	4	0	0	0	0	0	0
MIAMI	3	2	5	0	0	0	0	0	0
UVA	7	5	12	0	0	0	0	0	0
GT	8	1	9	1	0	0	0	0	0
CU	5	4	9	1	0	0	0	0	0
DUKE	2	5	7	0.5	0	0	0	0	0
CLEM	5	1	6	0	0	0	0	0	0
NCSU	3	5	8	0.5	0	0	0	0	0
TOTAL	55	36	91	5.5	0	1	1	1	0

- Named third-team All-ACC.
- » Named a AP midseason second-team All-American.
- Recorded a season high 12 tackles against UVA. His sixth career game with double-digit tackles.
- Recorded a seaosn-high nine total tackles versus Minnesota.
- Started all 14 games at linebacker in 2022.
- Earned honorable mention All-ACC honors.
- Named the Don McCauley 'UNCommon' Award winner.
- Ranked fifth in the ACC in tackles last season.



CEDRIC GRAY 6-2.5 • 235 • SENIOR

CHARLOTTE, N.C. • ARDREY KEY

SEASON HIGHS

Tackles: 11, vs. App State Sacks: 2, vs. Campbell Tackles For Loss: 3, vs. Campbell Interceptions: 1, vs. Miami

CAREER HIGHS

Tackles: 18, at Virginia 11/05/22 Sacks: 2, vs. Campbell 11/04/23 Tackles For Loss: 3, vs. Campbell 11/04/23 Interceptions: 2, vs Miami, 10/16/21

CAREER STATISTICS DEFENSE

YR	GP	S	A	TOT	TFL	SK	INT	PBU	FF	FR	
2020	12	0	3	3	0	0	0	0	0	0	
2021	13	53	47	100	7	2.5	2	5	1	1	
2022	14	82	63	145	12	1	2	8	3	2	
2023	12	64	57	/ 121	11	5	1	4	2	2	
TOTAL	51	199	17	D 369	30	8.5	5	18	6	5	

OPP	S	A	TOT T	TFL	SK	INT	PBU	FF	FR			
SCAR	3	6	9	1.5	1.5	0	0	0	0	_		
APP	7	4	11	1	0	0	0	0	0	_		
MINN	4	3	7	0	0	0	1	0	0			
PITT	1	6	7	1	0	0	1	0	1	_		
SU	6	2	8	1	1	0	1	1	0	_		
MIAMI	7	10	10	1.0	0	1	0	0	1	_		
UVA	11	7	18	1.5	0	0	0	0	0	_		
GT	3	3	6	0	0	0	0	0	0	_		
CU	7	2	9	3	2	0	0	1	0	_		
DUKE	5	6	11	0	0	0	0	0	0	_		
CLEM	4	4	8	0	0	0	1	0	0	_		
NCSU	6	11	17	1	0.5	0	0	0	0	_		
TOTAL	64	57	121	1 11	5	1	4	2	2	_		

- Gray was named first-team All-ACC following the 2023 regular season.
- » Leads the Power Five in tackles since the start of the 2022 season with 266.
- Ranks eighth on UNC's career list with 369 total tackles.
- Recorded a new career high of 18 tackles against UVA. Previous career high was 16 set against UVA last season.
- Started all 14 games at linebacker last season. His 145 tackles and 82 solos ranked first among Power Five players.
- Named a second-team All-American according to Sporting News Defensive MVP.

LINEBACKERS



JAKE HARKLEROAD 5-10 • 215 • GRADUATE STUDENT CHARLOTTE, N.C. • MYERS PARK

SEASON HIGHS

Tackles: 1, vs. Miami	
Sacks:	
Tackles For Loss	
Interceptions:	

CAREER HIGHS

Tackles: 3, Two times, Last at Miami 10/8/22

Sacks:

Tackles For Loss:

Interceptions:

CAREER STATISTICS

DEFENSE

YR	GP	S	A	TOT	TFL	SK	INT	PBU	FF	FR	
2020	1	2	0	2	0	0	0	0	0	0	
2021	2	0	0	0	0	0	0	0	0	0	
2022	14	4	5	9	0	0	0	0	0	0	
2023	12	1	2	3	0	0	0	0	0	0	
TOTAL	29	7	7	14	0	0	0	0	0	0	

2023 GAME BY GAME STATS

							-		
OPP	S	A	TOT	TFL	SK	INT	PBU	FF	FR
SCAR	0	0	0	0	0	0	0	0	0
APP	0	0	0	0	0	0	0	0	0
MINN	0	0	0	0	0	0	0	0	0
PITT	1	1	2	0	0	0	0	0	0
SU	0	0	0	0	0	0	0	0	0
MIAMI	0	1	1	0	0	0	0	0	0
UVA	0	0	0	0	0	0	0	0	0
GT	0	0	0	0	0	0	0	0	0
CU	0	0	0	0	0	0	0	0	0
DUKE	0	0	0	0	0	0	0	0	0
CLEM	0	0	0	0	0	0	0	0	0
NCSU	0	0	0	0	0	0	0	0	0
TOTAL	1	2	3	0	0	0	0	0	0

- » Recorded his first tackle of the season against Pitt.
- » Appeared in all 14 games at linebacker and on special teams last season.
- » Named the Eddie & Jo Allison Clary Smith Strength & Conditioning Award winner.
- » Appeared in three games against Georgia State, Florida State and South Carolina at the Duke's Mayo Bowl in 2021.
- » A valuable squad member that provided depth at linebacker in 2020.
- Made collegiate debut against Western Carolina in 2020.

30	6-3 • 225 • FRESHMAN Charlotte, n.C. • Mallard Creek
SFAS	N HIGHS

MICHAEL SHORT

Tackles:	
Sacks:	
Tackles For Loss	
Interceptions:	

CAREER HIGHS

Tackles:	
Sacks:	
Tackles For Loss:	

Interceptions:

CAREER STATISTICS

DEFENSE

YR	GP	S	A	TOT	TFL	SK	INT	PDU	FF	FR
2023	12	0	0	0	0	0	0	0	0	0
TOTAL	12	0	0	0	0	0	0	0	0	0

OPP	S	A	TOT	TFL	SK	INT	PDU	FF	FR
SCAR	0	0	0	0	0	0	0	0	0
APP	0	0	0	0	0	0	0	0	0
MINN	0	0	0	0	0	0	0	0	0
PITT	0	0	0	0	0	0	0	0	0
SU	0	0	0	0	0	0	0	0	0
MIAMI	0	0	0	0	0	0	0	0	0
UVA	0	0	0	0	0	0	0	0	0
GT	0	0	0	0	0	0	0	0	0
CU	0	0	0	0	0	0	0	0	0
DUKE	0	0	0	0	0	0	0	0	0
CLEM	0	0	0	0	0	0	0	0	0
NCSU	0	0	0	0	0	0	0	0	0
TOTAL	0	0	0	0	0	0	0	0	0

- An early enrollee who is a threestar prospect ranked as the nation's 111th-best linebacker and the No. 33 player in North Carolina according to the 247Sports Composite.
- Earned all-state, all-conference and conference defensive player of the year honors.
- » Was a Shrine Bowl selection.
- Posted 121 tackles, 12 sacks, 26 TFL, 10 hurries, and two INTs as a senior.
- » Also competed in baseball and the 200 meters and long jump in track and field.

5-11 • 175 • FRESHMAN SWAINSBORO, GA. • SWAINSBORO

SEASON HIGHS

Tackles:	
Sacks:	
Tackles For Loss	
Interceptions:	

CAREER HIGHS

Tackles:

Sacks:

Tackles For Loss: Interceptions:

miercepi

CAREER STATISTICS

DEFENSE

YR	GP	S	A	TOT	TFL	SK	INT	PBU	FF	FR
2023	0	0	0	0	0	0	0	0	0	0
TOTAL	0	0	0	0	0	0	0	0	0	0

2023 GAME BY GAME STATS

OPP	S	A	TOT	TFL	SK	INT	PBU	FF	FR
SCAR	DNP)							
APP	DNP)							
MINN	DNP)							
PITT	DNP)							
SU	DNP								
MIAMI	DNP								
UVA	DNP)							
GT	DNP)							
CU	DNP)							
DUKE	DNP)							
CLEM	DNP)							
NCSU	DNP)							
TOTAL	0	0	0	0	0	0	0	0	0
IUIAL	U	U	U	U	U	U	U	U	U

- » A three-star prospect listed as the nation's 113th-ranked cornerback in the nation and the No. 116 player in the state of Georgia by On3.
- » A four-year letterman in football, who led Swainsboro to a state championship. Rushed for 266 yards and four TDs in the state title game.
- » Was named the Region 2-A D1 Offensive Player of the Year as a senior and a first-team all-state selection. Rushed for 933 yards and 15 TDs and passed for 517 yards and eight TDs. He also tallied 30 tackles, two TFL, two INTs, six PBU and a forced fumble on defense.
- » Also played baseball for three years and ran track for a season, winning a state championship in the 4x100.

DEFENSIVE BACKS

DERRIK ALLEN

6-1.5 • 210 • GRADUATE STUDENT Marietta, ga. • Lassiter

SEASON HIGHS

Tackles: 1, Three Times

Sacks:

Tackles For Loss

Interceptions:

CAREER HIGHS

Tackles: 8 vs. Clemson, 9/5/22

Sacks: Tackles For Loss:

Interceptions: 1 vs. Western Carolina 9/10/22

CAREER STATISTICS

DEFENSE

YR	GP	S	A	TOT	TFL	SK	INT	PBU	FF	FR	
2020	9	6	7	13	0	0	0	0	0	0	
2021	10	3	1	4	0	0	0	0	0	0	
2022	12	14	15	29	0	1	2	0	0	0	
2023	12	2	1	3	0	0	0	0	0	0	
TOTAL	42	24	24	48	0	1	2	0	0	0	

2023 GAME BY GAME STATS

OPP	S	Α	TOT	TFL	SK	INT	PBU	FF	FR
SCAR	0	1	1	0	0	0	0	0	0
APP	0	0	0	0	0	0	0	0	0
MINN	0	0	0	0	0	0	0	0	0
PITT	0	0	0	0	0	0	0	0	0
SU	1	0	1	0	0	0	0	0	0
MIAMI	0	0	0	0	0	0	0	0	0
UVA	0	0	0	0	0	0	0	0	0
GT	0	0	0	0	0	0	0	0	0
CU	1	0	1	0	0	0	0	0	0
DUKE	0	0	0	0	0	0	0	0	0
CLEM	0	0	0	0	0	0	0	0	0
NCSU	0	0	0	0	0	0	0	0	0
TOTAL	2	1	3	0	0	0	0	0	0

- » Recorded his first tackle as a Tar Heel against the Gamecocks in the seasonopener.
- » A three-year veteran in the secondary at Georgia Tech with one year of eligibility remaining. Played in 31 games, starting three, for the Yellow Jackets. Posted 46 tackles, an INT and two PBU.
- » Brother, Marcus, is a defensive back for UNC.
- » Father, Derrik, was a team captain for the West Point basketball team.



MARCUS ALLEN

6-1.5 • 185 • SOPHOMORE Marietta, Ga. • Walton

SEASON HIGHS

Tackles: 9, at Georgia Tech

Sacks:

Tackles For Loss

Interceptions: 1, vs. Campbell

CAREER HIGHS

Tackles: 9, at Georgia Tech 10/28/23

Sacks:

Tackles For Loss: 1 vs. NC State, 11/25/22

Interceptions: 1, vs. Campbell

CAREER STATISTICS

DEFENSE

YR	GP	S	A	TOT	TFL	SK	INT	PBU	FF	FR
2022	14	11	5	16	1	0	0	2	0	0
2023	12	35	12	47	0.5	0	1	9	0	0
TOTAL	26	46	17	63	1.5	0	1	11	0	0

OPP	S	A	TOT	TFL	SK	INT	PBU	FF	FR
SCAR	2	0	2	0	0	0	0	0	0
APP	4	2	6	0	0	0	3	0	0
MINN	1	0	1	0	0	0	0	0	0
PITT	2	0	2	0	0	0	1	0	0
SU	2	1	3	0	0	0	0	0	0
MIAMI	5	1	6	0	0	0	2	0	0
UVA	2	1	3	0	0	0	0	0	0
GT	7	2	9	0	0	0	0	0	0
CU	2	1	3	0	0	1	1	0	0
DUKE	3	0	3	0	0	0	0	0	0
CLEM	2	2	4	0.5	0	0	0	0	0
NCSU	3	2	5	0	0	0	0	0	0
TOTAL	35	12	47	0.5	0	1	7	0	0

- » Recorded his first career interception against Campbell.
- » Recorded a career-high nine tackles against Georgia Tech.
- Tallied a season-high five solo tackles against Miami.
- » Appeared in all 14 games at defensive back and on special teams and started the last two games of 2022.
- » Made first career start in the ACC Championship and tallied five tackles and a PBU against Clemson.
- » Recorded a career-high eight tackles in the Holiday Bowl against Oregon.
- » Brother, Derrik, is a defensive back for UNC.



GIOVANNI BIGGERS

6-1.5 • 200 • GRADUATE STUDENT WOODBRIDGE, VA. • BOYS' LATIN

SEASON HIGHS

Tackles: 8, Two Times	
Sacks:	
Tackles For Loss 1, vs. Syracuse	
Interceptions: 1, vs. Miami	

CAREER HIGHS

 Tackles: 10 at App State, 09/03/22

 Sacks: 1 vs Miami, 10/16/21

 Tackles For Loss: 2 at Notre Dame, 10/30/21

 Interceptions: 1, Two Times, Last vs. Miami 10/14/23

CAREER STATISTICS

DEFENSE

YR	GP	S	A	TOT	TFL	SK	INT	PBU	FF	FR
2019	6	1	3	4	0	0	0	0	0	0
2020	12	3	0	3	0	0	1	1	0	0
2021	13	29	19	48	4.5	1	0	5	0	0
2022	14	40	29	69	1	0	0	2	0	1
2023	12	33	21	54	0	0	1	2	0	0
TOTAL	57	106	72	178	6.5	1	2	10	0	1

2023 GAME BY GAME STATS

OPP	S	A	TOT	TFL	SK	INT	PBU	FF	FR
SCAR	2	3	5	0	0	0	0	0	0
APP	6	2	8	0	0	0	1	0	0
MINN	2	2	4	0	0	0	0	0	0
PITT	1	1	2	0	0	0	0	0	0
SU	2	1	3	1	0	0	0	0	0
MIAMI	1	0	1	0	0	1	0	0	0
UVA	2	2	4	0	0	0	0	0	0
GT	3	2	5	0	0	0	0	0	0
CU	4	1	5	0	0	0	0	0	0
DUKE	4	2	6	0	0	0	0	0	0
CLEM	4	4	8	0	0	0	0	0	0
NCSU	2	1	3	0	0	0	0	0	0
TOTAL	33	21	54	1	0	1	1	0	0

- Recorded an interception against Miami. It was his first since 2020 against Syracuse.
- » Made his 30th career start against Pittsburgh. Played his 50th career game agaisnt Syracuse.
- » Started all 14 games games at defensive back in 2022.
- » Posted 69 tackles, a TFL, two PBU and a fumble recovery.
- » Registered a career-high 10 tackles at App State.
- » Posted five tackles against Oregon in the Holiday Bowl.

DEFENSIVE BACKS

DEANDRE BOYKINS

5-11 • 205 • JUNIOR Concord, N.C. • Central Cabarrus

SEASON HIGHS

Tackles:		
Sacks:		
Tackles For Loss		
Interceptions:		
-		

CAREER HIGHS

Tackles: 7, Three times, Last vs. Oregon 12/28/22Sacks: 1, Two times, Last at Duke 10/15/22Tackles For Loss: 1.5 at Duke 10/15/22Interceptions: 1 at Miami 10/8/22

CAREER STATISTICS

DEFENSE

YR	GP	S	A	TOT	TFL	SK	INT	PBU	FF	FR
2021	11	3	1	4	0	0	0	0	0	0
2022	14	48	19	67	5.5	2	1	8	0	1
2023	0	0	0	0	0	0	0	0	0	0
TOTAL	25	51	20	71	5.5	2	1	8	0	1

2023 GAME BY GAME STATS

OPP	S	A	TOT	TFL	SK	INT	PBU	FF	FR
SCAR	DNF)							
APP	DNF)							
MINN	DNF)							
PITT	DNF)							
SU	DNP								
MIAMI	DNF)							
UVA	DNP								
GT	DNP								
CU	DNF)							
DUKE	DNF								
CLEM	DNP								
NCSU	DNP								
TOTAL	0	0	0	0	0	0	0	0	0

- » Out for the season with a lower body injury.
- » Started all 14 games at defensive back in 2022.
- » Tallied 67 tackles, two sacks, 5.5 TFL, an INT, seven PBU and a fumble recovery.
- » Made first career start and came up with four tackles and a fumble recovery against FAMU.
- Came up with a season-high five tackles and a PBU against Virginia Tech.
- » Named ACC Defensive Back of the Week two times in 2022.

LEJOND CAVAZOS

6-0 • 200 • JUNIOR San Antonio, Texas • Img Academy • Ohio State

SEASON HIGHS

ĥ

Tackles: Sacks: Tackles For Loss Interceptions:

CAREER HIGHS

Tackles: 5 vs. Clemson, 12/3/22

Sacks:

Tackles For Loss: 1 vs. Clemson, 12/3/22

Interceptions:

CAREER STATISTICS

DEFENSE

YR	GP	S	A	TOT	TFL	SK	INT	PBU	FF	FR
2022	11	9	9	18	1	0	0	2	0	0
2023	1	0	0	0	0	0	0	0	0	0
TOTAL	12	9	9	18	1	0	0	2	0	0

OPP	S	A	TOT	TFL	SK	INT	PBU	FF	FR
SCAR	DN	Р							
APP	DN	Р							
MINN	DNI								
PITT	DNI	Р							
SU	0	0	0	0	0	0	0	0	0
MIAMI	DN	כ							
UVA	DNF)							
GT	DNF)							
CU	DNI	כ							
DUKE	DNP)							
CLEM	DNF)							
NCSU	DNP)							
TOTAL	0	0	0	0	0	0	0	0	0

- » Appeared in 11 games at defensive back and started the last three games of 2022.
- Tallied three tackles and a PBU in his first career start vs NC State.
- Recorded a career-high five tackles and his first career TFL in the ACC Championship game against Clemson.
- » Spent the first two years of his collegiate career at Ohio State.
- » Appeared in 11 games in 2021 and tallied eight tackles and two PBU as a redshirt freshman at OSU.
- » Played in the ESPN Under Armour All-American Game.



DON CHAPMAN

6-1 • 200 • SENIOR SAN DIEGO, CALIF. • LINCOLN

SEASON HIGHS

Tackles: 9, at Clemson	
Sacks: 1, vs. Duke	
Tackles For Loss: 1.5, at NC State	
Interceptions: 1, Three Times	

CAREER HIGHS

 Tackles: 10 vs. Temple, 12/27/19

 Sacks: 1, Four times

 Tackles For Loss: 2 at Virginia, 10/31/20

 Interceptions: 1, Five Times

CAREER STATISTICS

DEFENSE

YR	GP	S I	I I	OT	TFL	SK	INT	PBU	FF	FR	
2019	13	22	8	30	1.5	1	2	3	1	0	
2020	11	40	8	48	4	2	1	3	0	0	
2021	8	17 1	11	28	0.5	0	0	3	0	0	
2022	11	18	14	32	0	0	0	3	1	0	
2023	12	41	19	60	4.5	1	2	3	0	0	
TOTAL	55	138	60	198	10.5	j 4	5	15	2	0	

2023 GAME BY GAME STATS

OPP	S	Α	TOT	TFL	SK	INT	PBU	FF	FR
SCAR	3	3	6	1	0	0	0	0	0
APP	5	3	8	1	0	1	0	0	0
MINN	3	1	4	0	0	0	1	0	0
PITT	2	0	2	0	0	0	0	0	0
SU	3	2	5	0	0	0	0	0	0
MIAMI	0	2	2	0	0	0	0	0	0
UVA	2	0	2	0	0	0	0	0	0
GT	4	2	6	0	0	1	0	0	0
CU	4	0	4	0	0	0	0	0	0
DUKE	6	0	6	1	1	0	0	0	0
CLEM	5	4	9	0	0	0	0	0	0
NCSU	4	2	6	1.5	0	0	0	0	0
TOTAL	41	19	60	4.5	1	2	1	0	0

- » Had a season high nine tackles at Clemson.
- » Recorded his second interception of the season against Georgia Tech.
- » Recorded the 100th solo tackle of his career against the Gamecocks.
- » Appeared in 11 games, starting one, at defensive back in 2022. Posted 32 tackles, three PBU and a forced fumble last season.
- » Appeared in eight games and made four starts at defensive back n 2021. Finished the season with 27 tackles, three breakups and a half TFL in 2021.

DEFENSIVE BACKS

ARMANI CHATMAN

6-0 • 205 • GRADUATE STUDENT Virginia Beach, VA. • Catholic

SEASON HIGHS

Tackles: 3, vs. Campbell Sacks: Tackles For Loss 0.5, at Clemson Interceptions: 1, two times Times

CAREER HIGHS

Tackles: 7 vs. Pittsburgh 11/21/20 Sacks: 1 vs. Virginia, 12/12/20 Tackles For Loss: 1, Three times Interceptions: 1, Four Times

CAREER STATISTICS

DEFENSE

YR	GP	S	A	TOT	TFL	SK	INT	PBU	FF	FR
2018	2	0	0	0	0	0	0	0	0	0
2019	13	15	7	22	0	0	0	2	0	0
2020	10	24	8	32	1	1	0	6	0	0
2021	13	8	5	13	2	0	1	7	0	0
2022	11	18	4	22	1	0	1	5	0	0
2023	10	15	2	17	0.5	0	2	6	1	0
TOTAL	60	79	25	104	4.5	1	4	26	1	0

2023 GAME BY GAME STATS

OPP	S	A	TOT	TFL	SK	INT	PBU	FF	FR				
SCAR	DN	P											
APP	DN	DNP											
MINN	1	0	1	0	0	1	3	0	0				
PITT	1	0	1	0	0	0	0	0	0				
SU	2	0	2	0	0	0	0	0	0				
MIAMI	0	0	0	0	0	0	0	0	0				
UVA	1	1	2	0	0	1	0	1	0				
GT	2	0	2	0	0	0	0	0	0				
CU	3	0	3	0	0	0	0	0	0				
DUKE	2	0	2	0	0	0	0	0	0				
CLEM	1	1	2	0.5	0	0	0	0	0				
NCSU	2	0	2	0	0	0	0	0	0				
TOTAL	15	2	17	0	0	2	3	1	0				

- » Recorded his second interception of the year and forced the first fumble of his career against UVA.
- A five-year veteran in the secondary at Virginia Tech with one year of eligibility remaining.
- Played in 49 games, starting 25, for the Hokies. Tallied 89 tackles, a sack, four TFL, two INTs and 20 PBU during his career in Blacksburg.
- Started all 11 games he played in during the 2022 season as a redshirt senior. Posted 22 tackles, a TFL, an INT and five PBU.



KALEB COST 5-10 • 190 • FRESHMAN

ATLANTA, GA. • SANDY CREEK

SEASON HIGHS Tackles: Sacks: Tackles For Loss Interceptions: CAREER HIGHS

Tackles: Sacks:

auns:			
ackles	For	Loss:	

Interceptions:

CAREER STATISTICS

DEFENSE

YR	GP	S	A	TOT	TFL	SK	INT	PBU	FF	FR
2023	12	0	0	0	0	0	0	0	0	0
TOTAL	12	0	0	0	0	0	0	0	0	0

OPP	S	Α	TOT	TFL	SK	INT	PBU	FF	FR
SCAR	0	0	0	0	0	0	0	0	0
APP	0	0	0	0	0	0	0	0	0
MINN	0	0	0	0	0	0	0	0	0
PITT	0	0	0	0	0	0	0	0	0
SU	0	0	0	0	0	0	0	0	0
MIAMI	0	0	0	0	0	0	0	0	0
UVA	0	0	0	0	0	0	0	0	0
GT	0	0	0	0	0	0	0	0	0
CU	0	0	0	0	0	0	0	0	0
DUKE	0	0	0	0	0	0	0	0	0
CLEM	0	0	0	0	0	0	0	0	0
NCSU	0	0	0	0	0	0	0	0	0
TOTAL	0	0	0	0	0	0	0	0	0

- » A four-star prospect who is ranked as the nation's 47th-best cornerback and the No. 38 player in the state of Georgia by Rivals.
- » Posted 22 tackles, an INT and four PBU as a senior and helped Sandy Creek to a state title.
- » Also played offense and special teams and tallied 1,474 all-purpose yards.
- » Caught 43 passes for 740 yards and 10 TDs.
- » Notched 24 tackles, five INTs, six PBU and three forced fumbles as a junior to go along with 429 receiving yards and four TDs.
- » Also a standout baseball player.

DEFENSIVE BACKS



SEASON HIGHS

Tackles:: 2, vs. Campbell	
Sacks:	
Tackles For Loss	
Interceptions:	

CAREER HIGHS

Tackles: 2, vs. Campbell, 11/4/23

Sacks:

Tackles For Loss:

Interceptions:

CAREER STATISTICS

DEFENSE

YR	GP	S	A	TOT	TFL	SK	INT	PBU	FF	FR
2023	1	1	1	2	0	0	0	0	0	0
TOTAL	1	1	1	2	0	0	0	0	0	0

2023 GAME BY GAME STATS

OPP	S	A	TOT	TFL	SK	INT	PBU	FF	FR
SCAR	DNI	כ							
APP	DNI	כ							
MINN	DNF)							
PITT	DNF								
SU	DNF								
MIAMI	DNF)							
UVA	DNP								
GT	DNF)							
CU	1	1	2	0	0	0	0	0	0
DUKE	DNF								
CLEM	DNP)							
NCSU	DNP								
TOTAL	1	1	2	0	0	0	0	0	0

- Recorded his first career tackles against Campbell.
- A three-star prospect who is ranked as the No. 52 safety and the No. 69 player in Georgia by On3.
- A two-time all-state selection and a four-time all-region honoree.
- Threw for 1,165 yards and 15 TDs to go along with 752 yards and eight TDs on the ground as a senior and also posted 33 tackles, two INTs and four PBU on defense.
- Also competed in the 100 meters, 200 meters and relays.
- » Was a state runner-up as a junior.
- Mom, Allison, ran track at Vanderbilt.

LL HARNY

6-2 • 210 • SOPHOMORE LAWRENCEVILLE. GA. • GREATER ATLANTA CHRISTIAN

SEASON HIGHS

Tackles: 5, at Clemson	
Sacks:	
Tackles For Loss	
Interceptions:	

CAREER HIGHS

Tackles: 13 vs. Clemson, 12/3/22

```
Sacks:
```

Tackles For Loss:

Interceptions: 1 at Duke, 10/15/22

CAREER STATISTICS

DEFENSE

YR	GP	S	A	TOT	TFL	SK	INT	PBU	FF	FR
2022	14	23	15	38	0	0	1	1	1	1
2023	11	14	7	21	1	0	0	1	0	1
TOTAL	25	37	22	59	1	0	1	2	1	2

2023 GAME BY GAME STATS

OPP	S	Α	TOT	TFL	SK	INT	PBU	FF	FR
SCAR	DN	P							
APP	0	0	0	0	0	0	0	0	0
MINN	0	0	0	0	0	0	1	0	0
PITT	3	0	3	0	0	0	0	0	0
SU	1	0	1	0	0	0	0	0	0
MIAMI	1	1	2	0	0	0	0	0	0
UVA	2	1	3	0	0	0	0	0	0
GT	1	2	3	0	0	0	0	0	0
CU	3	0	3	0	0	0	0	0	1
DUKE	0	1	1	0	0	0	0	0	0
CLEM	3	2	5	1	0	0	0	0	0
NCSU	0	0	0	0	0	0	0	0	0
TOTAL	14	7	21	1	0	0	1	0	1

- Recorded a season high five tackles and his first career TFL against Clemson.
- Appeared in all 14 games, starting the last two games, at defensive back and on special teams in 2022.
- Posted 38 tackles, an INT, a forced fumble and an fumble recovery last season.
- Sealed the victory at Duke with an interception with six seconds remaining in the fourth quarter.
- Made his first career start In the ACC Championship game against Clemson and recorded a career-high 13 tackles.

CHRISTOPHER HOLLIDAY 18

6-4 • 220 • JUNIOR CHAPEL HILL, N.C. • JORDAN

SEASON HIGHS

Tackles:	
Sacks:	
Tackles For Loss	
Interceptions:	
CAREER HIGHS	

Tackles: 1, Two times Sacks:

Tackles For Loss:

Interceptions:

CAREER STATISTICS

DEFENSE

YR	GP	S	A	TOT	TFL	SK	INT	PBU	FF	FR	
2020	1	1	0	1	0	0	0	0	0	0	
2021	2	0	1	1	0	0	0	0	0	0	
2022	10	0	0	0	0	0	0	0	0	0	
2023	9	0	0	0	0	0	0	0	0	0	
TOTAL	22	1	1	2	0	0	0	0	0	0	

OPP	S	Α	TOT	TFL	SK	INT	PBU	FF	FR
SCAR	DNP								
APP	0	0	0	0	0	0	0	0	0
MINN	0	0	0	0	0	0	0	0	0
PITT	0	0	0	0	0	0	0	0	0
SU	0	0	0	0	0	0	0	0	0
MIAMI	0	0	0	0	0	0	0	0	0
UVA	0	0	0	0	0	0	0	0	0
GT	0	0	0	0	0	0	0	0	0
CU	0	0	0	0	0	0	0	0	0
DUKE	0	0	0	0	0	0	0	0	0
CLEM	0	0	0	0	0	0	0	0	0
NCSU	0	0	0	0	0	0	0	0	0
TOTAL	0	0	0	0	0	0	0	0	0

- » Appeared in 12 games on special teams in 2022.
- » In 2021, he appeared in two games on special teams against Georgia State and Miami and had a single tackle against Georgia State.
- Made collegiate debut against Western Carolina in 2020 and had one tackle against the Catamounts.



5-10 • 200 • JUNIOR LAGRANGE. GA. • HEARD COUNTY

SEASON HIGHS

Tackles: 8, vs. South Carolina

Sacks:

Tackles For Loss: 1, vs. South Carolina

Interceptions: 2, at Pittsburgh

CAREER HIGHS

Tackles: 14 at Samford, 9/25/21

Sacks:

Tackles For Loss: 1, Eight times

Interceptions: 2, two times, Last at Pittsburgh (9/23)

CAREER STATISTICS

DEFENSE

YR											
2023	11	30	12	42	1	0	3	9	0	0	
TOTAL	11	30	12	42	1	0	3	9	0	0	

2023 GAME BY GAME STATS

							-		
OPP	S	Α	TOT	TFL	SK	INT	PBU	FF	FR
SCAR	5	3	8	1	0	0	1	0	0
APP	3	2	5	0	0	0	1	0	0
MINN	1	2	3	0	0	0	1	0	0
PITT	0	1	1	0	0	2	1	0	0
SU	2	1	3	0	0	1	0	0	0
MIAMI	3	0	3	0	0	0	1	0	0
UVA	6	0	6	0	0	0	0	0	0
GT	4	1	5	0	0	0	0	0	0
CU	3	0	3	0	0	0	0	0	0
DUKE	2	2	4	0	0	0	1	0	0
CLEM	1	0	1	0	0	0	0	0	0
NCSU	DN	P							
TOTAL	30	12	42	1	0	3	5	0	0

- » Named Honorable Mention All-ACC as a safety and specialist.
- Recorded an interception against Syracuse. First Tar Heel to have interceptions in back-to back games since Patrice Rene in 2018.
- » Returned a punt for a touchdown at Pitt. First Tar Heel to have a punt return touchdown and an interception in the same season since Da'Norris Searcy in 2009.
- » Tied a career-high with two interceptions versus Pittsburgh.
- » A four-year veteran on defense at East Tennessee St. with two years of eligibility remaining. Appeared in 34 games, starting the final 30, while at ETSU. Notched 179 tackles, 6.5 TFL, 12 INTs and 30 PBU at ETSU. Claimed first-team FCS All-America. and firstteam All-SoCon honors.

5-8 • 190 • GRADUATE STUDENT West Palm Beach, Fla. • William T. Dwyer

ANTAVIOUS 'STICK' LANE

SEASON HIGHS

Tackles: 8, at Clemson

Sacks:

Tackles For Loss 2, at Clemson

Interceptions:

CAREER HIGHS

Tackles: 15 vs. Georgia Southern, 10/8/22

Sacks:

Tackles For Loss: 2, at Clemson, 11/18/23

Interceptions: 1, 11 times

CAREER STATISTICS

DEFENSE

YR	GP	S	Α	TOT	TFL	SK	INT	PBU	FF	FR
2019	4	21	3	0	0	0	0	0	0	0
2020	8	39	16	55	2	0	4	10	1	0
2021	13	60	21	81	2	0	5	11	1	0
2022	12	62	25	87	2	0	2	3	2	0
2023	10	33	21	54	1	0	0	0	1	0
TOTAL	47	215	86	277	7	0	11	24	5	0

2023 GAME BY GAME STATS

OPP	S	A	TOT	TFL	SK	INT	PBU	FF	FR
SCAR	DNI	P							
APP	DN	Р							
MINN	1	4	5	0	0	0	0	0	0
PITT	4	2	6	0	0	0	0	0	0
SU	0	0	0	0	0	0	0	0	0
MIAMI	2	0	2	0	0	0	0	0	0
UVA	6	1	7	1	0	0	0	0	0
GT	4	1	5	0	0	0	0	0	0
CU	3	3	6	0	0	0	0	0	0
DUKE	2	1	3	0	0	0	0	0	0
CLEM	7	1	8	2	0	0	0	1	0
NCSU	4	8	12	0	0	0	0	0	0
TOTAL	33	21	54	1	0	0	0	1	0

- In the final two weeks, Lane recorded a season high 12 tackles at NC State and career-high two TFL and a forced fumble against Clemson.
- » Recorded seven tackles and his first TFL of the season against UVA.
- » A four-year veteran on defense at Georgia St. Appeared in 37 games, starting 30, over his four seasons as a Panther Posted 226 tackles, 6.5 TFL, 11 INTs, 13 PBU and four forced fumbles. A three-time All-Sun Belt performer.
- » Holds Georgia St.'s career record for INTs with 11. Also holds the Panthers' single-season INT record with five.

DEFENSIVE BACKS



SEASON HIGHS

Tackles: 3, vs. App State

Sacks:

Tackles For Loss 0.5, vs. App State Interceptions:

CAREER HIGHS

Tackles: 6, at NC State, 11/25/23

Sacks:

Tackles For Loss: 0.5, vs. App State, 9/9/23 Interceptions:

CAREER STATISTICS

DEFENSE

YR	GP	S	A	TOT	TFL	SK	INT	PBU	FF	FR
2023	12	12	23	15	0.5	0	0	0	0	0
TOTAL	12	12	23	15	0.5	0	0	0	0	0

2023 GAME BY GAME STATS

OPP	S	A	TOT	TFL	SK	INT	PBU	FF	FR
SCAR	1	0	1	0	0	0	0	0	0
APP	1	2	3	0.5	0	0	0	0	0
MINN	0	0	0	0	0	0	0	0	0
PITT	0	0	0	0	0	0	0	0	0
SU	0	0	0	0	0	0	0	0	0
MIAMI	0	0	0	0	0	0	0	0	0
UVA	0	0	0	0	0	0	0	0	0
GT	0	0	0	0	0	0	0	0	0
CU	2	0	2	0	0	0	0	0	0
DUKE	0	0	0	0	0	0	0	0	0
CLEM	2	0	2	0	0	0	0	0	0
NCSU	6	0	6	0	0	0	0	0	0
TOTAL	12	3	15	0.5	0	0	0	0	0

- » Recorded a new career-high of six tackles at NC State
- » Recorded his first defensive tackle against the Gamecocks.
- » Was a running back but switched positions after the 2022 season.
- » Appeared in 13 games, starting one, at running back and on special teams in 2022.
- » Had 10 carries for a career-high 61 yards and a rushing TD at Georgia State and added a career-high four receptions for 23 yards against the Panthers in 2022.
- » Appeared in nine games at running back and on special teams in 2021.

TRE MILLER

5-9.5 • 175 • FRESHMAN Birmingham, Ga. • Deer Creek

SF	ASO	NH	ICH	R
	100		I CIII	

Tackles: 1, vs.Campbell

Sacks:

Tackles For Loss Interceptions:

CAREER HIGHS

Tackles: 1, vs.Campbell, 11/4/2023

Sacks:

Tackles For Loss:

Interceptions:

	 	 -
		гuч
1 A R	STAT	

DEFENSE

YR	GP	S	A	TOT	TFL	SK	INT	PBU	FF	FR	
2023	4	1	0	1	0	0	0	0	0	0	
TOTAL	4	1	0	1	0	0	0	0	0	0	

2023 GAME BY GAME STATS

SCAR DNP APP DNP MINN 0 0 0 0 0 0 PITT 0 0 0 0 0 0 0 0 PITT 0	OPP	S	A	TOT	TFL	SK	INT	PBU	FF	FR
MINN 0	SCAR	DN	Р							
PITT 0 0 0 0 0 0 0 0 0 0 SU DNP MIAMI DNP UVA DNP GT DNP CU 1 0 1 0 0 0 0 0 DUKE DNP CLEM DNP	APP	DN	P							
SU DNP MIAMI DNP UVA DNP GT DNP CU 1 0 1 0 0 0 0 0 DUKE DNP CLEM DNP	MINN	0	0	0	0	0	0	0	0	0
MIAMI DNP UVA DNP GT DNP CU 1 0 1 0 0 0 0 0 DUKE DNP CLEM DNP	PITT	0	0	0	0	0	0	0	0	0
UVA DNP GT DNP CU 1 0 1 0 0 0 0 0 DUKE DNP CLEM DNP	SU	DN	P							
GT DNP CU 1 O 1 O O O O O DUKE DNP CLEM DNP	MIAMI	DNI	Р							
CU 1 0 1 0 0 0 0 0 0 DUKE DNP CLEM DNP	UVA	DN	P							
DUKE DNP CLEM DNP	GT	DN	P							
CLEM DNP	CU	1	0	1	0	0	0	0	0	0
	DUKE	DN	P							
NCSU 0 0 0 0 0 0 0 0 0	CLEM	DNF	ו							
	NCSU	0	0	0	0	0	0	0	0	0
TOTAL 1 0 1 0 0 0 0 0 0	TOTAL	1	0	1	0	0	0	0	0	0

» Recorded his first collegiate tackle against Campbell.

 A three-star prospect who is ranked as the No. 56 cornerback and the No.
 9 player in the state by ESPN.

- Played his senior season at Deer Creek in Edmond, Okla. and led the Antlers to a 10-2 record and the second round of the state playoffs.
- » Played his junior and sophomore seasons at Hoover HS in Alabama.
- » Helped Hoover to a 12-1 season and the 7A state semifinials as a junior.
- » Posted 30 tackles and three INTs his junior year.
- Earned MVP honors at the Rivals Underclassman Challenge prior to his junior season.



LIAM BOYD

6-0 • 200 • REDSHIRT FRESHMAN Asheville, N.C. • Asheville

SEASON HIGHS

FG made:

Longest FG made:

	CA	R	1	R	Н	G	31
--	----	---	---	---	---	---	----

FG made:

Longest FG made:

PAD	EER ST	AT QT	IPQ -
GAR	LLN OI	ALIST	UD)

KICKOFFS

YR	GP	ATT	YDS	TB
2023	9	63	3923	46
TOTAL	9	63	3923	46

2023 GAME BY GAME STATS

OPP.	ATT	YDS	TB	
SCAR	DNP			
APP	DNP			
MINN	6	389	4	
PITT	8	483	5	
SU	9	585	8	
MIAMI	8	451	3	
UVA	DNP			
GT	7	455	7	
CU	10	586	6	
DUKE	8	520	7	
CLEM	4	260	4	
NCSU	3	194	2	
TOTALS	63	3923	46	

- » Made his first tackle during a kickoff return against Miami.
- » Recorded a career high eight touchbacks against Syracuse.
- » Took over the kickoff duties vs. Minnesota and produced four touchbacks on six kickoffs.
- » Redshirted in his lone year at Clemson.
- » A soccer player turned field goal kicker.
- » A first-team all-state selection as a senior.
- » Went 11-of-13 on field goals with a long of 50 yards.
- Played central midfield and outside back in soccer for three seasons
 Spent time at IMG Academy in 2021.

98

NOAH BURNETTE

5-10 • 175 • JUNIOR Raleigh, N.C. • Leesville road

SEASON HIGHS

FG made: 6, vs. Duke Longest FG made: 48 yards, at Pittsburgh

SPECIALISTS

CAREER HIGHS

FG made: 6, vs. Duke, 11/11/23 Longest FG made: 48 yards, at Pittsburgh, 9/23/23

CAREER STATISTICS

FIELD GOALS

YR	GP	MADE	ATT	LG	PCT.	BLKD
2022	14	15	21	47	71.43	1
2023	10	18	19	48	91.67	0
TOTAL	21	33	40	48	82.50	1

2023 GAME BY GAME STATS

OPP. MAD	DE ATT	LG	PCT.	BLKD
SCAR DN	IP			
APP DI	NP			
MINN 1	1	42	100.0	0
PITT 2	2	48	100.0	0
SU 4	4	36	100.0	0
MIAMI 2	2	34	100.0	0
UVA 2	2	43	100.0	0
GT O	1	0	0.00	0
CU 1	1	43	100.0	0
DUKE 6	6	43	100.0	0
CLEM O	0	0	0.00	0
NCSU O	0	0	0.00	0
TOTALS 18	8 19	48	94.74	0

» Named second-team All-ACC.

- » Made all six field goal attempts against Duke. Tied the UNC singlegame record for most field goals made without a miss.
- » Became the first Tar Heel kicker to make his first 10 field goals in a season since Connor Barth in 2006.
- » Made multiple field goals in four straight games.
- » Set a new career-high with a 48 yard make at Pittsburgh.
- » Appeared in all 14 games, handling kick-offs, field goals and PATS last season
- Made 15 of 21 field goal attempts in during the 2022 season and 57 of 58
 PATs:



BEN KIERNAN

6-0 • 210 • GRADUATE STUDENT Dublin, ireland • Wakefield (n.c)

SEASON HIGHS

Punts: 3, at Pitt

Punts Average: 45, vs. App State Longest Punt: 59, at Pittsburgh Punts Inside 20 Yards: 2, vs. App State

CAREER HIGHS

Punts: 10 at Wake Forest, 09/13/19Punts Average: 55 at Virginia, 11/05/22Longest Punt: 70 at Georgia St., 09/10/22Punts Inside 20 Yards: 5 vs Notre Dame, 11/27/20

CAREER STATISTICS

PUNTING

					AVG					
2019	12	60	2479	63	41.3	4	23	13	8	
2020	10	34	1485	62	43.7	0	10	16	8	
2021	13	45	1966	56	43.7	2	17	12	7	
2022	14	48	2245	70	46.8	2	11	18	14	
2023	5	9	371	59	41.2	0	6	5	1	
TOTAL	54	196	8546	70	43.6	8	67	64	38	

2023 GAME BY GAME STATS

OPP.	ATT	YDS	LG	AVG	TB	FC	120	50+
SCAR	2	85	46	42.5	0	2	1	0
APP	2	90	48	45	0	2	2	0
MINN	2	65	42	32.5	0	1	1	0
PITT	3	131	59	43.7	0	1	1	1
SU	0	0	0	0	0	0	0	0
MIAMI		DNP						
UVA		DNP						
TOTAL	S 9	371	59	43.6	-0	6	5	1

- » Out for the season with a lower body injury.
- Starting punter in all 14 games last season.
- » Third-Team All-ACC.
- » Finished the season with a 46.8 average on 48 punts.
- » Landed 18 punts inside the 20 and 14 punts were 50+ yards.
- » Named Ray Guy Award Punter of the Week after averaging a 54.2 yards on five punts against Georgia State and notched the two longest punts of his career with boots of 64 and 70 yards against the Panthers.
- » Born in Dublin, Ireland, and lived their 15 years before moving to North Carolina.



SEASON HIGHS

CAREER HIGHS

CAREER STATISTICS

PUNT COVERAGE

YR	GP	S	A	TOT	
2019	13	0	2	2	
2020	10	1	0	1	
2021	13	2	0	2	
2022	13	0	2	2	
2023	12	0	1	1	
TOTAL	61	3	5	8	

2023 GAME BY GAME STATS

OPP	S	Α	TOT
SCAR	0	0	0
APP	0	0	0
MINN	0	0	0
PITT	0	0	0
SU	0	0	0
MIAMI	0	0	0
UVA	0	0	0
GT	0	0	0
CU	0	0	0
DUKE	0	0	0
CLEM	0	0	0
NCSU	0	1	1
TOTALS	0	1	1

- » Recorded his first tackle of the season at NC State.
- Deep snapper on punts. »
- Appeared in 13 games at deep » snapper in 2022.
- » Posted single-tackle games against App St. and Notre Dame last season.
- Appeared in all 13 games in 2021 and handled all snapping duties.
- Had single-tackle games against Duke and Wake Forest.
- Appeared in 10 games in 2020 at » deep snapper.
- Appeared in all 13 games as a true freshman in 2019 at deep snapper.
- » Listed as the No. 7 deep snapper nationally by 247Sports coming out of high school.

SPECIALISTS

M MAGINNESS

96 6-0 • 205 • SOPHOMORE MELBOURNE, AUSTRALIA. • ST. BEDE'S COLLEGE

SEASON HIGHS

- Punts: 6. vs. Miami
- Punts Average: 50.5 at Georgia Tech Longest Punt: 57 at Georgia Tech Punts Inside 20 Yards: 2. two times

CAREER HIGHS

Punts: 6, vs. Miami (10/14/23) Punts Average: 50.5 at Georgia Tech, 10/28/23 Longest Punt: 57 at Georgia Tech, 10/28/23 Punts Inside 20 Yards: 2, Two Times

PUNTING

YR	GP	ATT	YDS	LG	AVG	TB	FC	120	50+	
2023	7	29	1153	57	39.8	0	12	11	3	
TOTAL	7	29	1153	57	39.8	0	12	11	3	

2023 GAME BY GAME STATS

OPP.	ATT	YDS `AVG	LG	TB	FC	120	50	+ BK
MIAMI	6	230 38.3	50	0	2	2	1	0
UVA	5	163 32.6	39	0	1	0	0	0
GT	3	150 50.5	57	0	2	2	2	0
CU	3	132 44.0	47	0	1	2	0	0
DUKE	1	38 38.0	38	0	0	0	0	0
CLEM	5	210 42.0	49	0	3	3	0	0
NCSU	6	230 38.3	44	0	3	2	0	0
TOTAL	S 29	1153 39.8	57	0	12	11	3	0

- Had a career long 57-yard punt at Georgia Tech.
- Played in his first ever football game against Miami.
- » A newcomer to college football who has three years of eligibility remaining.
- Trained for American football at the prestigious Prokick Australia under Nathan Chapman and John Smith.
- » Competed in Australian rules football for his local club, the Hampton Rovers, starting at five years old
- Progressed to the representative team of the Sandringham Dragons in the NAB league, the top under-18 competition.
- Played for the A team at his high school, St. Bede's College.
- Has also competed in cricket, basketball and tennis.

SPENCER TRIPLETT 6-2 • 235 • JUNIOR

SHELBY, N.C. • SHELBY

SEASON HIGHS

CAREER HIGHS

CAREER STATISTICS

- Served as the Tar Heels' snapper **»** on FGs and PATs in all 14 games last season.
- » A valuable squad member who added depth at deep snapper in 2021.
- A four-year offensive lineman and long snapper in high school.
- Ranked the top long snapper in North Carolina and No. 16 nationally in his class according to Rubio Long Snapping.
- Helped guide Shelby to a 14-1 record, a regional title and the 2AA state championship in 2019.
- » Also a member of state title winning teams in 2016 and 2018.
- Earned all-state honors as a long snapper.

			2023	TEAN	/I GAM	IE-BY	-GAN	IE ST /	ATISTI	CS				
Opponent	SOUTH C	AROLINA	APP STATE		MINN	IESOTA	PITTSI	BURGH	SYR	ACUSE	MIA	MI	VIR	GINIA
Date	SEP	PT 2	SEP	PT 9	SEP	PT 16	SEP	т 23	0	CT 7	OC 1	Г 14	00	T 21
Location	CHAR	LOTTE	HOME	(2 OT)	нс	DME	AV	/AY	н	DME	но	ME	но	OME
	UNC	SCAR	UNC	ASU	UNC	MINN	UNC	PITT	UNC	SU	UNC	UM	UNC	UVA
Score	31	17	40	34	31	13	41	24	40	7	41	31	27	31
First Downs	21	20	27	30	26	19	22	18	33	11	24	28	26	26
by rush	9	4	18	11	8	10	4	6	16	4	13	3	9	13
by pass	12	14	7	16	17	7	14	11	15	6	7	20	16	12
by penalty	0	2	2	3	1	2	4	1	2	1	4	5	1	1
Total Offensive Plays	71	70	75	87	77	61	69	60	97	51	76	76	77	84
Total Yards Gained	437	351	527	494	519	303	373	304	644	221	508	482	490	436
Average Yards/Play	6.2	5.0	7.0	5.7	6.7	5.0	5.4	5.1	6.6	4.3	6.7	6.3	6.4	5.2
Plays Rushing	39	31	45	44	37	31	39	27	48	28	43	27	29	54
ards Rushing	168	-2	319	219	105	170	77	110	202	92	235	91	143	228
Rushing Touchdowns	2	2	5	2	2	1	3	2	1	1	1	0	1	3
ards Passing	269	353	208	275	414	133	296	194	442	129	273	391	347	208
Pass Attempts	32	39	30	43	40	30	30	33	49	23	33	49	48	30
Pass Completions	24	30	21	22	29	11	22	18	33	16	17	31	24	20
Passes Had Intercepted	2	0	0	1	2	2	0	2	0	2	0	2	1	1
Passing Touchdowns	2	0	0	2	2	0	1	0	3	0	4	4	2	1
Kickoff Return Yards	16	43	0	41	0	0	18	120	0	0	0	96	15	63
Punt Return Yards	0	0	0	0	0	0	81	13	5	14	3	0	6	7
Punts-Average	2-42.5	5-48.4	2-45.0	2-37.0	3-33.7	6-42.5	4-32.8	3-50.7	1-0.0	6-44.2	6-38.3	4-45.0	6-33.7	5-50.2
umbles-Lost	0-0	0-0	0-0	2-0	0-0	0-0	0-0	2-1	1-1	1-0	1-0	2-2	0-0	2-1
Penalties-Yards	7-49	6-35	5-60	7-70	5-47	3-25	3-29	11-84	5-55	7-53	14-147	7-69	6-58	6-40
3rd Down Conversions	8 of 13	4 of 14	8 of 13	8 of 17	12 of 17	3 of 12	5 of 14	4 of 11	10 of 19	4 of 11	5 of 16	3 of 11	4 of 13	8 of 18
4th Down Conversions	1 of 2	0 of 4	0 of 1	2 of 3	1 of 1	1 of 1	1 of 2	0 of 2	1 of 2	0 of 0	0 of 0	3 of 4	0 of 2	2 of 3
Possession Time	32:37	26:41	26:21	33:39	33:10	26:50	31:07	28:53	37:16	22:44	29:56	30:04	22:54	37:06

Opponent Date Location	GEORGIA TECH OCT 28 AWAY		NO	CAMPBELL NOV 4 HOME		DUKE NOV 11 HOME (2 OT)		CLEMSON NOV 18 AWAY		STATE V 25 VAY
	UNC	GT	UNC	CU	UNC	DUKE	UNC	CLEM	UNC	NCSU
Score	42	46	59	7	47	45	20	31	20	39
First Downs	25	29	26	20	30	22	19	25	21	27
by rush	15	17	13	9	11	10	9	10	5	9
by pass	10	11	12	8	15	12	8	11	14	15
by penalty	0	1	1	3	4	0	2	4	2	3
Total Offensive Plays	72	78	61	79	87	72	69	89	59	74
Total Yards Gained	577	635	594	287	537	379	457	466	384	504
Average Yards/Play	8.0	8.1	9.7	3.6	6.2	5.3	6.6	5.2	6.5	6.8
Plays Rushing	47	48	33	42	44	43	32	55	21	43
Yards Rushing	267	348	276	102	195	179	248	247	130	170
Rushing Touchdowns	4	2	3	0	3	3	2	3	1	1
Yards Passing	310	287	318	185	342	200	209	219	254	334
Pass Attempts	25	30	28	37	43	29	37	34	38	31
Pass Completions	17	23	21	25	28	17	16	21	22	22
Passes Had Intercepted	0	1	0	1	1	0	1	0	2	0
Passing Touchdowns	2	4	5	1	1	3	1	1	2	3
Kickoff Return Yards	73	0	0	69	3	30	0	0	27	23
Punt Return Yards	0	0	9	0	0	5	7	2	0	6
Punts-Average	4-37.5	2-48.5	4-44.2	6-38.5	1-38.0	5-39.4	5-42.0	6-47.5	6-38.3	4-38.5
Fumbles-Lost	1-1	0-0	0-0	3-3	1-0	0-0	2-2	2-2	2-1	1-0
Penalties-Yards	8-65	3-19	10-98	9-60	3-20	8-83	10-75	7-58	9-99	8-64
3rd Down Conversions	9 of 15	8 of 13	4 of 9	6 of 16	11 of 19	5 of 15	4 of 14	6 of 19	5 of 12	8 of 16
4th Down Conversions	0 of 0	1 of 3	0 of 0	1 of 3	2 of 2	4 of 4	2 of 5	2 of 4	0 of 0	0 of 0
Possession Time	32:04	27:56	21:34	38:26	28:36	31:24	21:49	38:11	19:54	40:06



INDIVIDUAL OFFENSIVE GAME-BY-GAME

RUSHING G	GAME-BY-GA												
Name	SC	ASU	MINN	PITT	SYR	MIAMI	VIRGINIA	GA TECH	CAMPBELL	DUKE	CLEM	NCSU	
B. Brooks	15/103/0	DNP	11/25/1	8/12/0	6/25/1	5/15/0	3/7/0	8/56/1	10/64/0	1/4/0	2/4/0	2/3/0	
Hampton	16/37/2	26/234/3	13/46/1	18/66/1	15/78/0	24/197/1	19/112/0	29/153/2	15/144/2	31/169/1	19/178/2	9/28/0	
Maye	4/25/0	11/57/1	13/34/0	10/3/2	14/55/1	10/10/0	6/17/1	10/58/1	3/-5/0	12/22/2	10/67/0	9/106/1	
	CAREER, MC							SEACON.	& CAREER, LC				
Player	CAREER, IVIC	2023	G TAKUS		areer			2023	& CAREER, LU	INGEST KUN	Career		
3. Brooks			uth Carolina		.24 at NC Sta	ate 2021			uth Carolina			th Carolina, 2021	
lampton		234 vs. Ap			34 vs. App S			29 vs. South Carolina 68 vs. App State			63 vs. South Carolina, 2021 68 vs. App State, 2023		
Maye		106 at NC			.06 at NC Sta			56 at NC			56 at NC S		
ind ye		200 00 100	otate	-				50 41 10	otate		50 4110 5		
	AME-BY-GA		tions-Attem	pts-Intercep	tions-Yards-	Touchdowns	Long Play)						
)pponent s. South C	arolina	Maye 24-32-2-2	60-2-27										
pp State	aronnd	24-32-2-2											
Ainnesota		29-40-2-4											
t Pittsburg	σh	22-30-0-2											
vracuse	o''	33-47-0-4											
/iami		17-33-0-2											
irginia		24-48-1-3											
t Georgia	Tech	17-25-0-3											
ampbell		16-23-0-2											
uke		28-43-1-3											
t Clemson	1	16-36-1-2											
t NC State		22-38-2-2											
	04 DEED										-		
	CAREER, MC		G YARDS		Career				& CAREER, LO	NGEST PAS			
Player	CAREER, MC	2023			Career 448 at Wa	ke Forest. 20	22	2023	-	NGEST PAS	Career	Dame. 2022	
Player	CAREER, MC					ke Forest, 20	22	2023	& CAREER, LC	NGEST PAS	Career	Dame, 2022	
Player Maye RECEIVING	GAME-BY-G	2023 442 vs. Syr AME (Recep	racuse ptions/Yards,		448 at Wa Is)			2023 77 vs. Syr	acuse, 2023		Career 80 vs. Notre		
layer Aaye ECEIVING lame	GAME-BY-G SC	2023 442 vs. Syr AME (Recep ASU	racuse ptions/Yards, MINN	PITT	448 at Wa is) SYR	MIAMI	VIRGINIA	2023 77 vs. Syr	acuse, 2023	DUKE	Career 80 vs. Notre	NCSU	
layer Aaye ECEIVING lame iopenhaver	GAME-BY-G SC 3/52/1	2023 442 vs. Syn GAME (Recep ASU 0/0/0	racuse otions/Yards, <u>MINN</u> 0/0/0	PITT 2/53/0	448 at Wa ns) <u>SYR</u> 1/1/1	MIAMI 2/35/0	VIRGINIA 0/0/0	2023 77 vs. Syn GA TECH 1/22/0	acuse, 2023 CAMPBELL 1/25/1	DUKE 1/9/0	Career 80 vs. Notre CLEM 2/18/0	NCSU 5/64/1	
layer 1aye ECEIVING ame openhaver ampton	GAME-BY-G SC 3/52/1 0/0/0	2023 442 vs. Syn AME (Recept ASU 0/0/0 1/10/0	racuse ptions/Yards, <u>MINN</u> 0/0/0 2/21/0	PITT 2/53/0 2/22/0	448 at Wa s) <u>SYR</u> 1/1/1 3/25/0	MIAMI 2/35/0 2/20/1	VIRGINIA 0/0/0 1/18/0	2023 77 vs. Syn GA TECH 1/22/0 4/41/0	CAMPBELL 1/25/1 1/-1/0	DUKE 1/9/0 8/47/0	Career 80 vs. Notre CLEM 2/18/0 0/0/0	NCSU 5/64/1 2/11/0	
layer laye ECEIVING ame openhaver ampton J. Jones	GAME-BY-G SC 3/52/1 0/0/0 2/24/0	2023 442 vs. Syn AME (Recept ASU 0/0/0 1/10/0 5/91/0	racuse btions/Yards , <u>MINN</u> 0/0/0 2/21/0 3/64/0	PITT 2/53/0 2/22/0 6/117/0	448 at Wa s) <u>SYR</u> 1/1/1 3/25/0 2/22/0	MIAMI 2/35/0 2/20/1 2/54/0	VIRGINIA 0/0/0 1/18/0 5/45/0	2023 77 vs. Syn GA TECH 1/22/0 4/41/0 3/39/0	CAMPBELL 1/25/1 1/-1/0 3/43/1	DUKE 1/9/0 8/47/0 2/37/0	Career 80 vs. Notre CLEM 2/18/0 0/0/0 5/60/1	NCSU 5/64/1 2/11/0 4/62/0	
layer laye ECEIVING ame openhaver ampton J. Jones IcCollum	GAME-BY-G SC 3/52/1 0/0/0 2/24/0 DNP	2023 442 vs. Syn AME (Recept ASU 0/0/0 1/10/0 5/91/0 1/8/0	racuse ptions/Yards, MINN 0/0/0 2/21/0 3/64/0 15/165/1	PITT 2/53/0 2/22/0 6/117/0 5/47/0	448 at Wa s) <u>SYR</u> 1/1/1 3/25/0 2/22/0 7/135/0	MIAMI 2/35/0 2/20/1 2/54/0 3/19/0	VIRGINIA 0/0/0 1/18/0 5/45/0 2/11/0	2023 77 vs. Syn GA TECH 1/22/0 4/41/0 3/39/0 1/2/0	CAMPBELL 1/25/1 1/-1/0 3/43/1 DNP	DUKE 1/9/0 8/47/0 2/37/0 2/9/0	Career 80 vs. Notre CLEM 2/18/0 0/0/0 5/60/1 3/32/0	NCSU 5/64/1 2/11/0 4/62/0 DNP	
Layer Aaye ECEIVING Lame openhaver lampton J. Jones AcCollum Aorales	GAME-BY-G SC 3/52/1 0/0/0 2/24/0 DNP 3/46/0	2023 442 vs. Syn AME (Recep ASU 0/0/0 1/10/0 5/91/0 1/8/0 0/0/0	racuse btions/Yards , MINN 0/0/0 2/21/0 3/64/0 15/165/1 2/64/0	PITT 2/53/0 2/22/0 6/117/0 5/47/0 1/13/0	448 at Wa s) <u>SYR</u> 1/1/1 3/25/0 2/22/0 7/135/0 2/16/0	MIAMI 2/35/0 2/20/1 2/54/0 3/19/0 0/0/0	VIRGINIA 0/0/0 1/18/0 5/45/0 2/11/0 0/0/0	2023 77 vs. Syn GA TECH 1/22/0 4/41/0 3/39/0 1/2/0 1/6/0	CAMPBELL 1/25/1 1/-1/0 3/43/1 DNP 2/13/0	DUKE 1/9/0 8/47/0 2/37/0 2/9/0 0/0/0	Career 80 vs. Notre 2/18/0 0/0/0 5/60/1 3/32/0 0/0/0	NCSU 5/64/1 2/11/0 4/62/0 DNP 0/0/0	
Tayer Aaye ECCEIVING Iame openhaver Iampton J. Jones AcCollum Aorales Iesbit	GAME-BY-G SC 3/52/1 0/0/0 2/24/0 DNP 3/46/0 3/22/0	2023 442 vs. Syn AME (Recep ASU 0/0/0 1/10/0 5/91/0 1/8/0 0/0/0 1/9/0	racuse ptions/Yards, MINN 0/0/0 2/21/0 3/64/0 15/165/1 2/64/0 4/46/1	PITT 2/53/0 2/22/0 6/117/0 5/47/0 1/13/0 2/11/0	448 at Wa sy 1/1/1 3/25/0 2/22/0 7/135/0 2/16/0 5/79/1	MIAMI 2/35/0 2/20/1 2/54/0 3/19/0 0/0/0 2/13/0	VIRGINIA 0/0/0 1/18/0 5/45/0 2/11/0 0/0/0 3/93/1	2023 77 vs. Syn GA TECH 1/22/0 4/41/0 3/39/0 1/2/0 1/6/0 3/89/1	CAMPBELL 1/25/1 1/-1/0 3/43/1 DNP 2/13/0 6/78/0	DUKE 1/9/0 8/47/0 2/37/0 2/9/0 0/0/0 7/68/1	Career 80 vs. Notre 2/18/0 0/0/0 5/60/1 3/32/0 0/0/0 2/29/0	NCSU 5/64/1 2/11/0 4/62/0 DNP 0/0/0 3/48/0	
layer Aaye ECEIVING lame openhaver lampton J. Jones AcCollum Aorales lesbit aysour	GAME-BY-G SC 3/52/1 0/0/0 2/24/0 DNP 3/46/0	2023 442 vs. Syn AME (Recep ASU 0/0/0 1/10/0 5/91/0 1/8/0 0/0/0	racuse ptions/Yards, <u>MINN</u> 0/0/0 2/21/0 3/64/0 15/165/1 2/64/0 4/46/1 1/4/0	PITT 2/53/0 2/22/0 6/117/0 5/47/0 1/13/0	448 at Wa s) SYR 1/1/1 3/25/0 2/22/0 7/135/0 2/16/0 5/79/1 3/100/1	MIAMI 2/35/0 2/20/1 2/54/0 3/19/0 0/0/0 2/13/0 DNP	VIRGINIA 0/0/0 1/18/0 5/45/0 2/11/0 0/0/0 3/93/1 DNP	2023 77 vs. Syn 1/22/0 4/41/0 3/39/0 1/2/0 1/6/0 3/89/1 DNP	CAMPBELL 1/25/1 1/-1/0 3/43/1 DNP 2/13/0 6/78/0 DNP	DUKE 1/9/0 8/47/0 2/37/0 2/9/0 0/0/0 7/68/1 DNP	Career 80 vs. Notre 2/18/0 0/0/0 5/60/1 3/32/0 0/0/0 2/29/0 DNP	NCSU 5/64/1 2/11/0 4/62/0 DNP 0/0/0 3/48/0 DNP	
Aye Aye ECEIVING Lame Copenhaver Hampton J. Jones AcCollum Aorales Lesbit Yaysour	GAME-BY-G SC 3/52/1 0/0/0 2/24/0 DNP 3/46/0 3/22/0 7/66/1	2023 442 vs. Syn AME (Recep ASU 0/0/0 1/10/0 5/91/0 1/8/0 0/0/0 1/9/0 8/73/0	racuse ptions/Yards, MINN 0/0/0 2/21/0 3/64/0 15/165/1 2/64/0 4/46/1	PITT 2/53/0 2/22/0 6/117/0 5/47/0 1/13/0 2/11/0 3/39/1	448 at Wa sy 1/1/1 3/25/0 2/22/0 7/135/0 2/16/0 5/79/1	MIAMI 2/35/0 2/20/1 2/54/0 3/19/0 0/0/0 2/13/0	VIRGINIA 0/0/0 1/18/0 5/45/0 2/11/0 0/0/0 3/93/1	2023 77 vs. Syn GA TECH 1/22/0 4/41/0 3/39/0 1/2/0 1/6/0 3/89/1	CAMPBELL 1/25/1 1/-1/0 3/43/1 DNP 2/13/0 6/78/0	DUKE 1/9/0 8/47/0 2/37/0 2/9/0 0/0/0 7/68/1	Career 80 vs. Notre 2/18/0 0/0/0 5/60/1 3/32/0 0/0/0 2/29/0	NCSU 5/64/1 2/11/0 4/62/0 DNP 0/0/0 3/48/0	
Player Maye RECEIVING Vame Copenhaver Jampton J. Jones VicCollum Vorales VicCollum Vorales VicSollum Valker SEASON &	GAME-BY-G SC 3/52/1 0/0/0 2/24/0 DNP 3/46/0 3/22/0 7/66/1 DNP	2023 442 vs. Syn SAME (Recept ASU 0/0/0 1/10/0 5/91/0 1/8/0 0/0/0 1/9/0 8/73/0 DNP	racuse ptions/Yards, <u>MINN</u> 0/0/0 2/21/0 3/64/0 15/165/1 2/64/0 4/46/1 1/4/0	PITT 2/53/0 2/22/0 6/117/0 5/47/0 1/13/0 2/11/0 3/39/1 DNP	448 at Wa sy 1/1/1 3/25/0 2/22/0 7/135/0 2/16/0 5/79/1 3/100/1 6/43/0 HEEL)	MIAMI 2/35/0 2/20/1 2/54/0 3/19/0 0/0/0 2/13/0 DNP	VIRGINIA 0/0/0 1/18/0 5/45/0 2/11/0 0/0/0 3/93/1 DNP	2023 77 vs. Syn GA TECH 1/22/0 4/41/0 3/39/0 1/2/0 1/6/0 3/89/1 DNP 3/76/0 SE/	CAMPBELL 1/25/1 1/-1/0 3/43/1 DNP 2/13/0 6/78/0 DNP 2/41/2 ASON & CARI	DUKE 1/9/0 8/47/0 2/37/0 2/9/0 0/0/0 7/68/1 DNP 7/162/0	Career 80 vs. Notree 2/18/0 0/0/0 5/60/1 3/32/0 0/0/0 2/29/0 DNP 4/70/0 ST CATCH (/	NCSU 5/64/1 2/11/0 4/62/0 DNP 0/0/0 3/48/0 DNP 2/29/0 AS A TAR HEEL)	
layer Aaye CECEIVING Iame openhaver lampton J. Jones AcCollum Aorales lesbit aysour Valker EASON & layer	GAME-BY-G SC 3/52/1 0/0/0 2/24/0 DNP 3/46/0 3/22/0 7/66/1 DNP	2023 442 vs. Syn AME (Recep ASU 0/0/0 1/10/0 5/91/0 1/8/0 0/0/0 1/9/0 8/73/0 DNP COST RECEIN 2023	racuse btions/Yards, MINN 0/0/0 2/21/0 3/64/0 15/165/1 2/64/0 4/46/1 1/4/0 DNP VING YARDS	PITT 2/53/0 2/22/0 6/117/0 5/47/0 1/13/0 2/11/0 3/39/1 DNP	448 at Wa s) SYR 1/1/1 3/25/0 2/22/0 7/135/0 2/16/0 5/79/1 3/100/1 6/43/0 HEEL) Career	MIAMI 2/35/0 2/20/1 2/54/0 3/19/0 0/0/0 2/13/0 DNP 6/132/3	VIRGINIA 0/0/0 1/18/0 5/45/0 2/11/0 0/0/0 3/93/1 DNP 11/146/1	2023 77 vs. Syn GA TECH 1/22/0 4/41/0 3/39/0 1/2/0 1/2/0 1/2/0 3/89/1 DNP 3/76/0 SE/ 202	CAMPBELL 1/25/1 1/-1/0 3/43/1 DNP 2/13/0 6/78/0 DNP 2/41/2 ASON & CARI	DUKE 1/9/0 8/47/0 2/37/0 2/9/0 0/0/0 7/68/1 DNP 7/162/0 EER, LONGE	Career 80 vs. Notre 2/18/0 0/0/0 5/60/1 3/32/0 0/0/0 2/29/0 DNP 4/70/0 ST CATCH (A Ca	NCSU 5/64/1 2/11/0 4/62/0 DNP 0/0/0 3/48/0 DNP 2/29/0 AS A TAR HEEL)	
Hayer Aaye CECEIVING Lame Copenhaver Lampton J. Jones AcCollum Aorales Lesbit Lesbit Valker Valker EASON & Layer Hackwell	GAME-BY-G SC 3/52/1 0/0/0 2/24/0 DNP 3/46/0 3/22/0 7/66/1 DNP	2023 442 vs. Syn AME (Recept ASU 0/0/0 1/10/0 5/91/0 1/8/0 0/0/0 1/9/0 8/73/0 DNP COST RECEIN 2023 38 vs. Min	racuse btions/Yards, MINN 0/0/0 2/21/0 3/64/0 15/165/1 2/64/0 4/46/1 1/4/0 DNP VING YARDS mesota	PITT 2/53/0 2/22/0 6/117/0 5/47/0 1/13/0 2/11/0 3/39/1 DNP	448 at Wa s) SYR 1/1/1 3/25/0 2/22/0 7/135/0 2/16/0 5/79/1 3/100/1 6/43/0 HEEL) Career 54 vs. Geor	MIAMI 2/35/0 2/20/1 2/54/0 3/19/0 0/0/0 2/13/0 DNP 6/132/3 gia Tech, 202	VIRGINIA 0/0/0 1/18/0 5/45/0 2/11/0 0/0/0 3/93/1 DNP 11/146/1	2023 77 vs. Syn GA TECH 1/22/0 4/41/0 3/39/0 1/2/0 1/2/0 1/6/0 3/89/1 DNP 3/76/0 SE4 202 38	CAMPBELL 1/25/1 1/-1/0 3/43/1 DNP 2/13/0 6/78/0 DNP 2/41/2 ASON & CARI 3 vs. Minnesota	DUKE 1/9/0 8/47/0 2/37/0 2/9/0 0/0/0 7/68/1 DNP 7/162/0 EER, LONGE	Career 80 vs. Notree 2/18/0 0/0/0 5/60/1 3/32/0 0/0/0 2/29/0 DNP 4/70/0 st catch (a Catalogical and a construction of the second se	NCSU 5/64/1 2/11/0 4/62/0 DNP 0/0/0 3/48/0 DNP 2/29/0 AS A TAR HEEL) treer 8 vs. Minnesota, 2023	
layer Aaye ECELVING lame openhaver lampton J. Jones AcCollum Aorales lesbit aysour Valker EASON & layer lackwell rooks	GAME-BY-G SC 3/52/1 0/0/0 2/24/0 DNP 3/46/0 3/22/0 7/66/1 DNP cCAREER, M	2023 442 vs. Syn AME (Recept ASU 0/0/0 1/10/0 5/91/0 1/8/0 0/0/0 1/9/0 8/73/0 DNP COST RECEIN 2023 38 vs. Min 40 at NC S	racuse otions/Yards, MINN 0/0/0 2/21/0 3/64/0 15/165/1 2/64/0 4/46/1 1/4/0 DNP VING YARDS mesota itate	PITT 2/53/0 2/22/0 6/117/0 5/47/0 1/13/0 2/11/0 3/39/1 DNP	448 at Wa sym 1/1/1 3/25/0 2/22/0 7/135/0 2/22/0 7/135/0 2/16/0 5/79/1 3/100/1 6/43/0 HEEL) Career 54 vs. Geor 40 at NC St	MIAMI 2/35/0 2/20/1 2/54/0 3/19/0 0/0/0 2/13/0 DNP 6/132/3 gia Tech, 202 ate, 2023	VIRGINIA 0/0/0 1/18/0 5/45/0 2/11/0 0/0/0 3/93/1 DNP 11/146/1	2023 77 vs. Syn 1/22/0 4/41/0 3/39/0 1/2/0 1/6/0 3/89/1 DNP 3/76/0 SE/ 202 38 12	CAMPBELL 1/25/1 1/-1/0 3/43/1 DNP 2/13/0 6/78/0 DNP 2/41/2 ASON & CARI 23 vs. Minnesota	DUKE 1/9/0 8/47/0 2/37/0 2/9/0 0/0/0 7/68/1 DNP 7/162/0 EER, LONGE	Career 80 vs. Notree 2/18/0 0/0/0 5/60/1 3/32/0 0/0/0 2/29/0 DNP 4/70/0 ST CATCH (<i>i</i> Ca 38 12	NCSU 5/64/1 2/11/0 4/62/0 DNP 0/0/0 3/48/0 DNP 2/29/0 AS A TAR HEEL) irreer S vs. Minnesota, 2023 2 vs. Minnesota, 2023	
layer Aaye ECELVING lame openhaver lampton J. Jones AcCollum Aorales lesbit aysour Valker EASON & layer lackwell rooks	GAME-BY-G SC 3/52/1 0/0/0 2/24/0 DNP 3/46/0 3/22/0 7/66/1 DNP cCAREER, M	2023 442 vs. Syn AME (Recept ASU 0/0/0 1/10/0 5/91/0 1/8/0 0/0/0 1/9/0 8/73/0 DNP COST RECEIN 2023 38 vs. Min	racuse otions/Yards, MINN 0/0/0 2/21/0 3/64/0 15/165/1 2/64/0 4/46/1 1/4/0 DNP VING YARDS mesota itate	PITT 2/53/0 2/22/0 6/117/0 5/47/0 1/13/0 2/11/0 3/39/1 DNP	448 at Wa sym 1/1/1 3/25/0 2/22/0 7/135/0 2/22/0 7/135/0 2/16/0 5/79/1 3/100/1 6/43/0 HEEL) Career 54 vs. Geor 40 at NC St	MIAMI 2/35/0 2/20/1 2/54/0 3/19/0 0/0/0 2/13/0 DNP 6/132/3 gia Tech, 202 ate, 2023 gia State, 202	VIRGINIA 0/0/0 1/18/0 5/45/0 2/11/0 0/0/0 3/93/1 DNP 11/146/1	2023 77 vs. Syn 1/22/0 4/41/0 3/39/0 1/2/0 1/6/0 3/89/1 DNP 3/76/0 SE/ 202 38 12	CAMPBELL 1/25/1 1/-1/0 3/43/1 DNP 2/13/0 6/78/0 DNP 2/41/2 ASON & CARI 3 vs. Minnesota	DUKE 1/9/0 8/47/0 2/37/0 2/9/0 0/0/0 7/68/1 DNP 7/162/0 EER, LONGE	Career 80 vs. Notree 2/18/0 0/0/0 5/60/1 3/32/0 0/0/0 2/29/0 DNP 4/70/0 ST CATCH (<i>i</i> Ca 38 12	NCSU 5/64/1 2/11/0 4/62/0 DNP 0/0/0 3/48/0 DNP 2/29/0 AS A TAR HEEL) treer 8 vs. Minnesota, 2023	
layer Aaye ECELVING lame lapenhaver lampton J. Jones AcCollum Aorales lesbit aysour Valker EASON & layer lackwell rooks	GAME-BY-G SC 3/52/1 0/0/0 2/24/0 DNP 3/46/0 3/22/0 7/66/1 DNP cCAREER, M	2023 442 vs. Syn AME (Recept ASU 0/0/0 1/10/0 5/91/0 1/8/0 0/0/0 1/9/0 8/73/0 DNP COST RECEIN 2023 38 vs. Min 40 at NC S	racuse ptions/Yards, MINN 0/0/0 2/21/0 3/64/0 15/165/1 2/64/0 4/46/1 1/4/0 DNP VING YARDS mesota itate itate	PITT 2/53/0 2/22/0 6/117/0 5/47/0 1/13/0 2/11/0 3/39/1 DNP	448 at Wa sy <u>SyR</u> 1/1/1 3/25/0 2/22/0 7/135/0 2/16/0 5/79/1 3/100/1 6/43/0 HEEL) <u>Career</u> 54 vs. Geor 40 at NC St 64 at Georg	MIAMI 2/35/0 2/20/1 2/54/0 3/19/0 0/0/0 2/13/0 DNP 6/132/3 gia Tech, 202 ate, 2023 gia State, 202 ate, 2023	VIRGINIA 0/0/0 1/18/0 5/45/0 2/11/0 0/0/0 3/93/1 DNP 11/146/1	2023 77 vs. Syn GA TECH 1/22/0 4/41/0 3/39/0 1/2/0 1/6/0 3/89/1 DNP 3/76/0 SE/ 202 38 12 40	CAMPBELL 1/25/1 1/-1/0 3/43/1 DNP 2/13/0 6/78/0 DNP 2/41/2 ASON & CARI 23 vs. Minnesota	DUKE 1/9/0 8/47/0 2/37/0 2/9/0 0/0/0 7/68/1 DNP 7/162/0 EER, LONGE	Career 80 vs. Notres 2/18/0 0/0/0 5/60/1 3/32/0 0/0/0 2/29/0 DNP 4/70/0 ST CATCH (, Ca 38 12 47	NCSU 5/64/1 2/11/0 4/62/0 DNP 0/0/0 3/48/0 DNP 2/29/0 AS A TAR HEEL) irreer S vs. Minnesota, 2023 2 vs. Minnesota, 2023	
layer Aaye Aaye Copenhaver lampton J. Jones AcCollum Aorales lesbit aysour Valker EASON & lackwell rooks iopenhave lampton	GAME-BY-G SC 3/52/1 0/0/0 2/24/0 DNP 3/46/0 3/22/0 7/66/1 DNP cCAREER, M	2023 442 vs. Syn AME (Recept ASU 0/0/0 1/10/0 5/91/0 1/8/0 0/0/0 1/9/0 8/73/0 DNP COST RECEIN 2023 38 vs. Min 40 at NC S 64 at NC S	racuse MINN 0/0/0 2/21/0 3/64/0 15/165/1 2/64/0 4/46/1 1/4/0 DNP VING YARDS mesota itate itate	PITT 2/53/0 2/22/0 6/117/0 5/47/0 1/13/0 2/11/0 3/39/1 DNP	448 at Wa sy 1/1/1 3/25/0 2/22/0 7/135/0 2/16/0 5/79/1 3/100/1 6/43/0 HEEL) Career 54 vs. Geor 40 at NC St 64 at Georg 64 at NC St	MIAMI 2/35/0 2/20/1 2/54/0 3/19/0 0/0/0 2/13/0 DNP 6/132/3 gia Tech, 202 ate, 2023 gia State, 202 ate, 2023 e, 2023	VIRGINIA 0/0/0 1/18/0 5/45/0 2/11/0 0/0/0 3/93/1 DNP 11/146/1	2023 77 vs. Syn GA TECH 1/22/0 4/41/0 3/39/0 1/2/0 1/6/0 3/89/1 DNP 3/76/0 SE/ 202 38 12 40 29	CAMPBELL 1/25/1 1/-1/0 3/43/1 DNP 2/13/0 6/78/0 DNP 2/41/2 ASON & CARI 23 vs. Minnesota at Pittsburgh	DUKE 1/9/0 8/47/0 2/37/0 2/9/0 0/0/0 7/68/1 DNP 7/162/0 EER, LONGE	Career 80 vs. Notree 2/18/0 0/0/0 5/60/1 3/32/0 0/0/0 2/29/0 DNP 4/70/0 ST CATCH (A Ca 38 12 47 25	NCSU 5/64/1 2/11/0 4/62/0 DNP 0/0/0 3/48/0 DNP 2/29/0 AS A TAR HEEL) Inter S vs. Minnesota, 2023 vs. Minnesota, 2023 va. Georgia State, 2022	
layer laye ECEIVING ame openhaver ampton J. Jones 1cCollum lorales esbit aysour /alker EASON & layer lackwell rooks openhave ampton . Hood	GAME-BY-G SC 3/52/1 0/0/0 2/24/0 DNP 3/46/0 3/22/0 7/66/1 DNP cCAREER, M	2023 442 vs. Syn SAME (Recept ASU 0/0/0 1/10/0 5/91/0 1/8/0 0/0/0 1/9/0 8/73/0 DNP COST RECEIN 2023 38 vs. Min 40 at NC S 64 at NC S	racuse btions/Yards, MINN 0/0/0 2/21/0 3/64/0 15/165/1 2/64/0 4/46/1 1/4/0 DNP VING YARDS mesota tate tate tate tate tate tate	PITT 2/53/0 2/22/0 6/117/0 5/47/0 1/13/0 2/11/0 3/39/1 DNP	448 at Wa s) SYR 1/1/1 3/25/0 2/22/0 7/135/0 2/16/0 5/79/1 3/100/1 6/43/0 HEEL) Career 54 vs. Geor 40 at NC St 64 at Georg 64 at NC St 47 vs. Duke 22 at App S	MIAMI 2/35/0 2/20/1 2/54/0 3/19/0 0/0/0 2/13/0 DNP 6/132/3 gia Tech, 202 ate, 2023 gia State, 202 ate, 2023 e, 2023	VIRGINIA 0/0/0 1/18/0 5/45/0 2/11/0 0/0/0 3/93/1 DNP 11/146/1	2023 77 vs. Syn GA TECH 1/22/0 4/41/0 3/39/0 1/2/0 1/2/0 1/2/0 3/89/1 DNP 3/76/0 SEA 202 38 12 40 29 9 v	CAMPBELL 1/25/1 1/-1/0 3/43/1 DNP 2/13/0 6/78/0 DNP 2/41/2 ASON & CARL 3 vs. Minnesota at Pittsburgh at Georgia Te	DUKE 1/9/0 8/47/0 2/37/0 2/9/0 0/0/0 7/68/1 DNP 7/162/0 EER, LONGE	Career 80 vs. Notre 2/18/0 0/0/0 5/60/1 3/32/0 0/0/0 2/29/0 DNP 4/70/0 ST CATCH (Ca 38 12 47 22 22	NCSU 5/64/1 2/11/0 4/62/0 DNP 0/0/0 3/48/0 DNP 2/29/0 AS A TAR HEEL) treer Sys. Minnesota, 2023 V s. Minnesota, 2023 V at Georgia State, 2022 D at Georgia Tech, 2023	
Mayer Aaye Aaye Aape Aape Accollum Aorales Accollum Aorales Acsollum Aorales Assour Valker Backwell Brooks Copenhave Blackwell Brooks Copenhave Blackwell Anger Blackwell Anger	GAME-BY-G SC 3/52/1 0/0/0 2/24/0 DNP 3/46/0 3/22/0 7/66/1 DNP cCAREER, M	2023 442 vs. Syn AME (Recept ASU 0/0/0 1/10/0 5/91/0 1/8/0 0/0/0 1/9/0 8/73/0 DNP 00ST RECEIN 2023 38 vs. Min 40 at NC S 64 at NC S 47 vs. Duk 9 vs. Synac	racuse btions/Yards, MINN 0/0/0 2/21/0 3/64/0 15/165/1 2/64/0 1/4/0 DNP VING YARDS mesota itate itate itate itate susse susse	PITT 2/53/0 2/22/0 6/117/0 5/47/0 1/13/0 2/11/0 3/39/1 DNP	448 at Wa s) SYR 1/1/1 3/25/0 2/22/0 7/135/0 2/16/0 5/79/1 3/100/1 6/43/0 HEEL) Career 54 vs. Geor 40 at NC St 64 at Georg 64 at NC St 47 vs. Duke 22 at App S	MIAMI 2/35/0 2/20/1 2/54/0 3/19/0 0/0/0 2/13/0 DNP 6/132/3 gia Tech, 202 ate, 2023 ate, 2023 ate, 2023 itate, 2022 burgh, 2023	VIRGINIA 0/0/0 1/18/0 5/45/0 2/11/0 0/0/0 3/93/1 DNP 11/146/1	2023 77 vs. Syn 1/22/0 4/41/0 3/39/0 1/2/0 1/6/0 3/89/1 DNP 3/76/0 SE/ 202 38 12 40 29 9 v 57	CAMPBELL 1/25/1 1/25/1 1/-1/0 3/43/1 DNP 2/13/0 6/78/0 DNP 2/41/2 ASON & CARI 2/41/2 ASON & CARI 2/3 vs. Minnesota at Pittsburgh at Georgia Te s. Syracuse	DUKE 1/9/0 8/47/0 2/37/0 2/9/0 0/0/0 7/68/1 DNP 7/162/0 EER, LONGE	Career 80 vs. Notree 2/18/0 0/0/0 5/60/1 3/32/0 0/0/0 2/29/0 DNP 4/70/0 ST CATCH (<i>J</i> 22 38 12 47 25 22 74	NCSU 5/64/1 2/11/0 4/62/0 DNP 0/0/0 3/48/0 DNP 2/29/0 AS A TAR HEEL) Irreer 8 vs. Minnesota, 2023 v . Minnesota, 2023 v at Georgia State, 2022 D at Georgia Tech, 2023 2 at App State, 2022	
Mayer Aaye Aaye Aaye Aaye Aaye Aaye Aorales AcCollum Aorales AcSollum Aorales Assbit Paysour Valker Backwell Brooks Copenhave Hampton C. Hood J. Jones AcCollum	GAME-BY-G SC 3/52/1 0/0/0 2/24/0 DNP 3/46/0 3/22/0 7/66/1 DNP cCAREER, M	2023 442 vs. Syn AME (Recept ASU 0/0/0 1/10/0 5/91/0 1/8/0 0/0/0 1/9/0 8/73/0 DNP COST RECEIN 2023 38 vs. Min 40 at NC S 64 at NC S 47 vs. Duk 9 vs. Syrac 117 at Pitt	racuse btions/Yards, MINN 0/0/0 2/21/0 3/64/0 15/165/1 2/64/0 4/46/1 1/4/0 DNP VING YARDS itate itate itate itate itate itate itate itate itate itate itate	PITT 2/53/0 2/22/0 6/117/0 5/47/0 1/13/0 2/11/0 3/39/1 DNP	448 at Wa sy SYR 1/1/1 3/25/0 2/22/0 7/135/0 2/22/0 7/135/0 2/16/0 5/79/1 3/100/1 6/43/0 HEEL) Career 54 vs. Geor 40 at NC St 64 at Georg 64 at NC St 64 at Georg 64 at NC St 47 vs. Duke 22 at App S 117 at Pitts 165 vs. Min	MIAMI 2/35/0 2/20/1 2/54/0 3/19/0 0/0/0 2/13/0 DNP 6/132/3 gia Tech, 202 ate, 2023 ate, 2023 ate, 2023 itate, 2022 burgh, 2023	VIRGINIA 0/0/0 1/18/0 5/45/0 2/11/0 0/0/0 3/93/1 DNP 11/146/1 2 2	2023 77 vs. Syn 1/22/0 4/41/0 3/39/0 1/2/0 1/6/0 3/89/1 DNP 3/76/0 SE/ 202 38 38 12 40 29 9 v 57 48	CAMPBELL 1/25/1 1/-1/0 3/43/1 DNP 2/13/0 6/78/0 DNP 2/41/2 ASON & CARI 23 vs. Minnesota vs. Minnesota at Pittsburgh at Georgia Te s. Syracuse vs. App State	DUKE 1/9/0 8/47/0 2/37/0 2/9/0 0/0/0 7/68/1 DNP 7/162/0 EER, LONGE	Career 80 vs. Notree 2/18/0 0/0/0 5/60/1 3/32/0 0/0/0 2/29/0 DNP 4/70/0 ST CATCH (<i>i</i> 2/29/0 DNP 4/70/0 ST CATCH (<i>i</i> 2/29/0 2/2 2/2 2/2 2/2 2/2 2/2 2/2 2	NCSU 5/64/1 2/11/0 4/62/0 DNP 0/0/0 3/48/0 DNP 2/29/0 AS A TAR HEEL) irreer S vs. Minnesota, 2023 v s. Minnesota, 2023 v at Georgia Tech, 2023 v at Georgia Tech, 2023 v at App State, 2022 v at App State, 2022 v at Miami, 2022	
Mayer Aaye Aaye Aaye Aaye Aaye Aaye Aorales AcCollum Aorales AcSollum Aorales Assbit Paysour Valker Backwell Brooks Copenhave Hampton C. Hood J. Jones AcCollum	GAME-BY-G SC 3/52/1 0/0/0 2/24/0 DNP 3/46/0 3/22/0 7/66/1 DNP cCAREER, M	2023 442 vs. Syn AME (Recept ASU 0/0/0 1/10/0 5/91/0 1/8/0 0/0/0 1/9/0 8/73/0 DNP COST RECEIN 2023 38 vs. Min 40 at NC S 64 at NC S 47 vs. Duk 9 vs. Syrac 117 at Pitt 165 vs. Mi	racuse btions/Yards, MINN 0/0/0 2/21/0 3/64/0 15/165/1 2/64/0 4/46/1 1/4/0 DNP VING YARDS itate itate itate itate itate itate itate itate itate itate itate	PITT 2/53/0 2/22/0 6/117/0 5/47/0 1/13/0 2/11/0 3/39/1 DNP	448 at Wa sy SYR 1/1/1 3/25/0 2/22/0 7/135/0 2/22/0 7/135/0 2/16/0 5/79/1 3/100/1 6/43/0 HEEL) Career 54 vs. Geor 40 at NC St 64 at Georg 64 at NC St 64 at Georg 64 at NC St 47 vs. Duke 22 at App S 117 at Pitts 165 vs. Min	MIAMI 2/35/0 2/20/1 2/54/0 3/19/0 0/0/0 2/13/0 DNP 6/132/3 gia Tech, 202 ate, 2023 ate, 2023 ate, 2023 itate, 2024 itate, 2025 itate,	VIRGINIA 0/0/0 1/18/0 5/45/0 2/11/0 0/0/0 3/93/1 DNP 11/146/1 2 2	2023 77 vs. Syn 1/22/0 4/41/0 3/39/0 1/2/0 1/6/0 3/89/1 DNP 3/76/0 SE/ 202 38 38 12 40 29 9 v 57 48	CAMPBELL 1/25/1 1/-1/0 3/43/1 DNP 2/13/0 6/78/0 DNP 2/41/2 ASON & CARI 23 vs. Minnesota at Pittsburgh at Georgia Te s. Syracuse vs. App State vs. Syracuse	DUKE 1/9/0 8/47/0 2/37/0 2/9/0 0/0/0 7/68/1 DNP 7/162/0 EER, LONGE	Career 80 vs. Notree 2/18/0 0/0/0 5/60/1 3/32/0 0/0/0 2/29/0 DNP 4/70/0 ST CATCH (A Ca 388 12 47 22 24 47 25 24 24 25 25 25 25 25 25 25 25 25 25	NCSU 5/64/1 2/11/0 4/62/0 DNP 0/0/0 3/48/0 DNP 2/29/0 AS A TAR HEEL) Inter Vs. Minnesota, 2023 vs. Minnesota, 2023 vat Georgia State, 2022 vat Georgia Tech, 2023 vat Georgia Tech, 2023 vat App State, 2022 vat App State, 2022 vat Miami, 2022 vs. Syracuse	
Player Maye Vaye RECEIVING Vame Copenhaver tampton J. Jones VcCollum Vorales Vesbit Vaysour Valker SEASON & Player Valker Stassour Valker Valker Valker Valker Valker Valker Valker Valker Valker Jackwell Stooks Copenhave tampton C. Hood J. Jones VcCollum Vorales	GAME-BY-G SC 3/52/1 0/0/0 2/24/0 DNP 3/46/0 3/22/0 7/66/1 DNP cCAREER, M	2023 442 vs. Syn AME (Recept ASU 0/0/0 1/10/0 5/91/0 1/8/0 0/0/0 1/9/0 8/73/0 DNP COST RECEIN 2023 38 vs. Min 40 at NC S 64 at NC S 47 vs. Duk 9 vs. Syrac 117 at Pitt 165 vs. Mi	racuse bions/Yards, MINN 0/0/0 2/21/0 3/64/0 15/165/1 2/64/0 4/46/1 1/4/0 DNP VING YARDS ving YARDS intesota itate itate itate itate itate itate itate itate itate itate itate itate itate	PITT 2/53/0 2/22/0 6/117/0 5/47/0 1/13/0 2/11/0 3/39/1 DNP	448 at Wa sy SYR 1/1/1 3/25/0 2/22/0 7/135/0 2/22/0 7/135/0 2/16/0 5/79/1 3/100/1 6/43/0 HEEL) Career 54 vs. Geor 40 at NC St 64 at Georg 64 at NC St 64 at Georg 64 at NC St 47 vs. Duke 22 at App S 117 at Pitts 165 vs. Min	MIAMI 2/35/0 2/20/1 2/54/0 3/19/0 0/0/0 2/13/0 DNP 6/132/3 gia Tech, 202 ate, 2023 ate, 2023 ate, 2023 ate, 2023 ate, 2023 burgh, 2023 gia State, 2022 burgh, 2023 gia State, 2022	VIRGINIA 0/0/0 1/18/0 5/45/0 2/11/0 0/0/0 3/93/1 DNP 11/146/1 2 2	2023 77 vs. Syn GA TECH 1/22/0 4/41/0 3/39/0 1/2/0 1/6/0 3/89/1 DNP 3/76/0 SE/ 202 38 12 40 29 9 v 57 48 55	CAMPBELL 1/25/1 1/-1/0 3/43/1 DNP 2/13/0 6/78/0 DNP 2/41/2 ASON & CARI 23 vs. Minnesota at Pittsburgh at Georgia Te s. Syracuse vs. App State vs. Syracuse	DUKE 1/9/0 8/47/0 2/37/0 2/9/0 0/0/0 7/68/1 DNP 7/162/0 EER, LONGE	Career 80 vs. Notree 2/18/0 0/0/0 5/60/1 3/32/0 0/0/0 2/29/0 DNP 4/70/0 ST CATCH (, Ca 388 12 327 47 22 22 74 48 55 55	NCSU 5/64/1 2/11/0 4/62/0 DNP 0/0/0 3/48/0 DNP 2/29/0 AS A TAR HEEL) Inter vs. Minnesota, 2023 vs. Minnesota, 2023 vs. Minnesota, 2023 vs. Afformesota, 2023 vs. Synause vs. Synause vs. Synause	
Player Maye RECEIVING Name Copenhaver Hampton I.J. Jones McCollum Morales Necollum Vorales Nesbit Paysour Walker	GAME-BY-G SC 3/52/1 0/0/0 2/24/0 DNP 3/46/0 3/22/0 7/66/1 DNP cCAREER, M	2023 442 vs. Syn SAME (Recept ASU 0/0/0 1/10/0 5/91/0 1/8/0 0/0/0 1/9/0 8/73/0 DNP 00ST RECEIV 2023 38 vs. Min 40 at NC S 64 at NC S 47 vs. Duk 9 vs. Syrac 117 at Pitt 165 vs. Min 64 vs. Min	racuse btions/Yards, MINN 0/0/0 2/21/0 3/64/0 15/165/1 2/64/0 4/46/1 1/4/0 DNP VING YARDS vinesota itate	PITT 2/53/0 2/22/0 6/117/0 5/47/0 1/13/0 2/11/0 3/39/1 DNP	448 at Wa sy SYR 1/1/1 3/25/0 2/22/0 7/135/0 2/16/0 5/79/1 3/100/1 6/43/0 HEEL) Career 54 vs. Geor 40 at NC St 64 at Georg 64 at NC St 47 vs. Duke 22 at App S 117 at Pitts 165 vs. Min 71 at Georg 98 vs. Virgin	MIAMI 2/35/0 2/20/1 2/54/0 3/19/0 0/0/0 2/13/0 DNP 6/132/3 gia Tech, 202 ate, 2023 ate, 2023 ate, 2023 ate, 2023 ate, 2023 burgh, 2023 gia State, 2022 burgh, 2023 gia State, 2022	VIRGINIA 0/0/0 1/18/0 5/45/0 2/11/0 0/0/0 3/93/1 DNP 11/146/1 2 2	2023 77 vs. Syn GA TECH 1/22/0 4/41/0 3/39/0 1/2/0 1/2/0 3/89/1 DNP 3/76/0 SE/ 202 38 12 40 29 9 v 57 48 55 62	CAMPBELL 1/25/1 1/-1/0 3/43/1 DNP 2/13/0 6/78/0 DNP 2/41/2 ASON & CARI 23 vs. Minnesota vs. Minnesota t Georgia Te. s. Syracuse vs. App State vs. Syracuse vs. Minnesota	DUKE 1/9/0 8/47/0 2/37/0 2/9/0 0/0/0 7/68/1 DNP 7/162/0 EER, LONGE	Career 80 vs. Notre 2/18/0 0/0/0 5/60/1 3/32/0 0/0/0 2/29/0 DNP 4/70/0 ST CATCH (Ca 38 12 47 29 22 74 48 55 62	NCSU 5/64/1 2/11/0 4/62/0 DNP 0/0/0 3/48/0 DNP 2/29/0 AS A TAR HEEL) Inter Sys. Minnesota, 2023 va. Minnesota, 2023 va. Georgia State, 2022 at Georgia Tech, 2023 at Georgia Tech, 2023 at Georgia State, 2022 at Miami, 2022 at Miami, 2022 at Miami, 2022 at Georgia State, 2022 at Georgia State, 2023 at Georgia State, 2022 bys. Syracuse bys. Syracuse bys. Minnesota, 2023	

INDIVIDUAL DEFENSIVE GAME-BY-GAME

Solo-Assists-Total-T								
	SC	ASU	MINN	PITT	SU	MIA	UVA	
D. Allen	0-1-1-0-0	0-0-0-0	0-0-0-0	0-0-0-0	1-0-1-0-0	DNP	0-0-0-0	
vl. Allen	2-0-2-0-0	4-2-6-0-0	1-0-1-0-0	2-0-2-0-0	2-1-3-0-0	5-1-6-0-0	2-1-3-0-0	
Atkinson	1-1-2-1.5-1.5	2-0-2-0-0	0-0-0-0	0-1-1-0-0	0-0-0-0	1-2-3-0.5-0.5	2-1-3-1-1	
Biggers	2-3-5-0-0	6-2-8-0-0	2-2-4-0-0	1-1-2-0-0	2-1-3-1-0	1-0-1-0-0	2-2-4-0-0	
Campbell	1-0-1-0-0	0-0-0-0	0-1-1-0-0	1-0-1-0-0	1-0-1-0-0	DNP	0-0-0-0	
Don Chapman	3-3-6-1-0	5-3-8-1-0	3-1-4-0-0	2-0-2-0-0	3-2-5-0-0	0-2-2-0-0	2-0-2-0-0	
Chatman	0-0-0-0	0-0-0-0	0-0-0-0	1-0-1-0-0	2-0-2-0-0	DNP	1-1-2-0-0	
Echols	5-1-6-0-0	6-3-9-1-0	7-2-9-0-0	2-5-7-1.5-0	2-2-4-0-0	3-2-5-0-0	7-5-12-0-0	
Evans	2-0-2-1-1	3-3-6-0.5-0	1-0-1-0-0	0-3-3-0-0	0-1-1-0-0	2-0-2-0-0	0-2-2-0-0	
Fox	1-2-3-1.5-1	0-0-0-0	0-1-1-0-0	0-0-0-0-0	1-1-2-0-0	1-0-1-0-0	1-1-2-0-0	
Gainer	2-0-2-2-2	0-0-0-0	1-1-2-0-0	0-3-3-0-0	0-0-0-0	4-0-4-1-0	2-1-3-0-0	
Gray	3-6-9-1.5-1.5	7-4-11-1-0	4-3-7-0-0	1-6-7-1-0	6-2-8-1-1	7-3-10-1-0	11-7-18-1.5-0	
Hardy	0-0-0-0-0	0-0-0-0	0-0-0-0	3-0-3-0-0	1-0-1-0-0	1-1-2-0-0	2-1-3-0-0	
Hester	1-2-3-0-0	0-0-0-0	0-0-0-0	2-0-2-0-0	DNP	0-4-4-0-0	5-3-8-0-0	
Holloway	4-0-4-1-0	2-0-2-0-0	1-0-1-0-0	2-1-3-0.5-0	2-1-3-0-0	2-0-2-0-0	1-0-1-0-0	
Huzzie	5-3-8-1-0	3-2-5-0-0	1-2-3-0-0	0-1-1-0-0	2-1-3-0-0	3-0-3-0-0	6-0-6-0-0	
D.J. Jones	1-0-1-0-0	1-2-3-0.5-0	0-0-0-0-0	0-0-0-0	0-0-0-0-0	0-1-1-0-0	0-0-0-0	
ane	0-0-0-0	0-0-0-0	0-0-0-0	4-2-6-0-0	0-0-0-0-0	2-0-2-0-0	6-1-7-1-0	
Nurphy	1-0-1-0-0	2-0-2-0-0	0-1-1-0-0	1-1-2-0-0	3-2-5-1-0	1-2-3-1-0	0-2-2-0.5-0	
Ritzie	0-0-0-0	0-2-2-0-0	2-2-4-0-0	0-1-1-0-0	0-0-0-0-0	3-0-3-0-0	1-1-2-0-0	
Rucker	6-2-8-5.5-2	2-1-3-0-0	0-2-2-0-0	5-2-7-2-2	1-2-3-0-0	4-2-6-2.5-2.5	3-3-6-1-1	
Shaw	0-0-0-0-0	0-1-1-0-0	1-2-3-0-0	0-0-0-0-0	1-2-3-0-0	DNP	0-0-0-0	
	GT	CAMP	DUKE	CLEM	NCSU			
D. Allen	0-0-0-0	1-0-1-0-0	0-0-0-0	0-0-0-0-0	0-0-0-0-0			
M. Allen	7-2-9-0-0	2-1-3-0-0	3-0-3-0-0	2-2-4-0.5-0	3-2-5-0-0			
Atkinson	1-1-2-0-0	1-2-3-0.5-0.5	0-0-0-0	1-0-1-0-0	2-2-4-1-0			
Biggers			4-2-6-0-0	4-4-8-0-0	2-1-3-0-0			
	3-2-5-0-0	4-1-5-0-0	4-2-0-0-0	4-4-0-0-0	2-1-3-0-0			
	3-2-5-0-0 0-0-0-0	<u>4-1-5-0-0</u> 2-1-3-1-1	0-0-0-0	1-0-1-0-0	2-1-3-0-0			
Campbell								
Campbell Don Chapman	0-0-0-0	2-1-3-1-1	0-0-0-0	1-0-1-0-0	2-0-2-0-0			
Campbell Don Chapman Chatman	0-0-0-0 4-2-6-0-0 2-0-2-0-0	2-1-3-1-1 4-0-4-0-0	0-0-0-0 6-0-6-1-1	1-0-1-0-0 5-4-9-0-0	2-0-2-0-0 4-2-6-1.5-0			
Campbell Don Chapman Chatman Echols	0-0-0-0 4-2-6-0-0	2-1-3-1-1 4-0-4-0-0 3-0-3-0-0	0-0-0-0 6-0-6-1-1 2-0-2-0-0	1-0-1-0-0 5-4-9-0-0 1-1-2-0.5-0	2-0-2-0-0 4-2-6-1.5-0 2-0-2-0-0			
Campbell Don Chapman Chatman Echols Evans	0-0-0-0 4-2-6-0-0 2-0-2-0-0 8-1-9-1-0	2-1-3-1-1 4-0-4-0-0 3-0-3-0-0 5-4-9-1-0	0-0-0-0 6-0-6-1-1 2-0-2-0-0 2-5-7-0.5-0	1-0-1-0-0 5-4-9-0-0 1-1-2-0.5-0 5-1-6-0-0	2-0-2-0-0 4-2-6-1.5-0 2-0-2-0-0 3-5-8-0.5-0			
Campbell Don Chapman Chatman Echols Evans Fox	0-0-0-0 4-2-6-0-0 2-0-2-0-0 8-1-9-1-0 3-1-4-1-0	2-1-3-1-1 4-0-4-0-0 3-0-3-0-0 5-4-9-1-0 3-0-3-1-1	0-0-0-0-0 6-0-6-1-1 2-0-2-0-0 2-5-7-0.5-0 2-3-5-0.5-0	1-0-1-0-0 5-4-9-0-0 1-1-2-0.5-0 5-1-6-0-0 1-2-3-0-0	2-0-2-0-0 4-2-6-1.5-0 2-0-2-0-0 3-5-8-0.5-0 0-0-0-0-0			
Campbell Don Chapman Chatman Echols Evans Tox Gax Gainer	0-0-0-0 4-2-6-0-0 2-0-2-0-0 8-1-9-1-0 3-1-4-1-0 1-0-1-0-0 1-0-1-0-0	2-1-3-1-1 4-0-4-0-0 3-0-3-0-0 5-4-9-1-0 3-0-3-1-1 0-0-0-0-0 0-2-2-0-0	0-0-0-0 6-0-6-1-1 2-0-2-0-0 2-5-7-0.5-0 2-3-5-0.5-0 1-0-1-0-0 1-0-1-1-0	1-0-1-0-0 5-4-9-0-0 1-1-2-0.5-0 5-1-6-0-0 1-2-3-0-0 0-0-0-0-0 3-1-4-1-0	2-0-2-0-0 4-2-6-1.5-0 2-0-2-0-0 3-5-8-0.5-0 0-0-0-0-0 0-2-2-0-0 0-2-2-1-0.5			
Campbell Don Chapman Chatman Echols Evans Tox Sainer Gray	$\begin{array}{c} 0.0 \cdot 0 \cdot 0 \cdot 0 \\ 4 \cdot 2 \cdot 6 \cdot 0 \cdot 0 \\ 2 \cdot 0 \cdot 2 \cdot 0 \cdot 0 \\ 8 \cdot 1 \cdot 9 \cdot 1 \cdot 0 \\ 3 \cdot 1 \cdot 4 \cdot 1 \cdot 0 \\ 1 \cdot 0 \cdot 1 \cdot 0 \cdot 0 \\ 1 \cdot 0 \cdot 1 \cdot 0 \cdot 0 \\ 3 \cdot 3 \cdot 6 \cdot 0 \cdot 0 \end{array}$	2-1-3-1-1 4-0-4-0-0 3-0-3-0-0 5-4-9-1-0 3-0-3-1-1 0-0-0-0-0 0-2-2-0-0 7-2-9-3-2	0-0-0-0 6-0-6-1-1 2-0-2-0-0 2-5-7-0.5-0 2-3-5-0.5-0 1-0-1-0-0 1-0-1-1-0 5-6-11-0-0	$\begin{array}{c} 1\text{-}0\text{-}1\text{-}0\text{-}0\\ 5\text{-}4\text{-}9\text{-}0\text{-}0\\ 1\text{-}1\text{-}2\text{-}0\text{-}5\text{-}0\\ 5\text{-}1\text{-}6\text{-}0\text{-}0\\ 1\text{-}2\text{-}3\text{-}0\text{-}0\\ 0\text{-}0\text{-}0\text{-}0\\ 0\text{-}0\text{-}0\text{-}0\\ 3\text{-}1\text{-}4\text{-}1\text{-}0\\ 4\text{-}4\text{-}8\text{-}0\text{-}0\end{array}$	2-0-2-0-0 4-2-6-1.5-0 2-0-2-0-0 3-5-8-0.5-0 0-0-0-0-0 0-2-2-0-0 0-2-2-0-0 0-2-2-1-0.5 6-11-17-1-0.5			
Campbell Don Chapman Chatman Echols Evans Tox Gainer Gray Hardy	$\begin{array}{c} 0.0 \cdot 0 \cdot 0 \cdot 0 \\ 4 \cdot 2 \cdot 6 \cdot 0 \cdot 0 \\ 2 \cdot 0 \cdot 2 \cdot 0 \cdot 0 \\ 8 \cdot 1 \cdot 9 \cdot 1 \cdot 0 \\ 3 \cdot 1 \cdot 4 \cdot 1 \cdot 0 \\ 1 \cdot 0 \cdot 1 \cdot 0 \cdot 0 \\ 1 \cdot 0 \cdot 1 \cdot 0 \cdot 0 \\ 1 \cdot 0 \cdot 1 \cdot 0 \cdot 0 \\ 3 \cdot 3 \cdot 6 \cdot 0 \cdot 0 \\ 1 \cdot 2 \cdot 3 \cdot 0 \cdot 0 \end{array}$	$\begin{array}{c} 2 \\ -1 \\ -3 \\ -1 \\ -1 \\ -1 \\ -1 \\ -1 \\ -1$	$\begin{array}{c} 0\mbox{-}0\mbox{-}0\mbox{-}0\mbox{-}0\mbox{-}0\mbox{-}0\mbox{-}0\mbox{-}1\mbox{-}2\mbox{-}0\mbox{-}2\mbox{-}0\mbox{-}2\mbox{-}0\mbox{-}2\mbox{-}0\mbox{-}2\mbox{-}0\mbox{-}0\mbox{-}1\mbox{-}0\mbox{-}0\mbox{-}1\mbox{-}0\mbox{-}0\mbox{-}1\mbox{-}0\mbox{-}1\mbox{-}0\mbox{-}1\mbox{-}0\mbox{-}1\mbox{-}0\mbox{-}1\mbox{-}0\mbox{-}1\mbox{-}0\mbox{-}1\mbox{-}0\mbox{-}1\mbox{-}0\mbox{-}1\mbox{-}0\mbox{-}1\mbox{-}0\mbox{-}1\mbox{-}0\mbox{-}1\mbox{-}0\mbox{-}1\mbox{-}0\mbox{-}1\mbox{-}0\mbox{-}1\mbox{-}0\mbox{-}1\mbox{-}1\mbox{-}0\mbox{-}1\mbox{-}1\mbox{-}0\mbox{-}1\mbo$	$\begin{array}{c} 1 \hbox{-}0 \hbox{-}1 \hbox{-}0 \hbox{-}0 \\ 5 \hbox{-}4 \hbox{-}9 \hbox{-}0 \hbox{-}0 \\ 1 \hbox{-}1 \hbox{-}2 \hbox{-}0 \hbox{-}0 \\ 5 \hbox{-}1 \hbox{-}6 \hbox{-}0 \hbox{-}0 \\ 1 \hbox{-}2 \hbox{-}3 \hbox{-}0 \hbox{-}0 \\ 0 \hbox{-}0 \hbox{-}0 \hbox{-}0 \\ 0 \hbox{-}0 \hbox{-}0 \hbox{-}0 \\ 3 \hbox{-}1 \hbox{-}4 \hbox{-}1 \hbox{-}0 \\ 4 \hbox{-}4 \hbox{-}8 \hbox{-}0 \\ 3 \hbox{-}2 \hbox{-}5 \hbox{-}1 \hbox{-}0 \end{array}$	2-0-2-0-0 4-2-6-1.5-0 2-0-2-0-0 3-5-8-0.5-0 0-0-0-0-0 0-2-2-0-0 0-2-2-1-0.5 6-11-17-1-0.5 0-0-0-0-0			
Campbell Don Chapman Chatman Echols Evans Fox Gainer Gray Hardy Hester	$\begin{array}{c} 0.0 \cdot 0 \cdot 0 \cdot 0 \\ 4 \cdot 2 \cdot 6 \cdot 0 \cdot 0 \\ 2 \cdot 0 \cdot 2 \cdot 0 \cdot 0 \\ 8 \cdot 1 \cdot 9 \cdot 1 \cdot 0 \\ 3 \cdot 1 \cdot 4 \cdot 1 \cdot 0 \\ 1 \cdot 0 \cdot 1 \cdot 0 \cdot 0 \\ 1 \cdot 0 \cdot 1 \cdot 0 \cdot 0 \\ 1 \cdot 0 \cdot 1 \cdot 0 \cdot 0 \\ 3 \cdot 3 \cdot 6 \cdot 0 \cdot 0 \\ 1 \cdot 2 \cdot 3 \cdot 0 \cdot 0 \\ 1 \cdot 1 \cdot 2 \cdot 0 \cdot 0 \end{array}$	$\begin{array}{c} 2 \\ -1 \\ -3 \\ -1 \\ -1 \\ -1 \\ -1 \\ -1 \\ -1$	$\begin{array}{c} 0{\text{-}}0{\text{-}}0{\text{-}}0{\text{-}}0{\text{-}}0{\text{-}}0{\text{-}}0{\text{-}}1{\text{-}}1{\text{-}}2{\text{-}}2{\text{-}}2{\text{-}}0{\text{-}}2{\text{-}}5{\text{-}}0{\text{-}}2{\text{-}}5{\text{-}}0{\text{-}}5{\text{-}}0{\text{-}}2{\text{-}}3{\text{-}}5{\text{-}}0{\text{-}}5{\text{-}}0{\text{-}}1{\text{-}}0{\text{-}}1{\text{-}}0{\text{-}}1{\text{-}}0{\text{-}}1{\text{-}}0{\text{-}}1{\text{-}}0{\text{-}}0{\text{-}}1{\text{-}}0{\text{-}}0{\text{-}}1{\text{-}}0{\text{-}}0{\text{-}}1{\text{-}}0{\text{-}}0{\text{-}}1{\text{-}}0{\text{-}}0{\text{-}}1{\text{-}}0{\text{-}}0{\text{-}}1{\text{-}}0{\text{-}}0{\text{-}}1{\text{-}}0{\text{-}}0{\text{-}}0{\text{-}}1{\text{-}}0{\text{-}}0{\text{-}}0{\text{-}}1{\text{-}}0{\text{-}}0{\text{-}}0{\text{-}}1{\text{-}}0{\text{-}}0{\text{-}}0{\text{-}}1{\text{-}}0{\text{-}}0{\text{-}}0{\text{-}}1{\text{-}}0{\text{-}}0{\text{-}}0{\text{-}}1{\text{-}}0{\text{-}}0{\text{-}}0{\text{-}}1{\text{-}}0{\text{-}}0{\text{-}}0{\text{-}}1{\text{-}}0{\text{-}}0{\text{-}}0{\text{-}}1{\text{-}}0{\text{-}}0{\text{-}}1{\text{-}}0{\text{-}}0{\text{-}}1{\text{-}}0{\text{-}}0{\text{-}}1{\text{-}}0{\text{-}}0{\text{-}}1{\text{-}}0{\text{-}}0{\text{-}}1{\text{-}}0{\text{-}}0{\text{-}}1{\text{-}}0{\text{-}}0{\text{-}}1{\text{-}}0{\text{-}}0{\text{-}}1{\text{-}}0{\text{-}}0{\text{-}}1{\text{-}}0{\text{-}}0{\text{-}}1{\text{-}}0{\text{-}}0{\text{-}}1{0{-}}1{0{-}}1{0{-}1{-}0{-}1{0{-}}1{$	$\begin{array}{c} 1 \hbox{-} 0 \hbox{-} 1 \hbox{-} 0 \hbox{-} 1 \hbox{-} 0 \hbox{-} 0 \\ 5 \hbox{-} 4 \hbox{-} 9 \hbox{-} 0 \hbox{-} 0 \\ 5 \hbox{-} 1 \hbox{-} 6 \hbox{-} 0 \hbox{-} 1 \hbox{-} 2 \hbox{-} 3 \hbox{-} 0 \\ 0 \hbox{-} 0 \hbox{-} 0 \hbox{-} 0 \hbox{-} 0 \\ 0 \hbox{-} 0 \hbox{-} 0 \hbox{-} 0 \\ 3 \hbox{-} 1 \hbox{-} 4 \hbox{-} 1 \hbox{-} 0 \\ 4 \hbox{-} 8 \hbox{-} 0 \hbox{-} 0 \\ 3 \hbox{-} 2 \hbox{-} 5 \hbox{-} 1 0 \\ 1 \hbox{-} 3 \hbox{-} 4 \hbox{-} 0 0 \end{array}$	$\begin{array}{c} 2\text{-}0\text{-}2\text{-}0\text{-}0\\ 4\text{-}2\text{-}6\text{-}1.5\text{-}0\\ 2\text{-}0\text{-}2\text{-}0\text{-}0\\ 3\text{-}5\text{-}8\text{-}0.5\text{-}0\\ 0\text{-}0\text{-}0\text{-}0\\ 0\text{-}2\text{-}2\text{-}0\\ 0\text{-}2\text{-}2\text{-}0\\ 0\text{-}2\text{-}2\text{-}10.5\\ 6\text{-}11\text{-}17\text{-}1\text{-}0.5\\ 0\text{-}0\text{-}0\text{-}0\\ 0\text{-}3\text{-}3\text{-}00 \end{array}$			
Campbell Don Chapman Chatman Echols Evans Gans Gray Gray Hardy Hester Holloway	$\begin{array}{c} 0.0 \cdot 0 \cdot 0 \cdot 0 \\ 4 \cdot 2 \cdot 6 \cdot 0 \cdot 0 \\ 2 \cdot 0 \cdot 2 \cdot 0 \cdot 0 \\ 8 \cdot 1 \cdot 9 \cdot 1 \cdot 0 \\ 3 \cdot 1 \cdot 4 \cdot 1 \cdot 0 \\ 1 \cdot 0 \cdot 1 \cdot 0 \cdot 0 \\ 1 \cdot 0 \cdot 1 \cdot 0 \cdot 0 \\ 3 \cdot 3 \cdot 6 \cdot 0 \cdot 0 \\ 1 \cdot 2 \cdot 3 \cdot 0 \cdot 0 \\ 1 \cdot 2 \cdot 3 \cdot 0 \cdot 0 \\ 1 \cdot 1 \cdot 2 \cdot 0 \cdot 0 \\ 1 \cdot 0 \cdot 1 \cdot 0 \cdot 0 \end{array}$	2-1-3-1-1 4-0-4-0-0 3-0-3-0-0 5-4-9-1-0 3-0-3-1-1 0-0-0-0-0 0-2-2-0-0 7-2-9-3-2 3-0-3-0-0 1-2-3-0-0 DNP	0-0-0-0 6-0-6-1-1 2-0-2-0-0 2-5-7-0.5-0 2-3-5-0.5-0 1-0-1-0-0 1-0-1-1-0 5-6-11-0-0 0-1-1-0-0 1-0-1-0-0 DNP	$\begin{array}{c} 1 \hbox{-} 0 \hbox{-} 1 \hbox{-} 0 \hbox{-} 1 \hbox{-} 0 \hbox{-} 0 \\ 5 \hbox{-} 4 \hbox{-} 9 \hbox{-} 0 0 \\ 1 \hbox{-} 1 \hbox{-} 2 \hbox{-} 0 \hbox{-} 0 \\ 5 \hbox{-} 1 \hbox{-} 6 \hbox{-} 0 0 \\ 1 \hbox{-} 2 \hbox{-} 3 \hbox{-} 0 0 \\ 0 \hbox{-} 0 \hbox{-} 0 \hbox{-} 0 \\ 3 \hbox{-} 1 \hbox{-} 4 \hbox{-} 1 \hbox{-} 0 \\ 4 \hbox{-} 4 \hbox{-} 8 \hbox{-} 0 0 \\ 3 \hbox{-} 2 \hbox{-} 5 \hbox{-} 1 0 \\ 1 \hbox{-} 3 \hbox{-} 4 \hbox{-} 0 0 \\ 1 \hbox{-} 0 \hbox{-} 1 \hbox{-} 0 0 \end{array}$	2-0-2-0-0 4-2-6-1.5-0 2-0-2-0-0 3-5-8-0.5-0 0-0-0-0-0 0-2-2-0-0 0-2-2-1-0.5 6-11-17-1-0.5 0-0-0-0-0 0-3-3-0-0 0-1-1-0-0			
Campbell Don Chapman Chatman Cchols Evans Tox Sainer Gray Hardy Hardy Hester Holloway Huzzie	$\begin{array}{c} 0.0 \cdot 0 \cdot 0 \cdot 0 \\ 4 \cdot 2 \cdot 6 \cdot 0 \cdot 0 \\ 2 \cdot 0 \cdot 2 \cdot 0 \cdot 0 \\ 8 \cdot 1 \cdot 9 \cdot 1 \cdot 0 \\ 3 \cdot 1 \cdot 4 \cdot 1 \cdot 0 \\ 1 \cdot 0 \cdot 1 \cdot 0 \cdot 0 \\ 1 \cdot 0 \cdot 1 \cdot 0 \cdot 0 \\ 3 \cdot 3 \cdot 6 \cdot 0 \cdot 0 \\ 1 \cdot 2 \cdot 3 \cdot 0 \cdot 0 \\ 1 \cdot 1 \cdot 2 \cdot 0 \cdot 0 \\ 1 \cdot 1 \cdot 2 \cdot 0 \cdot 0 \\ 1 \cdot 0 \cdot 1 \cdot 0 \cdot 0 \\ 4 \cdot 1 \cdot 5 \cdot 0 \cdot 0 \end{array}$	2-1-3-1-1 4-0-4-0-0 3-0-30-0 5-4-9-1-0 3-0-3-1-1 0-0-0-0-0 0-2-2-0-0 7-2-9-3-2 3-0-3-0-0 1-2-3-0-0 DNP 3-0-3-0-0	0-0-0-0-0 6-0-6-1-1 2-0-2-0-0 2-5-7-0.5-0 2-3-5-0.5-0 1-0-1-0-0 1-0-1-1-0 5-6-11-0-0 0-1-1-0-0 DNP 2-2-4-0-0	$\begin{array}{c} 1 \cdot 0 \cdot 1 \cdot 0 \cdot 0 \\ 5 \cdot 4 \cdot 9 \cdot 0 \cdot 0 \\ 1 \cdot 1 \cdot 2 \cdot 0 \cdot 5 \cdot 0 \\ 5 \cdot 1 \cdot 6 \cdot 0 \cdot 0 \\ 1 \cdot 2 \cdot 3 \cdot 0 \cdot 0 \\ 0 \cdot 0 \cdot 0 \cdot 0 \cdot 0 \\ 0 \cdot 0 \cdot 0$	2-0-2-0-0 4-2-6-1.5-0 2-0-2-0-0 3-5-8-0.5-0 0-0-0-0-0 0-2-2-0-0 0-2-2-1-0.5 6-11-17-1-0.5 0-0-0-0-0 0-3-3-0-0 0-1-1-0-0 DNP			
Campbell Don Chapman Chatman Echols Evans Fox Gainer Gray Hardy Hester Holloway Huzzie D.J. Jones	$\begin{array}{c} 0.0 \cdot 0 \cdot 0 \cdot 0 \\ 4 \cdot 2 \cdot 6 \cdot 0 \cdot 0 \\ 2 \cdot 0 \cdot 2 \cdot 0 \cdot 0 \\ 8 \cdot 1 \cdot 9 \cdot 1 \cdot 0 \\ 3 \cdot 1 \cdot 4 \cdot 1 \cdot 0 \\ 1 \cdot 0 \cdot 1 \cdot 0 \cdot 0 \\ 1 \cdot 0 \cdot 1 \cdot 0 \cdot 0 \\ 3 \cdot 3 \cdot 6 \cdot 0 \cdot 0 \\ 1 \cdot 2 \cdot 3 \cdot 0 \cdot 0 \\ 1 \cdot 1 \cdot 2 \cdot 0 \cdot 0 \\ 1 \cdot 1 \cdot 2 \cdot 0 \cdot 0 \\ 1 \cdot 0 \cdot 1 \cdot 0 \cdot 0 \\ 1 \cdot 0 \cdot 1 \cdot 0 \cdot 0 \\ 4 \cdot 1 \cdot 5 \cdot 0 \cdot 0 \\ 0 \cdot 0 \cdot 0 \cdot 0 \cdot 0 \end{array}$	2-1-3-1-1 4-0-4-0-0 3-0-3-0-0 5-4-9-1-0 3-0-3-1-1 0-0-0-0-0 0-2-2-0-0 7-2-9-3-2 3-0-3-0-0 1-2-3-0-0 DNP 3-0-3-0-0 2-0-2-0-0	0-0-0-0 6-0-6-1-1 2-0-2-00 2-5-7-0.5-0 2-3-5-0.5-0 1-0-1-0-0 1-0-1-0-0 0-1-1-0-0 0-1-1-0-0 DNP 2-2-4-0-0 0-0-0-0	$\begin{array}{c} 1 \hbox{-} 0 \hbox{-} 1 \hbox{-} 0 \hbox{-} 1 \hbox{-} 0 \hbox{-} 0 \\ 5 \hbox{-} 4 \hbox{-} 9 \hbox{-} 0 0 \\ 1 \hbox{-} 1 \hbox{-} 2 \hbox{-} 0 \hbox{-} 0 \\ 5 \hbox{-} 1 \hbox{-} 6 \hbox{-} 0 0 \\ 1 \hbox{-} 2 \hbox{-} 3 \hbox{-} 0 0 \\ 0 \hbox{-} 0 \hbox{-} 0 \hbox{-} 0 \\ 0 \hbox{-} 0 \hbox{-} 0 \hbox{-} 0 \\ 3 \hbox{-} 1 \hbox{-} 4 \hbox{-} 1 \hbox{-} 0 \\ 4 \hbox{-} 4 \hbox{-} 8 \hbox{-} 0 \\ 3 \hbox{-} 2 \hbox{-} 5 \hbox{-} 1 \hbox{-} 0 \\ 1 \hbox{-} 3 \hbox{-} 4 \hbox{-} 0 \\ 1 \hbox{-} 3 \hbox{-} 4 \hbox{-} 0 \\ 1 \hbox{-} 0 \hbox{-} 1 \hbox{-} 0 0 \\ 1 \hbox{-} 0 \hbox{-} 1 \hbox{-} 0 0 \\ 2 \hbox{-} 0 \hbox{-} 2 \hbox{-} 0 \end{array}$	2-0-2-0-0 4-2-6-1.5-0 2-0-2-0-0 3-5-8-0.5-0 0-2-2-0-0 0-2-2-0-0 0-2-2-1-0.5 6-11-17-1-0.5 0-0-0-0-0 0-3-3-0-0 0-1-1-0-0 DNP 6-0-6-0-0			
Campbell Don Chapman Chatman Echols Evans Fox Gainer Gray Hardy Hester Holloway Huzzie D.J. Jones Lane	$\begin{array}{c} 0.0 \cdot 0 \cdot 0 \cdot 0 \\ \hline 0.0 \cdot 0 \cdot 0 \\ \hline 4 \cdot 2 \cdot 6 \cdot 0 \cdot 0 \\ \hline 2 \cdot 0 \cdot 2 \cdot 0 \cdot 0 \\ \hline 8 \cdot 1 \cdot 9 \cdot 1 \cdot 0 \\ \hline 3 \cdot 1 \cdot 4 \cdot 1 \cdot 0 \\ \hline 1 \cdot 0 \cdot 1 \cdot 0 \cdot 0 \\ \hline 1 \cdot 0 \cdot 1 \cdot 0 \cdot 0 \\ \hline 1 \cdot 0 \cdot 1 \cdot 0 \cdot 0 \\ \hline 1 \cdot 0 \cdot 1 \cdot 0 \cdot 0 \\ \hline 1 \cdot 0 \cdot 1 \cdot 0 \cdot 0 \\ \hline 1 \cdot 2 \cdot 3 \cdot 0 \cdot 0 \\ \hline 1 \cdot 1 \cdot 2 \cdot 0 \cdot 0 \\ \hline 1 \cdot 1 \cdot 2 \cdot 0 \cdot 0 \\ \hline 1 \cdot 1 \cdot 2 \cdot 0 \cdot 0 \\ \hline 1 \cdot 1 \cdot 5 \cdot 0 \cdot 0 \\ \hline 0 \cdot 0 \cdot 0 \cdot 0 \\ \hline 4 \cdot 1 \cdot 5 \cdot 0 \cdot 0 \\ \hline \end{array}$	2-1-3-1-1 4-0-4-0-0 3-0-3-0-0 5-4-9-1-0 3-0-3-1-1 0-0-0-0-0 0-2-2-0-0 7-2-9-3-2 3-0-3-0-0 1-2-3-0-0 DNP 3-0-3-0-0 2-0-2-0-0 3-3-6-0-0	0-0-0-0 6-0-6-1-1 2-0-2-0-0 2-5-7-0.5-0 2-3-5-0.5-0 1-0-1-0-0 1-0-1-1-0 5-6-11-0-0 0-1-1-0-0 1-0-1-0-0 DNP 2-2-4-0-0 0-0-0-0-0 2-1-3-0-0	$\begin{array}{c} 1 \hbox{-} 0 \hbox{-} 1 \hbox{-} 0 \hbox{-} 1 \hbox{-} 0 \hbox{-} 0 \\ 5 \hbox{-} 4 \hbox{-} 9 \hbox{-} 0 0 \\ 1 \hbox{-} 1 \hbox{-} 2 \hbox{-} 0 .5 \hbox{-} 0 \\ 5 \hbox{-} 1 \hbox{-} 6 \hbox{-} 0 0 \\ 1 \hbox{-} 2 \hbox{-} 3 \hbox{-} 0 0 \\ 0 \hbox{-} 0 \hbox{-} 0 \hbox{-} 0 \\ 3 \hbox{-} 1 \hbox{-} 4 \hbox{-} 1 \hbox{-} 0 \\ 4 \hbox{-} 4 \hbox{-} 8 \hbox{-} 0 0 \\ 3 \hbox{-} 2 \hbox{-} 5 \hbox{-} 1 0 \\ 1 \hbox{-} 3 \hbox{-} 4 \hbox{-} 0 0 \\ 1 \hbox{-} 0 \hbox{-} 1 \hbox{-} 0 0 \\ 1 \hbox{-} 0 \hbox{-} 1 \hbox{-} 0 0 \\ 1 \hbox{-} 0 \hbox{-} 1 \hbox{-} 0 0 \\ 2 \hbox{-} 0 \hbox{-} 0 \hbox{-} 0 \\ 7 \hbox{-} 1 \hbox{-} 8 \hbox{-} 2 0 \end{array}$	2-0-2-0-0 4-2-6-1.5-0 2-0-2-0-0 3-5-8-0.5-0 0-0-0-0-0 0-2-2-1-0.5 6-11-17-1-0.5 0-0-0-0 0-3-3-0-0 0-1-1-0-0 DNP 6-0-6-0-0 4-8-12-0-0			
Campbell Don Chapman Chatman Echols Evans Fox Gainer Gray Hardy Hester Holloway Huzzie D.J. Jones Lane Murphy	$\begin{array}{c} 0.0 \cdot 0 \cdot 0 \cdot 0 \\ 0.42 \cdot 6 \cdot 0 \cdot 0 \\ 2 \cdot 0 \cdot 2 \cdot 0 \cdot 0 \\ 8 \cdot 1 \cdot 9 \cdot 1 \cdot 0 \\ 3 \cdot 1 \cdot 4 \cdot 1 \cdot 0 \\ 1 \cdot 0 \cdot 1 \cdot 0 \cdot 0 \\ 1 \cdot 0 \cdot 1 \cdot 0 \cdot 0 \\ 3 \cdot 3 \cdot 6 \cdot 0 \cdot 0 \\ 1 \cdot 2 \cdot 3 \cdot 0 \cdot 0 \\ 1 \cdot 1 \cdot 2 \cdot 0 \cdot 0 \\ 1 \cdot 1 \cdot 2 \cdot 0 \cdot 0 \\ 1 \cdot 0 \cdot 1 \cdot 0 \cdot 0 \\ 1 \cdot 0 \cdot 1 \cdot 0 \cdot 0 \\ 1 \cdot 0 \cdot 1 \cdot 0 \cdot 0 \\ 0 \cdot 0 \cdot 0 \cdot 0 \\ 0 \cdot 0 \cdot 0 \cdot 0$	2-1-3-1-1 4-0-4-0-0 3-0-3-0-0 5-4-9-1-0 3-0-3-1-1 0-0-0-0-0 0-2-2-0-0 7-2-9-3-2 3-0-3-0-0 1-2-3-0-0 DNP 3-0-3-0-0 2-0-2-0-0 3-3-6-0-0 0-0-0-0	0-0-0-0-0 6-0-6-1-1 2-0-2-0-0 2-5-7-0.5-0 2-3-5-0.5-0 1-0-1-0-0 1-0-1-1-0 5-6-11-0-0 0-1-1-0-0 0-1-1-0-0 DNP 2-2-4-0-0 0-0-0-0-0 2-1-3-0-0 3-0-3-2-1	$\begin{array}{c} 1 \hbox{-} 0 \hbox{-} 1 \hbox{-} 0 \hbox{-} 1 \hbox{-} 0 \hbox{-} 0 \\ 5 \hbox{-} 4 \hbox{-} 9 \hbox{-} 0 0 \\ 1 \hbox{-} 1 \hbox{-} 2 \hbox{-} 0 \hbox{-} 0 \\ 5 \hbox{-} 1 \hbox{-} 6 \hbox{-} 0 0 \\ 1 \hbox{-} 2 \hbox{-} 3 \hbox{-} 0 0 \\ 0 \hbox{-} 0 \hbox{-} 0 \hbox{-} 0 \\ 0 \hbox{-} 0 \hbox{-} 0 0 \\ 3 \hbox{-} 1 \hbox{-} 1 \hbox{-} 1 \hbox{-} 0 \\ 4 \hbox{-} 4 \hbox{-} 8 \hbox{-} 0 0 \\ 3 \hbox{-} 2 \hbox{-} 5 \hbox{-} 1 0 \\ 1 \hbox{-} 3 \hbox{-} 4 \hbox{-} 0 \\ 1 \hbox{-} 0 \hbox{-} 1 \hbox{-} 0 0 \\ 1 \hbox{-} 0 \hbox{-} 1 \hbox{-} 0 0 \\ 1 \hbox{-} 0 \hbox{-} 1 \hbox{-} 0 0 \\ 7 \hbox{-} 1 \hbox{-} 2 \hbox{-} 0 0 \\ 1 \hbox{-} 1 \hbox{-} 2 \hbox{-} 0 \end{array}$	2-0-2-0-0 4-2-6-1.5-0 2-0-2-0-0 3-5-8-0.5-0 0-0-0-0-0 0-2-2-0-0 0-2-2-1-0.5 6-11-17-1-0.5 0-0-0-0-0 0-3-3-0-0 0-1-1-0-0 DNP 6-0-6-0-0 4-8-12-0-0 2-0-2-0-0			
Campbell Don Chapman Chatman Echols Evans Fox Gainer Gray Hardy Hester Holloway Huzzie D.J. Jones Lane	$\begin{array}{c} 0.0 \cdot 0 \cdot 0 \cdot 0 \\ \hline 0.0 \cdot 0 \cdot 0 \\ \hline 4 \cdot 2 \cdot 6 \cdot 0 \cdot 0 \\ \hline 2 \cdot 0 \cdot 2 \cdot 0 \cdot 0 \\ \hline 8 \cdot 1 \cdot 9 \cdot 1 \cdot 0 \\ \hline 3 \cdot 1 \cdot 4 \cdot 1 \cdot 0 \\ \hline 1 \cdot 0 \cdot 1 \cdot 0 \cdot 0 \\ \hline 1 \cdot 0 \cdot 1 \cdot 0 \cdot 0 \\ \hline 1 \cdot 0 \cdot 1 \cdot 0 \cdot 0 \\ \hline 1 \cdot 0 \cdot 1 \cdot 0 \cdot 0 \\ \hline 1 \cdot 0 \cdot 1 \cdot 0 \cdot 0 \\ \hline 1 \cdot 2 \cdot 3 \cdot 0 \cdot 0 \\ \hline 1 \cdot 1 \cdot 2 \cdot 0 \cdot 0 \\ \hline 1 \cdot 1 \cdot 2 \cdot 0 \cdot 0 \\ \hline 1 \cdot 1 \cdot 2 \cdot 0 \cdot 0 \\ \hline 1 \cdot 1 \cdot 5 \cdot 0 \cdot 0 \\ \hline 0 \cdot 0 \cdot 0 \cdot 0 \\ \hline 4 \cdot 1 \cdot 5 \cdot 0 \cdot 0 \\ \hline \end{array}$	2-1-3-1-1 4-0-4-0-0 3-0-3-0-0 5-4-9-1-0 3-0-3-1-1 0-0-0-0-0 0-2-2-0-0 7-2-9-3-2 3-0-3-0-0 1-2-3-0-0 DNP 3-0-3-0-0 2-0-2-0-0 3-3-6-0-0	0-0-0-0 6-0-6-1-1 2-0-2-0-0 2-5-7-0.5-0 2-3-5-0.5-0 1-0-1-0-0 1-0-1-1-0 5-6-11-0-0 0-1-1-0-0 1-0-1-0-0 DNP 2-2-4-0-0 0-0-0-0-0 2-1-3-0-0	$\begin{array}{c} 1 \hbox{-} 0 \hbox{-} 1 \hbox{-} 0 \hbox{-} 1 \hbox{-} 0 \hbox{-} 0 \\ 5 \hbox{-} 4 \hbox{-} 9 \hbox{-} 0 0 \\ 1 \hbox{-} 1 \hbox{-} 2 \hbox{-} 0 .5 \hbox{-} 0 \\ 5 \hbox{-} 1 \hbox{-} 6 \hbox{-} 0 0 \\ 1 \hbox{-} 2 \hbox{-} 3 \hbox{-} 0 0 \\ 0 \hbox{-} 0 \hbox{-} 0 \hbox{-} 0 \\ 3 \hbox{-} 1 \hbox{-} 4 \hbox{-} 1 \hbox{-} 0 \\ 4 \hbox{-} 4 \hbox{-} 8 \hbox{-} 0 0 \\ 3 \hbox{-} 2 \hbox{-} 5 \hbox{-} 1 0 \\ 1 \hbox{-} 3 \hbox{-} 4 \hbox{-} 0 0 \\ 1 \hbox{-} 0 \hbox{-} 1 \hbox{-} 0 0 \\ 1 \hbox{-} 0 \hbox{-} 1 \hbox{-} 0 0 \\ 1 \hbox{-} 0 \hbox{-} 1 \hbox{-} 0 0 \\ 2 \hbox{-} 0 \hbox{-} 0 \hbox{-} 0 \\ 7 \hbox{-} 1 \hbox{-} 8 \hbox{-} 2 0 \end{array}$	2-0-2-0-0 4-2-6-1.5-0 2-0-2-0-0 3-5-8-0.5-0 0-0-0-0-0 0-2-2-1-0.5 6-11-17-1-0.5 0-0-0-0 0-3-3-0-0 0-1-1-0-0 DNP 6-0-6-0-0 4-8-12-0-0			

STARTERS

	WR/TE	WR/TE/RB	LT	LG	С	RG	RT	TE	QB	RB	WR
vs. South Carolina	Blackwell	Paysour	Barnes	Montilus	Gaynor	Lampkin	Rolland	Morales	Maye	B. Brooks	J.J. Jones
App State	Blackwell	Copenhaver (TE)	Pounds	Lampkin	Gaynor	Barnes	Rolland	Morales	Maye	Hampton	J.J. Jones
Minnesota	Paysour	McCollum	Pounds	Montilus	Gaynor	Barnes	Rolland	Copenhaver	Maye	Hampton	J.J. Jones
at Pittsburgh	Paysour	McCollum	Pounds	Montilus	Gaynor	Barnes	Rolland	Copenhaver	Maye	Hampton	J.J. Jones
Syracuse	Paysour	McCollum	Pounds	Montilus	Gaynor	Lampkin	Rolland	Copenhaver	Maye	Hampton	J.J. Jones
Miami	Walker	Morales (TE)	Pounds	Montilus	Gaynor	Lampkin	Rolland	Copenhaver	Maye	Hampton	J.J. Jones
Virginia	Walker	Morales (TE)	Barnes	Montilus	Gaynor	Lampkin	Rolland	Copenhaver	Maye	Hampton	J.J. Jones
at Georgia Tech	Walker	McCollum	Barnes	Montilus	Gaynor	Lampkin	Rolland	Copenhaver	Maye	Hampton	J.J. Jones
Campbell	Nesbit (TE)	Morales (TE)	Barnes	Montilus	Gaynor	Lampkin	Rolland	Copenhaver	Maye	Hampton	J.J. Jones
Duke	Walker	B. Brooks (RB)	Pounds	Montilus	Gaynor	Lampkin	Rolland	Copenhaver	Maye	Hampton	J.J. Jones
at Clemson	Walker	Morales (TE)	Pounds	Montilus	Gaynor	Lampkin	Rolland	Copenhaver	Maye	Hampton	J.J. Jones
at NC State	Walker	Chapman (WR)	Pounds	Montilus	Gaynor	Lampkin	Rolland	Copenhaver	Maye	Hampton	J.J. Jones
	Power End	Nose	3 Tech	Jack	Mike LB	Will LB	СВ	Bound Saf	Field Saf	СВ	Star
vs. South Carolina	Power End Evans	Nose Hester	3 Tech Murphy	Jack Rucker	Mike LB Echols	Will LB Gray		Bound Saf Don Chapman		CB Holloway	Star Huzzie
vs. South Carolina App State							M. Allen		Biggers		
	Evans	Hester	Murphy	Rucker	Echols	Gray	M. Allen M. Allen	Don Chapman	Biggers Biggers	Holloway	Huzzie
App State	Evans Evans	Hester Hester	Murphy Murphy	Rucker Rucker	Echols Echols	Gray Gray	M. Allen M. Allen M. Allen	Don Chapman Don Chapman	Biggers Biggers Biggers	Holloway Huzzie	Huzzie D.J. Jones
App State Minnesota	Evans Evans Evans	Hester Hester Hester	Murphy Murphy Murphy	Rucker Rucker Rucker	Echols Echols Echols	Gray Gray Gray	M. Allen M. Allen M. Allen M. Allen	Don Chapman Don Chapman Don Chapman	Biggers Biggers Biggers	Holloway Huzzie Holloway	Huzzie D.J. Jones Huzzie
App State Minnesota at Pittsburgh	Evans Evans Evans Evans	Hester Hester Hester Hester	Murphy Murphy Murphy Murphy	Rucker Rucker Rucker Rucker	Echols Echols Echols Echols	Gray Gray Gray Gray	M. Allen M. Allen M. Allen M. Allen M. Allen	Don Chapman Don Chapman Don Chapman Don Chapman	Biggers Biggers Biggers Biggers Biggers	Holloway Huzzie Holloway Holloway	Huzzie D.J. Jones Huzzie Huzzie
App State Minnesota at Pittsburgh Syracuse	Evans Evans Evans Evans Evans	Hester Hester Hester Hester Fox	Murphy Murphy Murphy Murphy Murphy	Rucker Rucker Rucker Rucker Rucker	Echols Echols Echols Echols Echols	Gray Gray Gray Gray Gray	M. Allen M. Allen M. Allen M. Allen M. Allen M. Allen	Don Chapman Don Chapman Don Chapman Don Chapman Don Chapman	Biggers Biggers Biggers Biggers Biggers Biggers	Holloway Huzzie Holloway Holloway Holloway	Huzzie D.J. Jones Huzzie Huzzie Huzzie
App State Minnesota at Pittsburgh Syracuse Miami	Evans Evans Evans Evans Evans Evans	Hester Hester Hester Fox Hester	Murphy Murphy Murphy Murphy Murphy Murphy	Rucker Rucker Rucker Rucker Rucker Rucker	Echols Echols Echols Echols Echols Echols	Gray Gray Gray Gray Gray Gray	M. Allen M. Allen M. Allen M. Allen M. Allen M. Allen M. Allen	Don Chapman Don Chapman Don Chapman Don Chapman Don Chapman Don Chapman	Biggers Biggers Biggers Biggers Biggers Biggers Biggers	Holloway Huzzie Holloway Holloway Holloway	Huzzie D.J. Jones Huzzie Huzzie Huzzie Huzzie
App State Minnesota at Pittsburgh Syracuse Miami Virginia	Evans Evans Evans Evans Evans Evans Evans	Hester Hester Hester Fox Hester Hester	Murphy Murphy Murphy Murphy Murphy Murphy Murphy	Rucker Rucker Rucker Rucker Rucker Rucker Rucker	Echols Echols Echols Echols Echols Echols Echols	Gray Gray Gray Gray Gray Gray Gray	M. Allen M. Allen M. Allen M. Allen M. Allen M. Allen M. Allen M. Allen	Don Chapman Don Chapman Don Chapman Don Chapman Don Chapman Don Chapman Don Chapman	Biggers Biggers Biggers Biggers Biggers Biggers Biggers	Holloway Huzzie Holloway Holloway Holloway Holloway Holloway	Huzzie D.J. Jones Huzzie Huzzie Huzzie Huzzie Huzzie
App State Minnesota at Pittsburgh Syracuse Miami Virginia at Georgia Tech	Evans Evans Evans Evans Evans Evans Evans Evans	Hester Hester Hester Fox Hester Hester Hester	Murphy Murphy Murphy Murphy Murphy Murphy Murphy	Rucker Rucker Rucker Rucker Rucker Rucker Rucker Rucker	Echols Echols Echols Echols Echols Echols Echols Echols Echols	Gray Gray Gray Gray Gray Gray Gray Gray	M. Allen M. Allen M. Allen M. Allen M. Allen M. Allen M. Allen M. Allen M. Allen	Don Chapman Don Chapman Don Chapman Don Chapman Don Chapman Don Chapman Don Chapman	Biggers Biggers Biggers Biggers Biggers Biggers Biggers Biggers Biggers	Holloway Huzzie Holloway Holloway Holloway Holloway Chatman	Huzzie D.J. Jones Huzzie Huzzie Huzzie Huzzie Huzzie Huzzie
App State Minnesota at Pittsburgh Syracuse Miami Virginia at Georgia Tech Campbell	Evans Evans Evans Evans Evans Evans Evans Evans Evans	Hester Hester Hester Fox Hester Hester Hester Hester Hester	Murphy Murphy Murphy Murphy Murphy Murphy Murphy	Rucker Rucker Rucker Rucker Rucker Rucker Rucker Rucker Rucker	Echols Echols Echols Echols Echols Echols Echols Echols Echols Echols	Gray Gray Gray Gray Gray Gray Gray Gray	M. Allen M. Allen M. Allen M. Allen M. Allen M. Allen M. Allen M. Allen M. Allen M. Allen	Don Chapman Don Chapman Don Chapman Don Chapman Don Chapman Don Chapman Don Chapman Don Chapman	Biggers Biggers Biggers Biggers Biggers Biggers Biggers Biggers Biggers	Holloway Huzzie Holloway Holloway Holloway Holloway Chatman Chatman	Huzzie D.J. Jones Huzzie Huzzie Huzzie Huzzie Huzzie Huzzie Huzzie

2023 LONG PLAYS

CAROLINA LONG PLAYS Runs (15 yards or more)

*68 Omarion Hampton vs. App State 64 Omarion Hampton at Clemson *61 Conner Harrell vs. Campbell 60 Omarion Hampton vs. Miami 56 Drake Maye at NC State 55 Omarion Hampton at Clemson *54 Omarion Hampton vs. Campbell 31 Omarion Hampton vs. App State 30 Drake Maye at Clemson 29 British Brooks vs. South Carolina 26 Omarion Hampton at Pittsburgh 20 Tez Walker vs. Miami 19 Omarion Hampton vs. Duke 19 Omarion Hampton at Clemson 19 Omarion Hampton at NC State 18 Omarion Hampton vs. Virginia *17 by Omarion Hampton vs. App State 17 Omarion Hampton vs. Minnesota 17 Omarion Hampton vs. Syracuse 17 Ben Kiernan vs. Syracuse *17 Omarion Hampton at Georgia Tech 17 Drake Maye at Clemson 16 Omarion Hampton vs. Campbell 16 Omarion Hampton vs. Miami 16 Drake Maye vs. South Carolina 16 British Brooks vs. South Carolina 16 Drake Maye at Clemson 16 Drake Maye at NC State 15 British Brooks vs. South Carolina 15 Drake Maye at Pittsburgh 15 Omarion Hampton vs. Duke 15 Drake Maye at NC State

Passes (20 yards or more)

77 Drake Maye to Kobe Paysour vs. Syracuse *62 Drake Maye to Bryson Nesbit vs. Virginia 57 Drake Maye to J.J. Jones vs. App State *56 Drake Maye to Tez Walker vs. Miami 55 Drake Maye to Kamari Morales vs. Minnesota 52 Drake Maye to J.J. Jones at Pittsburgh 48 Drake Maye to Nate McCollum vs. Syracuse 48 Drake Maye to J.J. Jones vs. Miami 48 Drake Maye to Tez Walker vs. Duke *46 Drake Maye to Nate McCollum vs. Minnesota 46 Drake Maye to Bryson Nesbit at Georgia Tech 45 Drake Maye to Doc Chapman vs. Campbell 43 Drake Maye to Tez Walker vs. Duke 43 Drake Maye to Tez Walker vs. Duke 43 Drake Maye to Tez Walker at Clemson *41 Conner Harrell to Chris Culliver vs. Campbell 40 Drake Maye to John Copenhaver at Pittsburgh 39 Drake Maye to J.J. Jones vs. Minnesota 38 Drake Maye to Gavin Blackwell vs. Minnesota 37 Drake Maye to Gavin Blackwell vs. South Carolina 36 Drake Maye to Tez Walker at Georgia Tech *35 Drake Maye to Tychaun Chapman at Georgia Tech *34 Drake Maye to Kobe Paysour vs. South Carolina *33 Drake Maye to Tez Walker vs. Miami *33 Drake Maye to J.J. Jones at Clemson 33 Drake Maye to Ty Chapman vs. Virginia 32 Drake Maye to Nate McCollum vs. Syracuse 32 Drake Maye to Tez Walker at Georgia Tech *31 Drake Maye to Tez Walker vs. Campbell 31 Drake Maye to J.J. Jones vs. Duke 30 Drake Maye to John Copenhaver vs. Miami 30 Drake Maye to J.J. Jones at NC State 29 Drake Maye to Kobe Paysour vs. App State 29 Drake Maye to Nate McCollum at Pittsburgh 29 Drake Maye to Tez Walker vs. Virginia 29 Drake Maye to Omarion Hampton at Georgia Tech 29 Drake Maye to Bryson Nesbit at Georgia Tech 28 Drake Maye to Kamari Morales vs. South Carolina 28 Drake Maye to Bryson Nesbit vs. Syracuse 28 Drake Maye to Bryson Nesbit vs. Campbell *25 Drake Maye to John Copenhaver vs. Campbell *25 Drake Maye to Tez Walker vs. Virginia *23 Drake Maye to Bryson Nesbit vs. Syracuse 23 Drake Maye to Bryson Nesbit at NC State 22 Drake Maye to Kobe Paysour at Pittsburgh 22 Drake Maye to John Copenhaver at Georgia Tech *21 Drake Maye to J.J. Jones vs. Campbell *21 Drake Maye to Tez Walker at NC State 20 Drake Maye to John Copenhaver at NC State

OPPONENT LONG PLAYS

Runs (15 yards or more) *70 Dontae Smith at Georgia Tech 52 Haynes King at Georgia Tech 39 Hajj-Malik Williams, Campbell *33 Will Shipley at Clemson 31 Will Shipley at Clemson 29 Henry Parrish Jr., Miami 29 Jamal Haynes at Georgia Tech 28 Darius Taylor, Minnesota 23 Rodney Hammond Jr. at Pittsburgh *23 Jordan Waters, Duke 22 Cade Klubnik at Clemson 20 Phil Jurkoec at Pittsburgh 20 Tony Muskett, Virginia 19 Will Shipley at Clemson 19 KC Concepcion at NC State 19 KC Concepcion at NC State 18 Nate Noel, App State 18 Garrett Shrader, Syracuse 18 Tony Muskett, Virginia 17 Rodney Hammond Jr. at Pittsburgh 16 Darius Taylor, Minnesota 15 Spencer Rattler, South Carolina 15 Spencer Rattler, South Carolina 15 Nate Noel, App State 15 Jordan Waters, Duke

Passes (20 yards or more)

*54 Tyler Van Dyke to Brahsard Smith, Miami 45 Brennan Armstrong to KC Concepcion at NC State 43 Haynes King to Eric Singleton Jr. at Georgia Tech 43 Brennan Armstrong to KC Concepcion at NC State *42 Haynes King to Eric Singleton Jr. at Georgia Tech 40 Christian Veilleux to Konata Mumpfield at Pittsburgh 37 Spencer Rattler to Xavier Legette, South Carolina 37 Tyler Van Dyke to Jacolby George, Miami 36 Cade Klubnik to Will Shipley at Clemson *35 Tyler Van Dyke to Jacolby George, Miami *35 Haynes King to Brett Seither at Georgia Tech 34 Joey Aguilar to Dashaun Davis, App State 34 by Garrett Shrader to Umari Hatcher, Syracuse 33 Hajj-Malik Williams, Campbell 33 Spencer Rattler to Xavier Legette, South Carolina *33 Joey Aguilar to Dashaun Davis, App State 31 Cade Klubnik to Adam Randall at Clemson 30 Phil Jurkovec to Gavin Bartholomew at Pittsburgh 30 Tony Muskett to Malik Washington, Virginia *30 Grayson Loftis to Jordan Moore, Duke 29 Spencer Rattler to Xavier Legette, South Carolina 29 Phil Jurkovec to Gavin Bartholomew at Pittsburgh 26 Cade Klubnik to Adam Randall at Clemson 26 Brennan Armstrong to Porter Rooks at NC State 25 Athan Kaliakmanis to Darius Taylor, Minnesota 25 Kaliakmanis to Lemeke Brockington, Minnesota 25 Tyler Van Dyke to Brashard Smith, Miami 24 Spencer Rattler to Xavier Legette, South Carolina 24 Spencer Rattler to Luke Doty, South Carolina 24 Tyler Van Dyke to Isaiah Horton, Miami 23 Grayson Loftis to Jalon Calhoun, Duke 23 Brennan Armstrong to KC Concepcion at NC State 22 Spencer Rattler to Juju McDowell, South Carolina 22 Tony Muskett to Sackett Wood Jr., Virginia 22 Tony Muskett to Sackett Wood Jr., Virginia 21 Joey Aguilar to Dashaun Davis, App State 21 Phil Jurkovec to Konata Mumpfield at Pittsburgh 21 Grayson Loftis to Jordan Moore, Duke 21 Brennan Armstrong to Keyon Lesane at NC State 20 Spencer Rattler to Ahmarean Brown, South Carolina 20 Joey Aguilar to Kaedin Robinson, App State 20 Haynes King to Eric Singleton Jr. at Georgia Tech 20 Brennan Armstrong to Bradley Rozner at NC State *20 Brennan Armstrong to Dacari Collins at NC State

* touchdowns

SINGLE-GAME SUPERLATIVES

NORTH CAROLINA	HIGH	LOW
Points	59 vs. Campbell	20 at Clemson, at NC State
First Downs	33 vs. Syracuse	19 at Clemson
Rushing Attempts	48 vs. Syracuse	21 at NC State
Rushing Yards	319 vs. App State (2 OT)	77 at Pittsburgh
Rushing Touchdowns	5 vs. App State (2 OT)	1 vs. Syracuse, Miami, Virginia, at NC State
Passes Attempted	49 vs. Syracuse	25 at Georgia Tech
Pass Completions	33 vs. Syracuse	16 at Clemson
Had Intercepted	2 vs. South Carolina, Minnesota, at NC State	0 six times
Passing Yards	442 vs. Syracuse	208 vs. App State (2 OT)
Passing Touchdowns	5 vs. Campbell	0 vs. App State (2 OT)
Total Plays	97 vs. Syracuse	59 at NC State
Total Yards	644 vs. Syracuse	373 at Pittsburgh
Possession Time	37:16 vs. Syracuse	19:54 at NC State
Fumbles	2 at Clemson, at NC State	0 six times
Fumbles Lost	2 at Clemson	0 eight times
Turnovers By	3 at Clemson, at NC State	0 four times
Turnover Margin	+4 vs. Miami, Campbell	-3 at NC State
Penalties	14 vs. Miami	3 at Pittsburgh, vs. Duke (2 OT)
Yards Penalized	147 vs. Miami	20 vs. Duke (2 OT)
Sacks By	9 vs. South Carolina	0 vs. App State (2 OT), at Georgia Tech, at Clemson

OPPONENTS	HIGH	LOW
Points	46 at Georgia Tech	7 by Syracuse, Campbell
First Downs	30 by App State (2 OT)	11 by Syracuse
Rushing Attempts	55 at Clemson	27 at Pittsburgh, by Miami
Rushing Yards	348 at Georgia Tech	-2 by South Carolina
Rushing Touchdowns	3 by Virginia, Duke (2 OT), at Clemson	0 by Miami, Campbell
Passes Attempted	49 by Miami	23 by Syracuse
Pass Completions	31 by Miami	11 by Minnesota
Had Intercepted	2 by Minnesota, at Pittsburgh, by Syracuse, by Miami	0 by South Carolina, Duke (2 OT), at Clemson, at NC State
Passing Yards	391 by Miami	129 by Syracuse
Passing Touchdowns	4 by Miami, at Georgia Tech	0 four times
Total Plays	89 at Clemson	51 by Syracuse
Total Yards	635 at Georgia Tech	221 by Syracuse
Possession Time	40:06 at NC State	22:44 by Syracuse
Fumbles	3 by Campbell	0 four times
Fumbles Lost	3 by Campbell	0 six times
Turnovers By	4 by Miami, Campbell	0 by South Carolina, Duke (2 OT), at NC State
Penalties	11 at Pittsburgh	3 by Minnesota, at Georgia Tech
Yards Penalized	84 at Pittsburgh	19 at Georgia Tech
Sacks By	5 at Pittsburgh, by Miami	0 by South Carolina

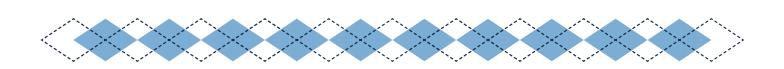
INDIVIDUAL UNC BESTS

Rushing Attempts: 31 by Omarion Hampton vs. Duke (2 OT) Rushing Yards: 234 by Hampton vs. App State (2 OT) **Rushing TDs:** 3 by Hampton vs. App State (2 OT) Longest Non-Scoring Run: 64 by Hampton at Clemson Longest TD Run: 68 by Hampton vs. App State (2 OT) Pass Attempts: 48 by Drake Maye vs. Virginia Completions: 33 by Maye vs. Syracuse Passes Had Intercepted: 2 by Maye vs. South Carolina, Minnesota, at NC State Passing Yards: 442 by Maye vs. Syracuse Touchdown Passes: 4 by Maye vs. Miami, Campbell Longest Non-Scoring Completion: 57 by Maye to J.J. Jones vs. App State (2 OT) Longest TD Pass: 77 by Maye to Kobe Paysour vs. Syracuse Receptions: 15 by McCollum vs. Minnesota Receiving Yards: 169 by Tez Walker vs. Duke (2 OT) Touchdown Catches: 3 by Tez Walker vs. Miami Total Offense Attempts: 61 by Maye vs. Syracuse Total Offense Yards: 497 by Maye vs. Syracuse Tech Touchdowns: 3 by Hampton (all rushing) vs. App State (2 OT) and Walker vs. Miami (all receiving) Field Goals Attempted: 6 by Noah Burnette vs. Duke (2 OT) (ties UNC record) Field Goals Made: 6 by Noah Burnette vs. Duke (2 OT) (ties UNC record) Longest Field Goal Made: 48 by Burnette at Pittsburgh Interceptions: 2 by Alijah Huzzie at Pittsburgh Longest Interception Return: 33 by Huzzie at Pittsburgh

Longest Punt Return: 52 (TD) by Huzzie at Pittsburgh Longest Kickoff Return: 52 by Doc Chapman at Georgia Tech Punts: 6 by Tom Maginness vs. Miami Highest Punting Average: 45.0 by Ben Kiernan vs. App State (2 OT) Longest Punt: 59 by Kiernan at Pittsburgh Tackles: 18 by Cedric Gray vs. Virginia Tackles for Losses: 5.5 for 33 yards by Kameon Rucker vs. South Carolina Quarterback Sacks: 2.5 for 17 yards by Kameon Rucker vs. Miami

OPPONENT BESTS

Rushing Yards: 178 by Donate Smith at Georgia Tech Completions: 31 by Tyler Van Dyke, Miami Passing Yards: 391 by Tyler Van Dyke, Miami Receptions: 12 by Malik Washington, Virginia Receiving Yards: 178 by Legette, South Carolina Longest Field Goal: 49 by Todd Pelino, Duke (2 OT) Longest Punt: 61 by Daniel Sparks, Virginia, and David Shananan at Georgia Tech Longest Interception Return: 17 by Jack Henderson, Minnesota Longest Runt Return: 14 by Denis Jaqez Jr., Syracuse Longest Kickoff Return: 100 (TD) by Kenny Johnson at Pittsburgh Tackles: 15 by Payton Wilson at NC State Quarterback Sacks: 1 by several players



THE LAST TIME... THE TAR HEELS

CAROLINA RUSHING

fewer than 25 carries: 21 at NC State, 2023 more than 50 carries: 52 vs. Wake Forest, 2021 200 yards/consecutive games: 267 at Georgia Tech, 276 vs. Campbell, 2023 300 yards: 319 vs. App State, 2023 (2 OT) 400 or 500 yards: 554 at Miami, 2020 fewer than 50 yards: 17 vs. Louisville, 2017 fewer than 100 yards: 77 at Pittsburgh, 2023 two touchdowns: at Clemson three touchdowns: vs. Duke, 2023 (2 OT) four touchdowns: at Georgia Tech, 2023 five touchdowns: vs. App State, 2023 (2 OT) six touchdowns: vs. Wake Forest, 2021 eight touchdowns: vs. East Carolina, 1981 (UNC record)

CAROLINA PASSING

fewer than 10 attempts: 9 vs. Southern California, 1993 in Anaheim 40 attempts: 43 vs. Duke, 2023 (2 OT) 50 attempts: 51 at Georgia Tech, 2019 fewer than five completions: 4 vs. Ohio University, 1993 (vs. SDSU in the 1998 Las Vegas Bowl) 30 completions: 33 vs. Syracuse, 2023 fewer than 50 yards: 46 vs. Virginia, 2017 300 yards: 342 vs. Duke, 2023 (2 OT) 400 yards: 442 vs. Syracuse, 2023 300 yards in five consecutive games: 2022 (301 vs. Notre Dame, 367 vs. Virginia Tech, 309 at Miami, 380 at Duke, 388 vs. Pittsburgh) 400 yards in three consecutive games: 2016 (462 vs. James Madison 453 vs. Pittsburgh, 405 at Florida State) 500 yards: 550 vs. Wake Forest, 2020 (UNC record) two touchdowns: at NC State, 2023 three or four touchdowns: 4 vs. Campbell, 2023 five touchdowns: vs. Campbell, 2023 six touchdowns: vs. Wake Forest, 2020 (UNC record) 10 or more players with receptions: 11 vs. Campbell, 2023 had none intercepted: vs. Campbell, 2023 (Maye/Harrell/Boaz) had two intercepted: at NC State, 2023 (Drake Maye) had three intercepted: vs. Virginia Tech, 2021 (Sam Howell) had four intercepted: at California, 2018 (Nathan Elliott) had five intercepted: at Clemson, 1995 (Mike Thomas)

CAROLINA TOTAL OFFENSE

fewer than 100 yards: 73 vs. Florida State, 1997 fewer than 200 yards: 172 at Virginia Tech, 2017 500 yards: 537 vs. Duke, 2023 (2 OT) 500 or more yards in a loss: 577 at Georgia Tech, 2023 400 yards/three consecutive losses: 490 vs. Virginia, 577 at Georgia Tech, 457 at Clemson, 2023 500 yards/three consecutive games: 577 at Georgia Tech, 594 vs. Campbell, 537 vs. Duke (2 OT), 2023 500 yards/four consecutive games: 656 vs. Virginia Tech, 558 at Florida State, 578 vs. NC State, 536 at Virginia, 2020 600 yards: 644 vs. Syracuse, 2023 700 yards: 778 at Miami, 2020 (UNC record) 400 yards in half: 424 in 1st half vs. Syracuse, 2023 90 plays: 97 vs. Syracuse, 2023

CAROLINA SCORING

shut out its opponent: beat Idaho, 66-0, 2012 two shutouts in a season: 2012 (63-0 vs. Elon and 66-0 vs. Idaho) shut out its opponent on the road: 50-0 at Wake Forest, 1994 (149 away games since the Wake Forest game) was shut out: 0-13 at NC State, 2011 (143 games since the NC State game) was shut out at home: 0-7 vs. Georgia Tech, 2006 (104 games at Kenan Stadium since the Georgia Tech game) 40 points on the road: 42 at Georgia Tech, 2023 50 points: 59 vs. Campbell, 2023 (won, 59-7) 60 points: 63 at App State, 2022 (won, 63-61) scored 50 straight points 52 vs. Campbell, 2023 (won, 59-7) scored 50 points in a loss: 201 both teams scored 60 points: 63-61 win at App State, 2022 30 points in six consecutive games: 2023 (31 vs. South Carolina, 40 vs. App State in 2 OT, 31 vs. Minnesota, 41 vs. Pittsburgh, 40 vs. Syracuse, 41 vs. Miami)

40 points in four consecutive games: 2022 (48 vs. NC State, 41 at

Virginia, 56 at Duke, 59 vs. Wake Forest) 50 points in consecutive games: 56 vs. Florida A&M, 63 at App State, 2022 80 points: 80 vs. Old Dominion, 2013 (won, 80-20) (UNC record) allowed fewer than 10 points in consecutive games: 2012, beat ECU, 27-6, and Idaho, 66-0 allowed fewer than 10 points in consecutive ACC games: 2006, lost, 0-7, to Georgia Tech and beat NC State, 23-9 points in all four quarters: defeated Duke, 47-45, 2 OT in 2023 (10-6-3-17 and 3-8 in both overtimes) touchdowns in all four quarters: defeated Campbell, 59-7, 2023 (7 - 21 - 17 - 14)touchdown in all four quarters on the road: at Georgia Tech, 2023 (lost, 42-46) four touchdowns in a quarter: fourth quarter vs. Wake Forest, 2020 (won, 59-53) 20 or more points in the fourth quarter: 21 vs. Pittsburgh, 2022 21 points in a quarter: second quarter vs. Campbell, 2023 (won, 59-7) 28 points in a guarter: fourth guarter vs. Wake Forest, 2020 (won, 59-53) 30 points in a half: 35 in the second half (13 in the third quarter and 22 in the fourth) at App State, 2022 (won, 63-61) 30 points in the first half: 31 at Miami, 2020 (14 in the first quarter, 17 in the second quarter). 40 points in a half: 42 in the first half (21 in the first and second guarters) vs. Western Carolina, 2020 (won, 49-9) teams combined for 50 points in a quarter: 62 in 4th quarter at App State, 2022 (App State 40, UNC 22 in a 63-61 UNC win) successful two-point conversion run: Drake Maye at App State, 2022 successful two-point conversion pass: Drake Maye to John Copenhaver in the second overtime vs. Duke, 2023

CAROLINA MISCELLANEOUS

fewer than 10 first downs: 8 vs. Virginia Tech, 2016 30 first downs: 30 vs. Duke, 2023 (2 OT) 30 first downs (regulation): 33 vs. Syracuse, 2023 35 first downs: 35 vs. Virginia, 2021 20 rushing first downs: 22 at Miami, 2020 15 passing first downs: 15 vs. Duke, 223 (2 OT) 15 passing first downs (regulation): 16 vs. Virginia, 2023 both teams had 30 first downs: vs. Wake Forest, 2021 (UNC 31, Wake Forest 35 converted 10 third-down attempts: 11 of 19 vs. Duke, 2023 (2 OT) converted 10 third-down attempts (regulation): 10 of 19 vs. Syracuse, 2023 converted 70% of third-down attempts: 12 of 17 (70.6%) vs. Minnesota, 2023 converted four fourth-down attempts: 4 vs. Oregon, 2022 in the Holiday Bowl (4 for 4) was not penalized: vs. Wake Forest, 1969 penalized fewer than five times: 3 for 20 yards vs. Duke, 2023 (2 OT) penalized 10 times: 10 for 75 yards at Clemson, 2023 100 yards of penalties: 147 yards on 14 penalties vs. Miami, 2023 made five sacks: vs. Campbell, 2023 made more than 5 sacks: 9 vs. South Carolina, 2023 in Charlotte (for 65 yards) made 10 or more sacks: 10 at Wake Forest, 2000 did not have a sack: 0 at Clemson, 2023 allowed five sacks: 5 by Miami, 2023 allowed more than 5 sacks: 6 vs. Georgia Tech, 2022 made 15 or more tackles for losses: 16 vs. South Carolina, 2023 in Charlotte (for 33 yards) trailed at half in a win: trailed Miami, 14-17, and won 41-31, 2023 trailed after three quarters in a win: trailed at Wake Forest, 33-34, and won, 36-34, in 2022 trailed by 10 points on the road in a win: trailed at Duke, 10-21, and won, 38-35, in 2022 trailed by 10 points at a neutral-site game in a win: Trailed South Carolina, 9-20, in Charlotte and won, 24-20, in 2019 scored touchdown in the final minute of regulation to win: Antoine Green, 8-yard pass from Drake Maye with 16 seconds to play at Duke, 2022 scored game-winning points on final play of the game: at Florida State, 2016 (Nick Weiler 54-yard field goal in 37-35 win) tied game on final play of regulation: vs. Duke, 2023 (Noah Burnette kicked 43-yard field goal to tie game, 39-39)

THE LAST TIME... THE TAR HEELS

OVERTIME GAMES (6-10)

Season	Opponent	Site	W/L	Score	OTs
1998	NC State	Charlotte	W	37-34	1
1999	Georgia Tech	А	L	24-31	1
2003	Syracuse	Н	L	47-49	3
2005	Maryland	Н	L	30-33	1
2007	Duke	Н	W	20-14	1
2008	Virginia	А	L	13-16	1
2010	Tennessee	Nashville	W	30-27	2
2015	Virginia Tech	А	W	30-27	1
2018	Syracuse	А	L	37-40	2
2018	NC State	Н	L	28-34	1
2019	Virginia Tech	А	L	41-43	6
2019	Pittsburgh	А	L	27-34	1
2021	Pittsburgh	А	L	23-30	1
2022	NC State	Н	L	27-30	2
2023	App State	н	W	40-34	2
2023	Duke	н	W	47-45	2

possession time of 40 minutes: 41:19 at Miami, 2020

two 90-yard scoring drives: 94 for a touchdown and 95 for a touchdown vs. Syracuse, 2023

99-vard touchdown drive: at Miami, 2022 (eight plays)

won in overtime: 2023 vs. Duke (won, 47-45, double OT, on 5-yard run by Drake Maye and Maye's two-point pass to John Copenhaver) played more than two overtimes: six in 2019 at Virginia Tech (lost, 41-43)

10 or more consecutive wins: 11 in 2015

seven consecutive road wins: 2022 at App State, Georgia State. Miami, Duke, Virginia and Wake Forest; 2023 at Pittsburgh

CAROLINA SPECIAL TEAMS (see individuals section for scoring plays)

kicked off 10 times: vs. Campbell, 2023

did not punt: vs. Virginia, 2021

punted one time: vs. Duke, 2023 (2 OT) punted 10 times: at Wake Forest, 2019

non-punter punted: Drake Maye vs. Campbell, 2023

had punt blocked: at Georgia Tech, 2023 (Tom Maginness, punter) had punt blocked but gained first down: by Syracuse, 2023 (Ben Kiernan, punter, recovered blocked kick and rushed 17 yards for first down)

recovered an onside kick: at Virginia, 2022

recovered two onside kicks: at App State, 2022

made eight point after attempts: vs. Campbell, 2023 (8 for 8, Noah Burnette)

missed a point after attempt: kick failed at Wake Forest, 2022 (Noah Burnette)

CAROLINA TURNOVERS

committed no turnovers: vs. Campbell, 2023

committed three turnovers: three at NC State, 2023 (two one fumble, two interceptions)

committed four turnovers: at California, 2018

committed six turnovers: at Miami, 2018

committed nine turnovers: vs. Miami (Ohio), 2002 lost six fumbles: vs. Miami (Ohio), 2002

had two intercepted: at NC State, 2023 (Drake Maye) had three intercepted: vs. Virginia Tech, 2021 (Sam Howell)

had four intercepted: at California, 2018 (Nathan Elliott)

had five intercepted: at Clemson, 1995 (Mike Thomas)

did not fumble: vs. Campbell, 2023

neither team fumbled: vs. Minnesota, 2023 did not fumble in four consecutive games: vs. South Carolina in Charlotte, App State (2 OT), Minnesota, at Pittsburgh, 2023 UNC defense intercepted two passes: vs. Miami, 2023 UNC defense intercepted three passes: vs. Miami, 2021 UNC defense intercepted four passes: vs. Virginia, 2015 UNC defense intercepted five passes: at Virginia, 2010

CAROLINA RANKINGS (ASSOCIATED PRESS)

ranked No. 1: 14-0 win over NC State, 1948 ranked No. 2: 28-6 win at Wake Forest, 1948 ranked No. 3: lost, 26-28, at No. 13 Maryland, 1983 ranked No. 4: 20-7 win at NC State, 1997 ranked No. 5: lost, 28-31, to Florida State, 2020 ranked in the top 10: No. 10 in 27-31 loss to Virginia, 2023 won as top-25 team: No. 24 in 47-45 win over Duke, 2023 (2 OT) played/lost as a top-25 team: No. 22 in 31-20 loss at Clemson, 2023 won as a top-5 team: No. 5 in 16-13 win over Georgia Tech, 1997 won as a top-10 team: No. 8 in 56-45 win over No. 19 Virginia Tech, 2020 played No. 1: lost to Clemson. 20-21. in 2019 played top-5 opponent: lost to No. 5 Texas A&M, 27-41, in 2020 in the Orange Bowl beat a top-5 opponent: beat No. 4 Miami, 28-31, in 2004

played/beat top-10 opponent: beat No. 10 Wake Forest, 58-55, 2021 played/beat a top-25 opponent: beat No. 25 Miami, 41-31, 2023 beat a top-10 oppt. on the road: beat No. 9 Miami, 62-26, in 2020 beat a top-25 oppt. on the road: beat No. 9 Miami, 62-26, in 2020

RUSHING BY A TAR HEEL

30 carries: 31 by Omarion Hampton vs. Duke, 2023 (2 OT) more than 31 carries: 37 by Ryan Houston vs. Duke, 2009 40 carries: 47 by Mike Voight vs. Duke, 1976 (tied UNC record) 100 yards: 106 by Drake Maye (quarterback) at NC State, 2023 100 yards in two, three, four, five or six consecutive games: Omarion Hampton, 2023 (197 vs. Miami, 112 vs. Virginia, 153 at Georgia Tech, 144 vs. Campbell, 169 vs. Duke in 2 OT, 178 at Clemson) 100 yards in seven and eight consecutive games: Don McCauley, 1970 (183 vs. South Carolina, 148 at Tulane, 125 at Wake Forest, 145 vs. Virginia, 127 vs. VMI, 184 at Clemson, 279 vs. Duke, 143 vs. Arizona State in the Peach Bowl)

100 yards in first career game: 101 by Omarion Hampton vs. Florida A&M, 2022

150 yards in consecutive games: by Giovani Bernard, 2012 (262 vs. Virginia Tech, 177 at Miami)

150 yards: 178 by Omarion Hampton at Clemson, 2023 200 yards: 234 by Omarion Hampton vs. App State, 2023 (2 OT) 300 yards: 308 by Michael Carter at Miami, 2020 (UNC record) 100 yards rushing and receiving: Jonathan Linton at Georgia Tech, 1997 (138 rushing, 137 receiving) 60-yard scoring run: 61 by Conner Harrell vs. Campbell, 2023

70-yard non-scoring run: 71 by Caleb Hood at App State, 2022 80-yard scoring run: 80 by Elijah Green vs. Georgia Tech, 2022 two touchdowns: Omarion Hampton at Clemson, 2023

two touchdowns in consecutive games: Omarion Hampton at Georgia Tech and vs. Campbell, 2023

three touchdowns: Omarion Hampton vs. App State, 2023 (2 OT) four touchdowns: Ty Chandler vs. Wake Forest, 2021 five touchdowns: Kelvin Bryant vs. Miami (OH), 1981

six touchdowns: Kelvin Bryant vs. ECU, 1981 (UNC record) rushed for touchdowns in four consecutive games: Omarion Hampton, 2023 (at Georgia Tech, vs. Campbell, vs. Duke in 2 OT, at Clemson)

rushed for touchdowns in five or six consecutive games: six games by Elijah Green, 2022

rushed for touchdowns in seven or eight consecutive games: Javonte Williams (eight games in a row), first eight games in 2020 combined for five touchdowns in consecutive games: Omarion

Hampton, 2023 (two vs. South Carolina in Charlotte and three vs. App State in 2 OT, 2023)

combined for six touchdowns in three consecutive games: Omarion Hampton, 2023 (two vs. South Carolina in Charlotte, three vs. App State in 2 OT, one vs. Minnesota, 2023)

combined for 10 touchdowns in consecutive games: 11 by Kelvin Bryant vs. ECU (6) and Miami of Ohio (5), 1981

rushing touchdown in overtime: Drake Maye (5 yards in second OT) vs. Duke, 2023

four gained 50 yards: Omarion Hampton (101), Elijah Green (72), Drake Maye (55), George Pettaway (51) vs. Florida A&M, 2022 two gained 100 yards: Ty Chandler (213) and Sam Howell (104) vs. Wake Forest, 2021

three gained 100 yards: Tyrone Anthony (157), Eddie Colson (119) and Ethan Horton (116) vs. Wake Forest, 1983

THE LAST TIME... THE TAR HEELS

two gained 200 yards: Michael Carter (308) and Javonte Williams (236) at Miami, 2020

quarterback gained 100 yards: 106 by Drake Maye at NC State, 2023 quarterback gained 140 yards: 148 by Marquise Williams vs. Georgia Tech, 2014

quarterback gained 150 yards: 174 by Ricky Lanier vs. VMI, 1174 (UNC record by QB)

wide receiver rushed for 100 yards: 106 by Brandon Tate vs. McNeese State, 2008

100 rushing and 200 passing yards: Drake Maye at NC State, 2023 (106 rushing, 254 passing)

100 rushing and 300 passing yards: Sam Howell at Notre Dame, 2021 (101 rush, 341 passing)

100 rushing and 300 passing yards in consecutive games: Sam Howell vs. Georgia State (104 rush, 352 pass) and vs. Virginia (112 rush, 307 pass), 2021

PASSING BY A TAR HEEL

40 or 45 attempts: 43 by Drake Maye vs. Duke, 2023 (2 OT) **50 attempts:** 51 by Sam Howell at Georgia Tech, 2019

50 attempts in a game without an interception: 52 by Nathan Elliott at Syracuse, 2018 (2 OT)

more than 10 completions in a quarter: 11 by Drake Maye, third quarter at NC State, 2023

30 or more completions: 33 by Drake Maye vs. Syracuse, 2023 **35 completions:** Mitch Trubisky vs. Pittsburgh, 2016

38 completions: Marquise Williams vs. Georgia Tech, 2014 (UNC record)

10 consecutive completions to begin the game: Drake Maye in the first quarter vs. South Carolina, 2023 in Charlotte (10 of 10 for 73 yards) **more than 10 consecutive completions:** 11 by Drake Maye at Pittsburgh, 2023

13 consecutive completions: Drake Maye, 2022 (last nine attempts at Duke, first four vs. Pittsburgh)

30 consecutive completions: 30 by Mitch Trubisky, 2016 (last 18 vs. James Madison, first 12 vs. Pittsburgh)

200 yards in a quarter: 207 by Drake Maye, 2nd quarter vs. Syracuse, 2023 **250 yards in a half:** 280 by Drake Maye, 1st half vs. Syracuse, 2023 (73 in the first quarter and 207 in the second)

300 yards: 342 by Drake Maye vs. Duke, 2023 (2 OT)

400 yards: 442 by Drake Maye vs. Syracuse, 2023

300 yards in five consecutive games: Drake Maye, 2022 (301 vs. Notre Dame, 363 vs. Virginia Tech, 309 at Miami, 380 at Duke, 388 vs. Pittsburgh) **400 yards in two and three consecutive games:** Mitch Trubisky, 2016 (432 vs. James Madison, 453 vs. Pittsburgh, 405 at Florida State)

500 yards: 550 by Sam Howell vs. Wake Forest, 2020 (UNC record) **two touchdowns:** Drake Maye at NC State, 2023

three or four touchdowns: 4 by Drake Maye vs. Campbell, 2023 five touchdowns: Drake Maye vs. Pittsburgh, 2022

six touchdowns: Sam Howell vs. Wake Forest, 2020 (UNC record) 50-yard touchdown pass: 62 yards from Drake Maye to Bryson Nesbit vs. Virginia, 2023

75-yard touchdown pass: 77 yards from Drake Maye to Kobe Paysour vs. Syracuse, 2023

80-yard touchdown pass: 80 yards from Drake Maye to Antoine Green vs. Notre Dame, 2022

85-yard pass: 85 yards from Sam Howell to Dyami Brown at Miami, 2020 **90-yard touchdown pass:** 91 yards by Marquise Williams to Mack Hollins vs. San Diego State University, 2014

quarterback came off the bench to lead team to win: Cameron Sexton at Miami, 2008 (replaced starter Mike Paulus)

non-quarterback w/completion: WR Rontavius Groves to Sam Howell (1-yard TD) at Miami, 2020

non-quarterback w/ touchdown pass: WR Rontavius Groves to Sam Howell (1 yard) at Miami, 2020

non-quarterback w/touchdown pass to a quarterback: WR Rontavius Groves to Sam Howell (1 yard) at Miami, 2020

had two intercepted: Drake Maye at NC State, 2023

had three intercepted: Sam Howell vs. Virginia Tech, 2021

had four intercepted: Nathan Elliott at California, 2018

had five intercepted: Mike Thomas at Clemson, 1995

RECEIVING BY A TAR HEEL

10 or more receptions: 10 by Tez Walker vs. Virginia, 2023 10 or more receptions in a half: 11 by Nate McCollum in first half vs. Minnesota, 2023 two with 10 receptions: 11 by Josh Downs and 10 Antoine Green vs. Pittsburgh, 2022 (first time in UNC history)

10 receptions in consecutive games: Three straight by Josh Downs, 2022 (11 vs. Pittsburgh, 15 at Virginia, 11 at Wake Forest) UNC Record **15 receptions:** Nate McCollum vs. Minnesota, 2023

16 receptions: Ryan Switzer vs. Pittsburgh, 2016 (tied UNC record) **30 combined in consecutive games:** Ryan Switzer, 2016 (16 vs. Pittsburgh, 14 at Florida State)

three 40-yard receptions in a game: Tez Walker vs. Duke, 2023 (43, 48, 43)

100 yards: 162 by Tez Walker vs. Duke, 2023 (2 OT)

100 yards in a half: 103 by Nate McCollum, 1st half vs. Syracuse, 2023 **two with 100 yards:** 135 by Nate McCollum and 100 by Kobe Paysour vs. Syracuse, 2023

100 yards by a running back: 149 by Romar Morris at Louisville, 2012 **100 yards in consecutive games by a running back:** Anthony Elzy, 2010 (102 vs. Virginia Tech, 178 vs. NC State)

100 yards by a tight end: 123 by Carl Tucker vs. Virginia Tech, 2018 **100 yards in consecutive games:** Tez Walker, 2023 (132 vs. Miami, 146 vs. Virginia)

100 yards in three or four consecutive games: 4 by Josh Downs, 2022 (126 at Duke, 102 vs. Pittsburgh, 166 at Virginia, 154 at Wake Forest)
150 yards: 169 by Tez Walker vs. Duke, 2023 (2 OT)
200 yards: 203 by Josh Downs vs. Virginia, 2021

three 100-yard games in a season by a tight end: Eric Ebron, 2013 (108 at Georgia Tech, 199 vs. Miami, 121 vs. Duke)

two with 150 yards: Dazz Newsome (189) and Dyami Brown (163) vs. Wake Forest, 2020

150 yards in consecutive games: Josh Downs, 2022 (166 at Virginia, 154 at Wake Forest)

two touchdown receptions: Tez Walker vs. Campbell, 2023 three touchdown receptions: Tez Walker vs. Miami, 2023 four touchdown receptions: Chesley Borders at ASU, (UNC record) three touchdown receptions in a quarter: Hakeem Nicks vs. Boston College, 2nd quarter, 2008

touchdown receptions in consecutive games: Bryson Nesbit, 2023 (1 vs. Virginia and 1 at Georgia Tech)

touchdown receptions in three consecutive games: Josh Downs, 2022 (2 vs. Pittsburgh, 1 at Virginia, 3 at Wake Forest)

touchdown receptions in four, five, six, seven or eight consecutive games: Josh Downs, 2020-21 (2 vs. Texas A&M, 1 at Virginia Tech, 1 vs. Georgia State, 2 vs. Virginia, 1 at Georgia Tech, 1 vs. Duke, 1 vs. Florida State, 1 vs. Miami)

multiple touchdown receptions in consecutive games: Josh Downs, 2022 (2 vs. Florida A&M, 2 vs. Notre Dame; did not play in the next two games after Florida A&M)

touchdown receptions by two tight ends: Bryson Nesbit and John Copenhaver vs. Syracuse, 2023

TOTAL OFFENSE BY A TAR HEEL

300 yards: 360 by Drake Maye at NC State, 2023
400 yards: 497 by Drake Maye vs. Syracuse, 2023
500 yards: 519 by Drake Maye at Wake Forest, 2022
60 plays: 61 by Drake Maye vs. Syracuse, 2023 (14 run, 47 pass)

SCORING (OFFENSE) BY A TAR HEEL

two touchdowns: Omarion Hampton at Clemson, 2023 (rushing) three touchdowns: Tez Walker vs. Miami (receiving) four touchdowns: Ty Chandler vs. Wake Forest, 2021 (rushing) five touchdowns: Kelvin Bryant vs. Miami (OH), 1981 (rushing) three touchdowns of 25 or more yards: Dyami Brown vs. Virginia, 2019 (all receiving – 47, 34, 42 yards)

accounted for four touchdowns: Drake Maye vs. Campbell, 2023 (four passing)

accounted for five touchdowns: Drake Maye vs. Virginia Tech, 2022 (two rushing, three passing)

accounted for seven touchdowns: Sam Howell vs. Wake Forest, 2020 (one rushing, six passing)

scored a touchdown in the final minute of regulation to win: Antoine Green, 8-yard pass from Drake Maye with 16 seconds to play at Duke, 2022

scored touchdown in overtime: Drake Maye (5-yard run in second OT) vs. Duke, 2023

rushing and receiving TDs: Omarion Hampton vs. Miami, 2023 rushing and receiving TDs and threw a TD pass: Sam Howell at

THE LAST TIME... THE TAR HEELS/ AN OPPONENT

Miami, 2020

caught a TD, threw for a TD and returned a kickoff for a TD: Anthony Ratliff-Williams at Pittsburgh, 2017

offensive lineman scored a touchdown: Center Jason Brown recovered a UNC fumble in the end zone vs. Texas, 2002

failed two-point conversion: pass failed at NC State, 2023

SPECIAL TEAMS BY A TAR HEEL

returned kickoff for a TD: Bryson Nesbit, 43 yards at App State, 2022 returned opponents' onside kick for a TD: Bryson Nesbit, 43 yards at App State, 2022

returned punt for a TD: Alijah Huzzie 52 yards at Pittsburgh, 2023 returned two punts for touchdowns: Ryan Switzer at Pittsburgh, 65 yards and 61 yards, 2013

blocked a punt: Alex Nobles at NC State, 2021

blocked two or three punts: 3 by Bruce Carter vs. Connecticut, 2008 blocked a punt for a touchdown: Bruce Carter blocked and Matt Merletti recovered in the end zone for a touchdown vs. UConn, 2008 recovered two blocked punts for TDs: Andre Purvis at Tulane, 1992 blocked a field goal: Myles Murphy at Georgia State, 2022

blocked an extra-point attempt: Tomon Fox vs. Western Carolina, 2020 60-yard punt: 70 by Ben Kiernan at Georgia State, 2022

70-yard punt: 70 by Ben Kiernan at Georgia State, 2022

80-yard punt: 83 by Scott McAlister at Georgia Tech, 1989

punter rushed for a first down: Ben Kiernan 17 yards vs. Syracuse, 2023 (after punt was blocked)

50-yard field goal: 50 yards by Grayson Atkins at NC State, 2021 **game-winning field goal:** Nick Weiler, 54 yards as time expired, at Florida State, 2016 (Won, 37-35)

made two, three, four, five or six field goals: Noah Burnette in 2 OT vs. Duke, 2023 (23, 31, 25, 27, 43 and 24 yards)

made three 50-yard field goals: Dan Orner at Syracuse, 2002 (51, 52 and 55 yards)

made 10 or more consecutive field goals: 13 by Noah Burnette (last two attempts in 2022, first 11 2023)

returned a blocked extra point for two points: Lionell Green vs. Wake Forest, 2003 (only time in UNC history)

DEFENSE BY A TAR HEEL

returned a two-point conversion for two points: Trey Morrison, 98 yards at Boston College, 2020

returned a fumble for a TD: Trey Morrison, 63 yards vs. Duke, 2021 returned an interception for a TD: Storm Duck, 20 yards vs. Temple, 2019 in the Military Bowl

two interceptions: Alijah Huzzie at Pittsburgh, 2023 (QB Christian Veilleux)

three interceptions: Kendrick Burney vs. Miami, 2009 (QB Jacory Harris) two interceptions in the fourth quarter: Myles Wolfolk vs. South Carolina, 2019

defensive lineman scored a touchdown: tackle Cam Thomas returned a fumble 20 yards for a touchdown at Boston College, 2009

15 or more tackles: 17 by linebacker Cedric Gray at NC State, 2023 **20 or more tackles:** 22 by linebacker Cole Holcomb vs. Georgia Tech, 2018 **more than two sacks:** 2.5 by Kameon Rucker vs. Miami, 2023 **three sacks:** Tomon Fox vs. Miami, 2019

four sacks: Julius Peppers at Virginia, 2000

five tackles for losses: 5.5 by Kameon Rucker vs. South Carolina, 2023 in Charlotte

scored a safety: sack by Kareem Martin and Brandon Ellerbe in the end zone vs. Cincinnati, 2013 in the Belk Bowl

forced a fumble, had a sack & intercepted a pass: Dominique Ross vs. Duke, 2019

recovered a fumble & intercepted a pass: Cedric Gray vs. Miami, 2023

OPPONENTS RUSHING

300 yards: 348 at Georgia Tech, 2023
400 yards: 461 by Georgia Tech, 2018
500 yards: 645 by Baylor, 2015 in the Russell Athletic Bowl
600 yards: 645 by Baylor, 2015 in the Russell Athletic Bowl
50 carries: 55 at Clemson, 2023
60 carries: 60 at Virginia Tech, 2019 (6 OT)
fewer than 25 carries: 22 by Virginia, 2021
fewer than 25 yards: 21 by Virginia, 2021
negative yards: -2 by South Carolina, 2023 in Charlotte

two or three touchdowns: 3 at Clemson, 2023 four touchdowns: at Virginia, 2022 five touchdowns: Texas A&M, 2020 in the Orange Bowl

OPPONENTS PASSING

fewer than 10 attempts: 2 by Georgia Tech, 2018 40 attempts: 49 by Miami, 2023 50 attempts: 57 at Miami, 2022 fewer than five completions: 2 by Georgia Tech, 2018 30 completions: 31 by Miami, 2023 40 completions: 42 by Miami, 2021 (record vs. UNC) fewer than 50 yards: 27 by The Citadel, 2016 fewer than 50 yards: 93 by Wofford, 2021 300 yards: 334 at NC State, 2023 400 yards: 496 at Miami, 2022 500 yards: 553 by Virginia, 2021 two or three touchdown passes: 3 at NC State, 2023 four touchdown passes: at Georgia Tech, 2023 five or six touchdown passes: 6 at App State, 2022

OPPONENTS TOTAL OFFENSE

fewer than 100 yards: 91 by Clemson, 1996 fewer than 200 yards: 189 by Idaho, 2012 fewer than 300 yards: 287 by Campbell, 2023 500 yards: 504 at NC State, 2023 600 yards: 635 at Georgia Tech, 2023 700 yards: 705 by Louisville, 2017 90 plays: 90 by Wake Forest, 2021 100 plays: 102 by Baylor, 2015 in the Russell Athletic Bowl (record vs. UNC)

OPPONENTS SCORING

50 points: 61 at App State, 2022 (UNC won, 63-61) 60 points: 61 at App State, 2022 (UNC won, 63-61) 70 points: 70 by East Carolina, 2014 (record vs. UNC) 40 points in a quarter: 40 at App State (4th), 2022 (record vs. UNC) 40 points in a half: 40 at App State (2nd), 2022 four or more TDs in a quarter: 6 at App State (4th), 2022 (record vs. UNC) 20 or more points in the fourth quarter: 22 by Duke, 2023 20 or more points in two quarters: 24 in the second quarter and 22 in the fourth quarter at Georgia Tech, 2023 points in all four quarters: at Virginia, 2022 touchdowns in all four quarters: at Virginia, 2022 touchdown in overtime: 6-yard pass by Grayson Loftis to Jordan Moore, Duke, 2023 (in second OT) successful two-point conversion run: Clemson, 2022 in Charlotte successful two-point conversion pass: Duke, 2023 (Grayson Loftis pass to Jalon Calhoun)

failed two-point conversion: pass failed at NC State, 2023

OPPONENTS MISCELLANEOUS

fewer than 10 first downs: 9 by Idaho, 2012 fewer than 15 first downs: 11 by Syracuse, 2023 30 first downs: 30 by App State, 2023 (2 OT) 30 first downs in a UNC win: 30 by App State, 2023 (2 OT) 35 first downs: 35 by Notre Dame, 2022 more than 35 first downs: 38 by Baylor, 2015 in the Russell Athletic Bowl 20 rushing first downs: 24 by Georgia Tech, 2018 30 rushing first downs: 30 by Baylor, 2015 in the Russell Athletic Bowl 20 passing first downs: 20 by Miami, 2023 converted 10 third-down attempts: 13 of 20 at Duke, 2018 converted 50% of third-down attempts: 8 of 16 (50%) at NC State, 2023 converted 60% of third-down attempts: 8 of 13 (61.5%) at Georgia Tech, 2023 converted 25% or less third-down attempts: 3 of 12 (25%) by Minnesota, 2023 converted four fourth-down attempts: 4 of 4 by Duke, 2023 (2 OT) was not penalized: at Virginia, 1991 penalized 10 times: 11 by Wake Forest (118 yards), 2021 accumulated 100 yards of penalties: 118 by Wake Forest, 2021

THE LAST TIME ... AN OPPONENT

scored game-winning points on final play: at Virginia Tech, 2019 (Quincy Patterson 3-yard run in sixth OT for 43-41 Virginia Tech win) scored game-winning points in final minute: Oregon, 2022 in the Holiday Bowl (6-yard TD pass from Nix to C. Cota and point after by C. Lewis with 19 seconds to play in Oregon's 28-27 win) trailed at halftime in a win over UNC: at Georgia Tech, 2023 (UNC led 28-24, Georgia Tech, won 42-46)

trailed by 10 or more points in second half in a win over UNC: at Georgia Tech, 2023 (UNC led 35-24 in the fourth, GT won 42-46) trailed at halftime in consecutive wins over UNC: Virginia and at Georgia Tech, 2023

trailed by 10 or more points in second half in consecutive wins over UNC: Virginia and at Georgia Tech, 2023

tied after three guarters in a win over UNC: Virginia, 2023 (24-24 after the third quarter, UVA won 31-27)

trailed after three guarters in a win over UNC: Carolina led 35-24 in the fourth quarter in a 42-46 Georgia Tech win in Atlanta, 2023 scored on eight consecutive possessions: first eight (FG-FG-TD-TD-FG-FG-TD-TD) at NC State, 2023

OPPONENTS SPECIAL TEAMS (see individuals for scoring plays)

did not punt: Baylor, 2015 in the Russell Athletic Bowl punted 10 times: 10 by Western Carolina, 2017 averaged 50 yards punting: 50.2 yards on five punts blocked a UNC punt: Abdul Janneh at Georgia Tech, 2023 successful fake punt: 11-vard pass by punter Porter Wilson to Terry Moore for a first down, Duke, 2023 (2 OT) recovered an onside kick: Peyton Jones, Duke, 2023 (2 OT)

OPPONENTS TURNOVERS

committed no turnovers in a UNC win: Duke, 2023 (2 OT) committed no turnovers: at NC State. 2023 committed two turnovers: at Clemson, 2023 committed three or four turnovers: 4 by Campbell, 2023 committed five turnovers: Georgia Tech, 2018 committed six turnovers: Liberty, 2014 committed seven turnovers: Pittsburgh, 1979 lost five fumbles: Virginia, 1972 threw five interceptions: at Virginia, 2010 did not fumble: at NC State, 2023 possession time of 40 minutes: 40:06 at NC State, 2023

RUSHING BY AN INDIVIDUAL OPPONENT

25 carries: 26 by Nate Noel, App State, 2023 (2 OT) 30 carries: 31 by Kevin Harris, South Carolina, 2021, Duke's Mayo Bowl 35 carries: 35 by Vintavious Cooper, East Carolina, 2013 100 yards: 126 by Will Shipley at Clemson, 2023 150 yards: 178 by Dontae Smith at Georgia Tech, 2023 200 yards: 227 by Nick Chubbm, Georgia, 2016 in Atlanta 70-yard touchdown: 70 by Dontae Smith at Georgia Tech, 2023 80- or 90-yard touchdown: 91 by Kyren Williams, Notre Dame, 2021 (record vs. UNC)

two touchdowns: Jordan Waters, Duke, 2023 (2 OT)

three touchdowns: Mike Hollins, Virginia, 2023 four or five touchdowns: 5 by Reggie Gallaspy, NC State, 2018 (OT) two gained 100 yards: 109 by La'Damian Webb and 107 by Jordan

Travis at FSU, 2020 quarterback rushed for 100 yards: 130 by Riley Leonard at Duke, 2022

rushed and passed for 100 yards: Riley Leonard at Duke, 2022 (130 rushing, 245 passing)

PASSING BY AN INDIVIDUAL OPPONENT

40 attempts: 48 by Tyler Van Dyke, Miami, 2023 50 attempts: 57 by Tyler Van Dyke at Miami, 2022 30 completions: 31 Tyler Van Dyke, Miami, 2023 40 completions: 42 by Tyler Van Dyke at Miami, 2022 (record vs. UNC) 300 yards: 334 by Brennan Armstrong at NC State, 2023 400 yards: 496 by Tyler Van Dyke at Miami, 2022 500 yards: 554 by Brennan Armstrong, Virginia, 2021 (record vs. UNC) two or three TD passes: 3 by Brennan Armstrong at NC State, 2023 four touchdown passes: Haynes King at Georgia Tech, 2023 five or six touchdown passes: 6 by Chase Brice at App State, 2022 60-yard touchdown pass: 60 yards by Sam Hartman to A.T. Perry at Wake Forest, 2022

75-yard touchdown pass: 76 yards by D'Eriq King to Brevin Jordan at Miami, 2020

50 plays, running and passing: 54 by Tyler Van Dyke, Miami, 2023 (6 rushing, 48 passing)

60 plays, running and passing: 63 by Tyler Van Dyke at Miami (6 rushes, 57 passes), 2022

RECEIVING BY AN INDIVIDUAL OPPONENT

10 receptions: 12 by Malik Washington, Virginia, 2023 100 yards: 131 by KC Concepcion at NC State, 2023 150 yards: 178 by Xavier Legette, South Carolina, 2023 in Charlotte 200 yards: 217 by Jerricho Cotchery at NC State, 2003 two players gained 100 yards: A.T. Perry (129) and Jaquarii Roberson (111), WF, 2021

two touchdown receptions: KC Concepcion at NC State, 2023 three touchdown receptions: Jordan Moore, Duke, 2023 (2 OT) multiple touchdown receptions by two players: two each by Malik Rutherford and Brett Seither at Georgia Tech, 2023

TOTAL OFFENSE BY AN INDIVIDUAL OPPONENT

300 yards: 356 by Brennan Armstrong at NC State, 2023 400 yards: 498 by Tyler Van Dyke at Miami, 2022 500 yards: 538 by Brennan Armstrong, Virginia, 2021

SCORING BY AN INDIVIDUAL OPPONENT

three touchdowns: Jordan Moore, Duke, 2023 (2 OT) (3 receiving) four or five touchdowns: 5 by Reggie Gallaspy, NC State (5 rushing), 2018 (OT)

accounted for four touchdowns: 4 by Grayson Loftis, Duke, 2023 (3 passing, 1 rushing) 2 OT

accounted for five or six touchdowns: 6 by Chase Brice (6 passing) at App State, 2022

accounted for seven touchdowns: Sam Hartman (5 pass, 2 rush), Wake Forest, 2021 (record vs. UNC)

two-point conversion run: Drew Swinney, Clemson, 2022 in Charlotte two-point conversion pass: Grayson Loftis to Jalon Calhoun, Duke, 2023 (2 OT)

SPECIAL TEAMS BY AN INDIVIDUAL OPPONENT

returned a kickoff for a touchdown: Kenny Johnson, 100 yards at Pittsburgh, 2023

returned a punt for a touchdown: Greg Stroman, 91 yards at Virginia Tech. 2017

recovered an onside kick: Peyton Jones, Duke, 2023 (2 OT) blocked a punt: Abdul Janneh at Georgia Tech, 2023 (Tom Maginness punter)

blocked a punt for a touchdown: Jordan Houston, NC State, blocked Ben Kiernan's punt, which was recovered by C.J. Riley in the end zone for a TD, 2021

blocked a field goal: Nate Wiggins, Clemson, 2022 in Charlotte blocked a field goal for a touchdown: Artie Burns, Miami, blocked a Thomas Moore kick and Ladarius Gunter returned it 67 yards for a touchdown, 2013

60-vard punt: 61 by David Shanahan at Georgia Tech. 2023 70-yard punt: 77 by Durant Brooks at Georgia Tech, 2007 50-yard field goal: 52 by B.T. Potter, Clemson, 2022 in Charlotte made two, three or four field goals: Brayden Narveson at NC State, 2023

made five field goals: Chris Hazley of Virginia Tech, 2010

DEFENSE BY AN INDIVIDUAL OPPONENT

returned an INT for a TD: Nate Wiggins, 98 yards, Clemson, 2022 in Charlotte (Intercepted a Drake Maye pass)

returned a fumble for a touchdown: Nigel Manns, 42 yards, Western Carolina, 2020 (recovered Jace Ruder fumble)

recovered a fumble in the end zone for a TD: Bryan Ray at Wake Forest (recovered a Ronald Curry fumble), 2000

two interceptions: Jaylin Hawkins at California, 2018

forced two fumbles: Antavious Lane at Georgia State, 2022

15 or more tackles: 15 by linebacker Payton Wilson at NC State, 2023 three sacks: Jeremiah Trotter Jr., Clemson, 2022 in Charlotte 15 tackles, a sack, interception and forced a fumble: Payton Wilson

at NC State, 2023 scored a safety: Jay Hayes, Notre Dame, 2017 (Jordon Brown tackled

in the endzone)

THE LAST TIME... IN A BOWL GAME

CAROLINA'S BOWL GAME RESULTS

1947 Sugar 1949 Sugar 1950 Cotton 1963 Gator 1970 Peach 1971 Gator 1972 Sun 1974 Sun 1976 Peach 1977 Liberty 1979 Gator 1980 Bluebonnet 1981 Gator 1982 Sun 1983 Peach 1986 Aloha 1993 Peach 1993 Gator 1994 Sun 1995 Carquest 1997 Gator 1998 Gator 1998 Las Vegas 2001 Peach 2004 Continental Tire 2008 Meineke Car Care 2009 Meineke Car Care 2010 Music City 2011 Independence 2013 Belk 2014 Quick Lane 2015 Russell Athletic 2016 Sun 2019 Military 2020 Orange Bowl 2021 Duke's Mayo Bowl 2022 Holiday Bowl 37 Bowls:

Georgia 20, Carolina 10 Oklahoma 14, Carolina 6 Rice 27, Carolina 13 Carolina 35, Air Force 0 Arizona State 48, Carolina 26 Georgia 7, Carolina 3 Carolina 32, Texas Tech 28 Mississippi State 26. Carolina 24 Kentucky 21, Carolina 0 Nebraska 21, Carolina 17 Carolina 17, Michigan 15 Carolina 16, Texas 7 Carolina 31, Arkansas 27 Carolina 26, Texas 10 Florida State 28, Carolina 3 Arizona 30, Carolina 21 Carolina 21, Mississippi State 17 Alabama 24, Carolina 10 Texas 35, Carolina 31 Carolina 20, Arkansas 10 Carolina 20, West Virginia 13 Carolina 42, Virginia Tech 3 Carolina 20, San Diego State 13 Carolina 16, Auburn 10 Boston College 37, Carolina 24 West Virginia 31, Carolina 30 Pittsburgh 19, Carolina 17 Carolina 30, Tennessee 24 (20T) Missouri 41, Carolina 24 Carolina 39, Cincinnati 17 Rutgers 40, Carolina 21 Baylor 49, Carolina 38 Stanford 25, Carolina 23 Carolina 55, Temple 13 Texas A&M 41, Carolina 27 South Carolina 38, Carolina 21 Oregon 28, Carolina 27 15 wins, 22 losses

CAROLINA BOWL GAME RECORDS

TEAM

Most Points: 55 vs. Temple (2019 Military) Fewest Points: 0 vs. Kentucky (1976 Peach) Most Yards Rushing: 283 vs. Arkansas (1981 Gator) Most Yards Passing: 318 vs. Virginia Tech (1998 Gator) Most Total Yards: 534 vs. Temple (2019 Military) Most Points Allowed: 49 by Baylor (2015 Russell Athletic) Fewest Points Allowed: 0 by Air Force (1963 Gator) Most Rushing Yards Allowed: 645 by Baylor (2015 Russell Athletic) Most Passing Yards Allowed: 328 by Michigan (1979 Gator) Most Total Yards Allowed: 756 by Baylor (2015 Russell Athletic)

INDIVIDUAL

Rushing Attempts: 36 by Don McCauley vs. Arizona State (1970 Peach)

Rushing Yards: 195 by Leon Johnson vs. Arkansas (1995 Carquest) Rushing Touchdowns: 3 by Don McCauley vs. Arizona State (1970 Peach)

Longest Touchdown Run: 63 yards by British Brooks vs. South Carolina (2021 Duke's Mayo Bowl)

Pass Attempts: 41 by Darian Durant vs. Boston College (2004 Continental Tire)

Pass Completions: 26 by Sam Howell vs. Temple (2019 Military) Passing Yardage: 317 by Bryn Renner vs. Missouri (2011 Independence)

Passing Touchdowns: 3 by Chris Keldorf vs. Virginia Tech (1998 Gator); by Darian Durant vs. Boston College (2004 Continental Tire); by Bryn Renner vs. Missouri (2011 Independence); by Marquise Williams vs. Baylor (2015 Russell Athletic; by Sam Howell vs. Temple (2019 Military) & vs. Texas A&M (2020 Orange); by Drake Maye vs. Oregon (2022 Holiday Bowl.

Receptions: 9 by Corey Holliday vs. Alabama (1993 Gator); by Octavus Barnes vs. Texas (1994 Sun); by Ryan Taylor vs. Tennessee (2010 Music City)

Receiving Yardage: *217 by Hakeem Nicks vs. West Virginia (2008 Meineke); 165 by Octavus Barnes vs. Texas (1994 Sun)

Receiving Touchdowns: *3 by Hakeem Nicks vs. West Virginia (2008 Meineke); 2 by Ted Leverenz vs. Texas Tech (1972 Sun), 2 by Octavus Barnes vs. Virginia Tech (1998 Gator); 2 by Dazz Newsome vs. Temple (2019 Military); 2 by Josh Downs vs. Texas A&M (2020 Orange)

Longest Touchdown Reception: 87 yards by L.C. Stevens from Mike Thomas vs. Arkansas (1995 Carquest)

Longest Field Goal: 53 yards by Rob Rogers vs. Texas (1982 Sun) *participation later vacated due to NCAA penalty

NORTH CAROLINA FOOTBALL HISTORY

CAROLINA HEAD COACHES							
Coach	Tenure	Yrs	W-L-T				
Hector Cowan	1889 (spring)	1	2-2-0				
V.K. Irvine	1894	1	6-3-0				
T.C. Trenchard	1895, 1913-15	4	26-9-2				
Gordon Johnston	1896	1	3-4-1				
W.A. Reynolds	1897-1900	4	27-7-4				
Charles Jenkins	1901	1	7-2-0				
H.B. Olcott	1902-03	2	11-4-3				
R.R. Brown	1904	1	5-2-2				
William Warner	1905	1	4-3-1				
W.S. Keinholz	1906	1	1-4-2				
Otis Lamson	1907	1	4-4-1				
Edward Green	1908	1	3-3-3				
A.E. Brides	1909-10	2	8-8-0				
Branch Bocock	1911	1	6-1-1				
W.C. Martin	1912	1	3-4-1				
Thomas Campbell	1916, 1919	2	9-7-1				
M.E. Fuller	1920	1	2-6-0				
Bob & Bill Fetzer	1921-25	5	30-12-4				
Chuck Collins	1926-33	8	38-31-9				
Carl Snavely	1934-35, 1945-52	10	59-35-5				
Ray Wolf	1936-41	6	38-17-3				
Jim Tatum	1942, 1956-58	4	19-17-3				
Tom Young	1943	1	6-3-0				
Gene McEver	1944	1	1-7-1				
George Barclay	1953-55	3	11-18-1				
Jim Hickey	1959-66	8	36-45-0				
Bill Dooley	1967-77	11	69-53-2				
Dick Crum	1978-87	10	72-41-3				
Carl Torbush	1997*-2000	3	17-18-0				
John Bunting	2001-06	6	27-45-0				
Butch Davis	2007-10	4	28^-23-0				
Everett Withers	2011	1	7-6-0				
Larry Fedora	2012-18	7	45-43-0				
Mack Brown	1988-97, 2019-21	15	107-72-1				
OVERALL RECORD		7	745-568-54				

*Torbush coached Carolina's final game in 1997 ^16 wins later vacated due to NCAA penalty (revised record 12-23-0)

ACC CHAMPIONSHIPS

1963 (shared, 9-2 overall, 6-1 ACC) • Hickey 1971 (9-3 overall, 6-0 ACC) • Dooley 1972 (11-1 overall, 6-0 ACC) • Dooley 1977 (8-3-1 overall, 5-0-1 ACC) • Dooley 1980 (11-1 overall, 6-0 ACC) • Crum 2015 Coastal (11-3 overall, 8-0 ACC) • Fedora 2022 Coastal (9-5 overall, 6-0 ACC) • Brown

	CAROLINA HEAD COACHES MOST WIN	IS
1.	Mack Brown, 1988-97, 2019-Present	107
2.	Dick Crum, 1978-87	72
3.	Bill Dooley, 1967-77	69
4.	Carl Snavely, 1934-35, 1945-52	59
5.	Larry Fedora, 2012-18	45

CAROLINA HEAD COACHES MOST SEASONS

1.	Mack Brown, 1988-97, 2019-Present	15
2.	Bill Dooley, 1967-77	11
3.	Carl Snavely, 1934-35, 1945-52	10
	Dick Crum, 1978-87	10

KENAN STADIUM INFORMATION

First Game: Nov. 12, 1927, UNC 27, Davidson 0 Stadium Capacity: 50,500 Surface: FieldTurf (artificial) new in 2019 Largest Crowd: 62,000 (vs. No. 2 FSU, 11/8/97 Overall Record: 318-198-16

FOOTBALL INFORMATION
First Year of Football: 1888
ACC Championships: 5
Bowl Games: 37 (15-22)
All-America Honors: 92
First Round NFL Draft Picks: 24
POSTSEASON BOWL APPEARANCES
(37 total, 15 wins, 22 losses) • 1947 Sugar, lost to Georgia, 20-10
 1947 Sugar, lost to Georgia, 20-10 1949 Sugar, lost to Oklahoma, 14-6
• 1950 Cotton, lost to Rice, 27-13
• 1963 Gator, defeated Air Force, 35-0
• 1970 Peach, lost to Arizona State, 48-26
 1971 Gator, lost to Georgia, 7-3
 1972 Sun, defeated Texas Tech, 32-28
 1974 Sun, lost to Mississippi State, 26-24
• 1976 Peach, lost to Kentucky, 21-0
• 1977 Liberty, lost to Nebraska, 21-17
1979 Gator, defeated Michigan, 17-15 1080 Bluebernet, defeated Taura, 16-7
 1980 Bluebonnet, defeated Texas, 16-7 1981 Gator, defeated Arkansas, 31-27
1982 Sun, defeated Texas, 26-10
• 1983 Peach, lost to Florida State, 28-3
• 1986 Aloha, lost to Arizona, 30-21
• 1993 Peach, defeated Mississippi St., 21-17
 1993 Gator, lost to Alabama, 24-10
• 1994 Sun, lost to Texas, 35-31
• 1995 Carquest, defeated Arkansas, 20-10
• 1997 Gator, defeated West Virginia, 20-13
1998 Gator, defeated Virginia Tech, 42-3 1008 Las Vagas, defeated SDSLL 20, 12
 1998 Las Vegas, defeated SDSU, 20-13 2001 Peach, defeated Auburn, 16-10
 2001 Continental Tire, lost to Boston College, 37-24
• 2008 Meineke Car Care Bowl, lost to WVU, 31-30
• 2009 Meineke Car Care Bowl, lost to Pittsburgh, 19-17
• 2010 Franklin American Mortgage Music City Bowl,
defeated Tennessee, 30-27 (2OT)
 2011 Advocare V100 Independence Bowl,
lost to Missouri, 41-24
2013 Belk Bowl, defeated Cincinnati, 39-17 2014 Quick Lang Bowl, lost to Butgers, 40, 21
 2014 Quick Lane Bowl, lost to Rutgers, 40-21 2015 Russell Athletic Bowl, lost to Baylor, 49-38
 2015 Russell Athletic Bowl, lost to Baylor, 49-38 2016 Sun Bowl, lost to Stanford, 25-23
 2010 Sun Bowl, lost to Staniord, 23-23 2019 Military Bowl, defeated Temple, 55-13
 2020 Orange Bowl, lost to Texas A&M, 41-27
• 2021 Duke's Mayo Bowl, lost to South Carolina, 38-21
2022 Holiday Bowl, lost to Oregon, 28-27
UNC IN OT GAMES (6-10)
1. W, 37-34 vs. NC State in Charlotte
(11/28/98)
 L, 24-31 at Georgia Tech (10/9/99) L, 47-49 (3OT) vs. Syracuse (9/6/03)
4. L, 30-33 vs. Maryland (11/12/05)
5. W, 20-14 vs. Duke (11/24/07)
J. VV, 20 14 VJ. DURC (11/24/07)

6. L, 13-16 at Virginia (10/18/08)

12. L, 27-34 at Pitt (11/14/19)

13. L, 23-30 at Pitt (11/11/21)

14. L, 27-30 vs. NC State (11/25/22)

15. W, 40-34 vs. App State (9/9/23) 16. W, 47-45 (2OT) vs. Duke (11/11/23)

W, 30-27 vs. Tennessee (12/30/10)

W, 30-27 at Virginia Tech (11/21/15)

L, 37-40 (2OT) at Syracuse (10/20/18) 10. L, 28-34 vs. NC State (11/24/18)

11. L, 41-43 (6OT) at Virginia Tech (10/19/19)

7.

8.

9.

	ALL-AMERICANS DT TEAN
1929	Ray Farris
1933	George Barclay
1934	George Barclay*, Jim Hutchins
1935	Don Jackson
1936	Andy Bershak
1937	Andy Bershak*
1938	Steve Maronic*
1939	George Stirnweiss, Jim Lalanne,
1939	-
10.10	Paul Severin*
1940	Paul Severin*
1943	Ray Poole
1946	Charlie Justice
1947	Charlie Justice, Walt Pupa
1948	Charlie Justice*, Art Weiner*,
	Len Szafaryn
1949	Charlie Justice*, Art Weiner*,
	Ken Powell*
1950	Irv Holdash*
1958	Al Goldstein*, Phil Blazer
1961	Jim LeCompte
1963	Bob Lacey*
1964	Ken Willard
1969	Ed Chalupka
1909	Don McCauley*
	Ron Rusnak*, Jerry Sain
1972	Ken Huff*, Charles Waddell*
1974	·
1976	Mike Voight, Mark Cantrell
1977	Dee Hardison*, Mike Salzano
1979	Ricky Barden*, Ron Wooten
1980	Ron Wooten*, Amos Lawrence,
	Donnell Thompson, Lawrence Taylor*,
	Rick Donnalley
1981	Greg Poole, David Drechsler*
1982	David Drechsler*, William Fuller*
1983	William Fuller*, Brian Blados*,
	Ethan Horton
1986	Harris Barton*, Derrick Fenner
1987	Carlton Bailey
1988	Jeff Garnica
1989	Pat Crowley*
1990	Kevin Donnalley
1992	Randall Parsons, Natrone Means
1993	Bracey Walker*
1994	Marcus Jones
1995	Marcus Jones*
1996	Dre' Bly*, Greg Ellis, Brian Simmons,
	Freddie Jones
1997	Dre' Bly*, Greg Ellis*, Brian
	Simmons*, Kivuusama Mays
1998	Dre' Bly*
1999	Brian Schmitz*
2000	Julius Peppers*
2001	Julius Peppers*, Ryan Sims
2004	Jason Brown
2008	Trimane Goddard
2010	Quinton Coples
2012	Jonathan Cooper*, Giovani Bernard,
	Sylvester Williams
2013	Eric Ebron*, Ryan Switzer*
2015	Landon Turner*, Ryan Switzer*
2013	Dyami Brown, Michael Carter,
	Chazz Surratt*, Javonte Williams
2022	Josh Downs, Cedric Gray
	n selection
inst-redi	
	n 👝 🔨 👝 🖂

ALL-AMERICANS BY YEAR



UNC 31, South Carolina 17 Sept 2 · Bank of America Stadium Charlotte, N.C.

Drake Maye threw for 269 yards and two touchdowns and No. 21-ranked North Carolina's defense totaled nine sacks and limited South Carolina to -2 yards rushing in a 31-17 win in the Duke's Mayo Classic at Bank of America Stadium.

The victory was Mack Brown's 100th as Carolina's head coach, boosting his record to 275-144-1 overall and 100-68-1 with the Tar Heels.

UNC's defense limited the Gamecocks to just 4 of 13 on third-down attempts and 0 of 4 on fourth down. The nine sacks were the most by UNC since it had 10 vs. Wake Forest in 2000.

Jack linebackers Kameon Rucker and Amari Gainer each had two sacks. Rucker made a career-high 5.5 tackles for losses. UNC totaled 16 tackles for losses, including 65 vards in sacks.

The Tar Heels grabbed a 7-0 lead on an up-tempo drive that culminated in a short touchdown dive by Omarion Hampton. The Gamecocks tied the score less than four minutes later and later went ahead 14-10 with 5:16 left in the first half.

The Tar Heels then scored the next 21 points to build a 31-14 lead. Maye threw TD passes to Kobe Paysour and John Copenhaver and Hampton added his second 1-yard scoring run.

Maye completed his first 10 passes and sliced through the Gamecock defense in the first half, connecting on 16 of 20 attempts for 177 vards and a touchdown. He was picked off twice in the second half, but the Tar Heel defense allowed just three points after the two turnovers.

British Brooks rushed 15 times for a game-high 103 vards. It was Brooks' second career 100-yard game. He was playing for the first time since missing all of last year with a knee injury.

Paysour caught seven passes for 66 yards and a score.

Maye completed passes to nine different Tar Heels. He threw multiple TDs for the 13th time in 15 career starts.

UNC	7	10	14	0	- 31		
South Carolina	7	7	0	3	- 17		
NC - Hampton 1 ru	NC - Hampton 1 run (Coe kick)						
SC - Joyner 4 run (Jeter ki	ck)			7-7		
NC - Coe 37 FG					10-7		
SC - McDowell 1 r	un (Jete	r kick)			10-14		
NC - Paysour 34 pa	ass from	n Maye (Co	e kick)		17-14		
NC - Hampton 1 ru	un (Coe	kick)			24-14		
NC - Copenhaver	18 pass	from Maye	(Coe kick)	31-14		
SC - Jeter 26 FG					31-17		
		NC		SC			
First Downs		21		20			
Rushes-Yards		168		-2			
Passing Yards		269		353	3		
Comp-Att-Int		24-32-	2	30-	39-0		
Plays-Total Yards (Avg)	71-437	(6.2)	70-	351 (5.0)		
Punts (Avg)		2-42.5		5-4	8.4		
Fumbles-Lost		0-0		0-0			
Penalties-Yards		7-49		6-3	5		
Time of Possession	n	32:37		26:	41		

Individual Rushing Leaders (Att-Yds-TD)

NC - Brooks (15-103-0), Hampton (16-37-2), Maye (4-25-0) SC - Joyner (12-23-1)

Individual Passing Leaders (Comp-Att-INT-Yards-TD)

NC - Maye (24-32-2-269-2)

SC - Rattler (30-39-0-353-0)

Individual Receiving Leaders (Rec-Yds-TD)

NC - Paysour (7-66-1), Copenhaver (3-52-1), Morales (3-46-0), Nesbit (3-22-0), Brooks (3-18-0) SC - Legette (9-178-0), Joyner (5-13-0), Simon (4-20-0), Brown

(3-44-0), Doty (3-41-0)

UNC 40, App State 34 (2 OT)

Sept 9 · Kenan Stadium **Chapel Hill**

Omarion Hampton rushed for a career-high 234 yards and three touchdowns and Drake Maye scored the game-winner on a 13-yard run in the second overtime as Carolina beat Appalachian State, 40-34, in the home opener.

Hampton totaled the 13th-most rushing yards in a game by a Tar Heel, the first to rush for 200-plus yards since Ty Chandler vs. Wake Forest in 2001 and became the first Tar Heel to rush for five touchdowns in the first two games in at least 25 seasons.

The Mountaineers led five times in a back-andforth contest, but the Tar Heels countered by scoring on the ensuing possessions after five of the six times ASU put points on the board.

Hampton gave UNC a 7-3 lead in the second quarter on a 68-yard TD dash, his longest carry as a Tar Heel, a 27-24 lead with 9:19 to play in the fourth and he tied the game in the first overtime as he answered a Nate Noel touchdown run with a 17-yard score.

App State had tied the game on a 33-yard Michael Hughes field goal with 1:22 to play. Maye maneuvered the Tar Heels into position for a last-second winning field goal, but the kick missed wide left.

Noel scored on ASU's first possession in overtime, but the Tar Heels answered with Hampton's and Maye's touchdown runs to take a six-point lead. The Tar Heel defense held on downs to end the game.

The win snapped a six-game UNC losing streak in overtime as the Tar Heels prevailed in extra time for the first time since 2015 at Virginia Tech.

Maye threw for 208 yards, all but 43 of which came in the second half. He topped 200 passing yards for the 16th time in 16 starts as a Tar Heel.

The teams combined for 74 points, 57 first downs, 1,021 yards and 16 of 30 third-down conversions.

But it was a fourth-down stop in OT which sealed the win for the Tar Heels.

10 7

•

App State	0	10	/	10	/	0	-	34
UNC	0	10	10	7	7	6	-	40
							ASU-	
ASU- Hugh								3-0
UNC- Ham								3-7
ASU- Wilso		ss from	Aguilar	(Hughe	s kick)			10-7
UNC- Cole								.0-10
ASU- Davis				(Hughe	s kick)			7-10
UNC- Hood		(Coe ki	ck)					7-17
UNC- Coe 3								.7-20
ASU- Noel	•							4-20
UNC- Ham	pton 7	run (Co	e kick)				2	4-27
ASU- Hughes 33 FG						2	7-27	
ASU- Noel 7 run (Hughes kick)					34-27			
UNC- Ham						34-34		
UNC- Maye	e 13 rui	n (run f	ailed)				3	4-40
			AS	U		U	NC	
First Down	s		30			2	7	
Rushes-Yar	ds		44	-219		4	5-319)
Passing Yar	ds		27	5		208		
Comp-Att-I	nt		22-	-43-1		2	1-30-	0
Plays-Total	Yards	Ave.)	87	-494 (5.	7)	7	5-527	(7.0)
Punts-Ave.			2-3	37.0		2-45.0		
Fumbles-Lo	ost		2-0)		0	-0	
Penalties-Y	ies-Yards 7-70				5-60			
Time of Po	ssessio	n	33	:39		2	6:21	

Individual Rushing Leaders (Att-Yds-TD)

ASU- Noel 26-127-2, Haywood 10-42-0, Aguilar 6-42-0 UNC- Hampton 26-234-3, Maye 11-57-1, Hood 6-26-1

Individual Passing Leaders (Comp-Att-INT-Yards-TD)

ASU- Aguilar 22-43-1-275-2

Amm State 0 10 7

UNC- Maye 21-30-0-208-0

Individual Receiving Leaders (Rec-Yds-TD) ASU- Davis 7-117-1, Tucker 3-26-0, Stroman 2-34-0, Robinson

2-33-0

UNC- Paysour 8-73-0, J.J. Jones 5-91-0, Blackwell 4-13-0

Drake Maye completed 29 of 40 passes for 414 vards and two touchdowns and Nate McCollum made his first start at Kenan Stadium a memorable one with 15 receptions for 165 yards and a score as No. 20 UNC defeated Minnesota. 31-13

Mave's 414 vards were the second most in his two seasons as starter. He completed 18 of 23 for 287 vards in the first half.

McCollum's 15 catches were the fourth most by a Tar Heel in a game and were just one shy of the UNC single-game record. He had 11 catches for 130 yards in the first half, the most receptions in any half by a Tar Heel in at least 50 seasons.

Maye and McCollum connected on a 46-yard touchdown pass in the first quarter to begin the scoring. A 55-yard deep throw to tight end Kamari Morales set up a 1-yard TD run by Omarion Hampton for a 14-0 lead.

Late in the first half, Maye found the end zone again with a 19-vard strike to Bryson Nesbit.

Minnesota, which UNC was playing for the first time, closed to within 21-13, but Noah Burnette made it a two-score game with a 42-yard field goal, his first of the season, late in the third quarter.

The Tar Heels tacked on the only points in the final quarter on a 2-yard run by British Brooks.

Third down was key on both sides of the ball as the Tar Heel offense converted 12 of 17 chances (70.6%). while the Gophers managed just three first downs in 12 opportunities.

Carolina gained 519 yards, its second consecutive game with at least 500 yards.

Maye accounted for 448 of the 519 yards (86%) as he was also Carolina's second-leading rusher with 34 vards.

Power Echols led the Tar Heel defense with seven primary hits and nine total tackles. UNC held the Gophers to 303 total yards. Echolls and Armani Chatman both made interceptions, UNC's first multi-pick game since Wake Forest in 2021.

Minnesota	0	10	3	0	-	13			
UNC	7	14	3	7	-	31			
					UM-U	INC			
UNC- McCollum	46 pass fr	om Maye	(Burnette	kick)		0-7			
UNC- Hampton 1		0-14							
UM- Kesich 23 F	3				3-14				
UNC- Nesbit 19 p	ass from	Maye (Bui	nette kick	:)	3-21				
UM- Taylor 2 run	(Kesich k	ick)			10	-21			
UM- Kesich 45 FG		13	-21						
UNC- Burnette 4		13	-24						
UNC- B. Brooks 1	13	-31							

	MINN	UNC
First Downs	19	26
Rushes-Yards	31-170	37-105
Passing Yards	133	414
Comp-Att-Int	11-30-2	29-40-2
Plays-Total Yards (Ave.)	61-303 (5.0)	77-519 (6.7)
Punts-Ave.	6-42.5	3-33.7
Fumbles-Lost	0-0	0-0
Penalties-Yards	3-25	5-47
Time of Possession	26:50	33:10

Individual Rushing Leaders (Att-Yds-TD)

MINN- Taylor 22-138-1, A. Kaliakmanis 5-26-0 UNC- Hampton 13-46-1, Maye 13-34-0, B. Brooks 11-25-1 Individual Passing Leaders (Comp-Att-INT-Yards-TD) MINN- A. Kaliakmanis 11-29-1-133-0, Kramer 0-1-1-0-0 UNC- Maye 29-40-2-414-2

Individual Receiving Leaders (Rec-Yds-TD) MINN- Crooms 4-46-0, Brockington 2-43-0, Tyler 2-13-0 UNC- McCollum 15-165-1, Nesbit 4-46-1, J.J. Jones 3-64-0, Morales 2-64-0, Hampton 2-21-0, Blackwell 1-38-0

UNC 31, Minnesota 13 Sept 16 · Kenan Stadium **Chapel Hill**



Defensive back Alijah Huzzie returned a punt for a touchdown and intercepted two passes and Drake Maye threw for 296 yards and accounted for three touchdowns, including one he passed for with his left hand, in Carolina's 41-24 win at Pittsburgh.

The Tar Heels improved to 4-0 with the win, the first time they've started a season with four victories since 1997, Brown's final season in his first tenure as Carolina's head coach.

The win was UNC's seventh straight on the road.

Maye rushed for two touchdowns for the second time in his career and passed for 200-plus yards for the 18th time in as many career starts, but made the signature play of the night when he flipped a 7-yard scoring pass to Kobe Paysour with his left hand as he was surrounded by several Pitt defenders. That touchdown came with 60 seconds to play in the first half and capped a 21-point second quarter by the Tar Heels.

The Panthers scored touchdowns on each of their first two possessions to lead 14-7 early in the second quarter. Maye scored from a yard out and Huzzie returned a punt 52 yards for a score to give UNC a lead it would not relinquish.

Huzzie's punt return was Carolina's first for a score in five years and was UNC's first punt return this season.

Omarion Hampton got the Tar Heels on the board in the first quarter, his fourth straight game with a rushing touchdown, and led UNC with 66 rushing yards.

J.J. Jones hauled in six receptions for a career-high 117 yards.

Carolina scored its first 35 points in less than 13 minutes with the ball. The Tar Heels had only four drives in the first half, a season low, but scored touch-downs on three of them. UNC led 28-17 at the half despite having the ball for only 9:33.

Huzzie intercepted Pitt backup quarterback Christian Veilleux twice in the second half. Kaimon Rucker had two sacks for 36 yards, the second time in the first four games he had multiple sacks.

Carolina won at Pitt for the first time since 2017.

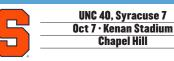
UNC 7	21	13	0	-	41	
Pittsburgh 7	10	7	0	-	24	
				UNC-	Pitt	
Pitt- Hammond 7 run (Sa	uls kick)				0-7	
UNC- Hampton 3 run (Bu	rnette kick)				7-7	
Pitt- Carter 1 run (Sauls k	ick)			7	7-14	
UNC- Maye 1 run (Burnet	te kick)			14	1-14	
UNC- Huzzie 52 punt retu	ırn (Burnette ki	ck)		21	L-14	
Pitt- Sauls 44 FG				21	L-17	
UNC- Maye 7 pass to Pay	sour (Burnette	kick)	28-17			
UNC- Maye 1 run (Burnet	35-17					
UNC- Burnette 43 FG			38-17			
Pitt- K. Johnson 100 kicko	off return (Sauls	kick)	38-24			
UNC- Burnetts 48 FG				41	L-24	
	UNC		Pit	t		
First Downs	22		18			
Rushes-Yards	39-77		27-	110		
Passing Yards	296		194			
Comp-Att-Int	Comp-Att-Int 22-30-0					
Plays-Total Yards (Avg)	60-304 (5.1					
Punts (Ave.)	3-50.7					
Fumbles-Lost	Fumbles-Lost 0-0					
Penalties-Yards	3-29 11-84					
Time of Possession	28:	53				

Individual Rushing Leaders (Att-Yds-TD) UNC- Hampton 18-66-1, Brooks 8-12-0, Maye 10-3-2 Pitt- Hammond Jr. 14-83-1, K. Johnson 3-20-0

Individual Passing Leaders (Comp-Att-INT-Yards-TD) UNC- Maye 22-30-0-296-2

Pitt- Jurkovec 11-15-0-109-0, Veilleux 7-18-2-85-0 Individual Receiving Leaders (Rec-Yds-TD)

Individual Receiving Leader's (Rec-Yds-FD) UNC- J.J. Jones 6-117-0, McCollum 5-47-0, Paysour 3-39-1, Copenhave 2-53-0, Hampton 2-22-0, Nesbit 2-11-0 Pitt- Mumpfield 8-90-0, Hammond Jr. 3-11-0, Bartholomew 2-59 0, Revnolds 2-27-0



Drake Maye completed 33 of 47 passes for 442 yards and three touchdowns and the Tar Heel defense held the Orange to seven points and 11 first downs as UNC improved to 5-0 with its most lopsided win in seven games in the series.

No. 14 Carolina dominated, out-gaining the Orange, 644 to 221, producing 33 first downs and more than 37 minutes time of possession.

The 644 yards were the 10th most in UNC history. The 11 first downs were the fewest by an opponent since Idaho had nine in 2012.

Maye scored on a 1-yard run to give UNC a 10-0 lead in the first quarter, then added touchdown passes of 23 yards to Bryson Nesbit, 1 yard to John Copenhaver and 77 yards on an acrobatic, juggling catch-and-run by Kobe Paysour.

Maye compiled a season-high 497 total yards, his second-most career and the fourth-most ever in a game by a Tar Heel.

Maye finished the game one completion and six yards shy of his career bests. He became the fourth Tar Heel quarteback with three career 400-yard passing games.

Carolina led 10-0 after one quarter and 27-0 at halftime. Maye completed one more pass in the first half (23) than the Orange ran plays from scrimmage.

UNC totaled 424 yards and 23 first downs in the first half, while Syracuse had four first downs and 70 yards.

The Orange began the third period with an 80-yard scoring drive to get on the board, but the Tar Heels scored 13 points on their next three possessions to pull away.

Eleven Tar Heels caught passes from Maye, including Nate McCollum (seven for 135 yards), Tez Walker (six in his UNC debut), Nesbit (five for 79 yards) and Paysour (three for 100 yards).

Noah Burnette made a career-high four field goals. Carolina improved to 5-0 for the first time since 1997 and the second time since 1983.

It was the fifth time in as many games this season the Tar Heels scored 30 or more points.

Syracuse	0	0	7	0	-	7		
UNC	10	17	10	3	-	40		
					SU-L	JNC		
UNC- Burnette 29 FG 0-3								
UNC- Maye 1 run (Bu	Irnett	e kick)			C)-10		
UNC- Nesbit 23 pass	from	Maye (Bu	rnette kick	:)	C)-17		
UNC- Copenhaver 1	pass fi	rom Maye	(Burnette	kick)	C)-24		
UNC- Burnette 24 FG	i				C)-27		
SU- Allen 1 run (Denaburg kick) 7-27								
UNC- Burnette 36 FG 7-30								
UNC- Paysour 77 pass from Maye (Burnette kick) 7-37								
UNC- Burnette 31 FG 7-40						-40		
		SU		UN				
First Downs		11		33				
Rushes-Yards		28-92		48	-202			
Passing Yards		129		44	2			
Comp-Att-Int		16-23-	2	33	-49-0			
Plays-Total Yards (Av	g)	51-221	L (4.3)	97	-644	(6.6)		
Punts (Avg)		6-44.2		1-0	0.0			
Fumbles-Lost		1-0		1-1	1-1			
Penalties-Yards		7-53		5-5	5-55			
Time of Possession		22:44		37	:16			

Individual Rushing Leaders (Att-Yds-TD)

SU- Allen 11-38-1, Shrader 10-28-0, Del Rio Wilson 1-14-0 UNC- Hampton 15-78-0, Maye 14-55-1, B. Brooks 6-25-0, C. Hood 7-23-0

Individual Passing Leaders (Comp-Att-INT-Yards-TD) SU- Shrader 15-21-1-124-0, Del Rio Wilson 1-2-1-5-0 UNC- Maye 33-47-0-442-3, Harrell 0-2-0-0-0 Individual Receiving Leaders (Rec-Yds-TD)

SU- Hatcher 6-85-0, Villari 4-11-0, D. Briwn 3-25-0, Allen 3-8-0 UNC- McCollum 7-135-0, Walker 6-43-0, Nesbit 5-79-1, Paysour 3-100-1, Hampton 3-25-0, J.J. Jones 2-22-0, Morales 2-16-0, B. Brooks 2-9-0



Drake Maye and Tez Walker connected three times for touchdowns and Omarion Hampton rushed for 197 yards and a touchdown and caught a Maye pass for another score in Carolina's 41-31 win over Miami in a matchup of top-25 teams under the lights at Kenan Stadium.

The 12th-ranked Tar Heels trailed for the first time this season at halftime (17-14) but scored the next 24 points to pull ahead 38-17 four minutes into the fourth quarter.

Carolina rushed for 235 yards and Maye threw for 273 as the Tar Heels amassed 500-plus yards for the third time in four home games this season.

Walker made six receptions for 135 yards and hauled in three scoring strikes from Maye – from 18 yards to open the scoring in the first quarter and from 56 and 33 yards in a span of 5:01 early in the third quarter to give UNC the lead. It was the first three-touchdown catch game by a Tar Heel since Josh Downs at Wake Forest in 2022.

Miami sacked Maye five times (only once after the first play of the second quarter) and the Tar Heels hurt themselves with 14 accepted penalties for 147 yards, but Carolina didn't turn the ball over and forced a season-high four turnovers (interceptions by Cedric Gray and Gio Biggers and two fumbles).

It was Carolina's fifth consecutive win over the Hurricanes. The Tar Heels have averaged 40.6 points in those five wins.

Carolina improved to 6-0 for the first time since 1997 and only the second season since 1983.

It was the 15th time in 20 career starts Maye threw multiple touchdown passes and was his fifth with four or more.

Carolina topped the 30-point mark for the sixth straight time to open the season, a feat it accomplished only one other time in 1914.

Gray made his 300th career tackle and led UNC with 10 tackles, including a tackle for a loss, and had an interception and fumble recovery.

Miami	0	17	0	14	-	31
UNC	7	7	21	6	-	41
				ι	IM-L	JNC
UNC- Walker 18	pass from	Maye (Bu	rnette kick)		0-7
UM- Restrep 18	bass from	Van Dyke	(Borregale	s kick)		7-7
UM- George 35 pass from Van Dyke (Borrgales kick)						4-7
UNC- Hampton 2 run (Burnette kick)						l-14
UM- Borregales 28 FG						-14
UNC- Walker 56	pass from	Maye (Bu	rnette kick)	17	7-21
UNC- Walker 33	pass from	Maye (Bu	rnette kick)	17	-28
UNC- Hampton 4	pass from	n Maye (B	urnette kic	k)	17	-35
UNC- Burnette 34 FG						7-38
UM- Restrepo 13 pass from Van Dyke						I-38
UNC- Burnette 2	UNC- Burnette 23 FG					
UM- B. Smith 54	pass from	n Van Dyke	e (Borregale	es kick)	31	-41

	UM	UNC
First Downs	28	24
Rushes-Yards	27-91	43-235
Passing Yards	391	273
Comp-Att-Int	31-49-2	17-33-0
Plays-Total Yards (Avg)	76-482 (6.3)	76-508 (6.7)
Punts (Avg)	4-45.0	6-38.3
Fumbles-Lost	2-2	1-0
Penalties-Yards	7-69	14-147
Time of Possession	30:04	29:56

Individual Rushing Leaders (Att-Yds-TD)

UM- Parrish Jr. 13-73-0, Chaney Jr. 5-23-0, Allen 2-13-0 UNC- Hampton 24-197-1, Walker 2-19-0, Brooks 5-15-0, Maye 10-10-0

Individual Passing Leaders (Comp-Att-INT-Yards-TD)

UM- Van Dyke 31-48-2-391-4 UNC- Maye 17-33-0-273-4

Individual Receiving Leaders (Rec-Yds-TD)

UM- Restrepo 11-96-2, George 6-125-1, Horton 4-52-0, B. Smith

3-90-1, Young 2-20-0 UNC- Walker 6-132-3. McCollum 3-19-0, J.J. Jones 2-54-0. Copen-

UNC- Walker 6-132-3, McCollum 3-19-0, J.J. Jones 2-54-0, Copenhaver 2-35-0, Hampton 2-20-1, Nesbit 2-13-0



Virginia 31, UNC 27 Oct 21 · Kenan Stadium **Chapel Hill**

Tony Muskett threw a 14-yard touchdown pass to Malik Washington with 8:52 to play and Virginia held on for a 31-27 win over previously undefeated and 10th-ranked Carolina for the Cavaliers' first-ever road win over a Top 10 team.

Virginia ran 54 times for 228 yards, had nearly a 14-minute advantage in time of possession, gained a decisive edge in field position and won third down on both sides of the ball to pull the upset. The Cavaliers converted 8 of 18 third downs (and 2 of 3 on fourthdown), while UNC was 4 of 13 on third down and failed to convert a pair of fourth-down tries.

Carolina trailed 7-0 and 14-7 in the first quarter, but rallied to take a 17-14 lead into halftime behind two Drake Maye touchdown passes (25 yards to Tez Walker and 62 to Bryson Nesbit) and a 43-yard field goal by Noah Burnette.

Maye rushed for a score on UNC's first second-half possession to increase the lead to 10, but the Cavaliers, who entered the game 1-5, scored 17 of the game's final 20 points.

Burnette converted a short field goal to give UNC its final lead of the game with 12:08 to play, but UVA answered with a seven-play, 73-yard drive capped by Muskett-to-Washington's go-ahead touchdown.

Virginia nearly made it a two-score game, but Mike Hollins, who rushed for three touchdowns, was stripped of the ball near the goal line by Armani Chatman.

Maye then connected on two long passes to march the Tar Heels to the UVA 18, but the drive stalled after a sack and three straight incompletions.

Maye was 24 for 48 and threw for 347 yards, but had half a dozen passes dropped. Omarion Hampton rushed 19 times for 112 yards and Walker made 11 catches for 146 yards.

A key difference came in the punting game as UVA averaged 50.2 yards on five kicks, while the Tar Heels averaged 33.7 on six. Virginia began three drives in UNC territory and scored on two, while the Tar Heels began just one drive past their 25-yard line.

10

7

- 31

14 0



Georgia Tech 46, UNC 42 Oct 28 · Bobby Dodd Stadium Atlanta, Ga.

Georgia Tech quarterback Haynes King passed for four touchdowns and Dontae Smith gained 178 of the Yellow Jackets' 348 rushing yards in a wild 46-42 win in Atlanta over the 17th-ranked Tar Heels.

The teams combined for 88 points, 54 first downs, and 1,212 total yards. Both teams averaged at least eight yards per play and the Yellow Jackets rushed for 246 yards in the final quarter.

Carolina led by 14 points twice in the first half and by 11 early in the fourth quarter before the Yellow Jackets scored the final two touchdowns, the latter a 5-yard pass on third down from King to Brett Seither, who tapped his left foot inbounds to secure the goahead score with 4:28 to play.

UNC scored touchdowns in all four quarters (a pair in each of the first two) and held Tech scoreless in the first and third quarters. But the Jackets scored 24 second-quarter points and 22 in the final 12:02.

Omarion Hampton rushed for 153 yards and two touchdowns on a career-high 29 attempts and added a four catches for a career-high 41 yards.

Drake Maye threw for 310 yards and two touchdowns and also scored on a 14-yard run, which gave UNC a 35-24 lead midway through the third period.

Tech pulled within 35-32 on a 4-yard run by Jamal Haynes and two-point conversion, but Tychaun Chapman helped UNC restore its double-digit lead. Chapman returned the ensuing kickoff 52 yards (UNC's longest return of the season). Two players later Maye found Chapman for 35 yards and a touchdown.

Georgia Tech answered immediately as Smith raced 70 yards for a score on the Jackets' second play from scrimmage. Maye directed the Tar Heels to the Tech 21, but Noah Burnette pushed wide a 39-yard field goal, his first miss of the season in a dozen tries.

On the next play, King rushed 52 yards, setting up his winning pass to Streither.

It was Carolina's third straight loss to Georgia Tech and UNC's 10th loss in its last 13 games against the Yellow Jackets in Atlanta.

UNC	7	10	7	3	- 27
				U١	/A-UNC
UVA- Hollins 11 run (Bettr	idge kick)			7-0
UNC- Walker 25 pass from Maye (Burnette kick)					
UVA- Hollins 3 run (E	Bettri	dge kick)			14-7
UNC- Nesbit 62 pass	from	Maye (Bur	nette kick)	14-14
UNC- Burnette 43 FG					14-17
UNC- Maye 3 run (Bu	rnet	te kick)			14-24
UVA- Hollins 1 run (B	ettrio	dge kick)			21-24
UVA- Bettridge 45 FG					
UNC- Burnette 27 FG					
UVA- Washington 14	pass	from Musk	ett (Bettri	dge kick)	31-27
		UVA		UNC	:
First Downs		26		26	
Rushes-Yards		54-228		29-1	.43
Passing Yards 206 34				347	
Comp-Att-Int		20-30-1		24-4	8-1
Plays-Total Yards (Avg	3)	84-436	(5.2)	77-4	90 (6.4)
Punts (Avg)		5-50.2		6-33	1.7
Fumbles-Lost		2-1		0-0	
Penalties-Yards		6-40		6-58	3

Individual Rushing Leaders (Att-Yds-TD) UVA- Jones 14-67-0, Hollins 15-66-3, Muskett 12-66-0, Pace

37:06

11-30-0 UNC- Hampton 19-112-0, Maye 6-17-1, Brooks 3-7-0 Individual Passing Leaders (Comp-Att-INT-Yards-TD)

UVA- Muskett 20-30-1-208-1-30

UNC- Maye 24-48-1-347-2-62

Time of Possession

Virginia

Individual Receiving Leaders (Rec-Yds-TD) UVA- Washington 12-115-1, Wood Jr. 3-62-0, Fields 1-13-0, Jones 1-10-0

UNC- Walker 11-146-1, J.J. Jones 5-45-0, Nesbit 3-93-1, McCollum 2-11-0, Chapman 1-33-0, Hampton 1-19-0

UNC	14	14	7	7	- 42	
Georgia Tech	0	24	0	22	- 46	
					UNC-GT	
UNC- Nesbit 14 pa	ass from I	Maye (Bu	rnette kick)	7-0	
UNC- Hampton 17	7 run (Bui	rnette kic	k)		14-0	
GT- Rutherford 42	pass fro	m King (B	irr kick)		14-7	
UNC- Brooks 7 rui		21-7				
GT- Sither 35 pass		21-14				
GT- Rutherford 14	pass from	m King (B	irr kick)		21-21	
UNC- Hampton 3	run (Burr	ette kick)		28-21	
GT- Birr 40 FG					28-24	
UNC- Maye 14 rui	n (Burnet	te kick)			35-24	
GT- Haynes 4 run	(Rutherfo	ord pass f	rom King)		35-32	
UNC- T. Chapman	e kick)	42-32				
GT- Smith 70 run	GT- Smith 70 run (Birr kick)					
GT- Seither 5 pass	from Kin	g (Birr kid	:k)		42-46	

	UNC	GT
First Downs	25	29
Rushes-Yards	47-267	48-348
Passing Yards	269	287
Comp-Att-Int	17-25-0	23-30-1
Plays-Total Yards (Avg)	72-577 (8.0)	78-635 (8.1)
Punts (Avg)	4-37.5	2-48.5
Fumbles-Lost	1-1	0-0
Penalties-Yards	8-65	3-19
Time of Possession	32:04	27:56

Individual Rushing Leaders (Att-Yds-TD)

UNC- Hampton 29-153-2, Maye 10-58-1, Brooks 8-56-1 GT- Smith 22-178-1, King 8-90-0, Haynes 14-80-1

Individual Passing Leaders (Comp-Att-INT-Yards-TD) UNC- Maye 17-25-0-310-2 GT- King 23-30-1-287-4

Individual Receiving Leaders (Rec-Yds-TD)

UNC- Hampton 4-41-0, Nesbit 3-89-1, Walker 3-76-0 GT- Singleton 8-117-0. Rutherford 6-83-2. Seither 2-40-2



Drake Maye passed for four touchdowns, Omarion Hampton rushed for 144 yards and two scores and cracked the 1,000-yard mark as Carolina scored a season-high 59 points in just over 21 minutes of possession in a 59-7, non-conference win over Campbell.

The game was tied 7-7 after the first quarter as the Camels gained 109 yards and possessed the ball for more than nine minutes. Hampton ripped off a 54-yard touchdown run with 8:56 to play in the half to score the first of 52 straight points for the Tar Heels.

The Tar Heel defense forced five punts and three turnovers and Campbell missed a field goal over nine possessions following the Camels' first-quarter touchdown.

Cedric Gray made a team-high nine tackles, including two sacks and a third tackle for a loss and forced a fumble.

Maye averaged 15.3 yards per completion and tossed scoring passes of 10 and 31 yards to Dez Walker, 25 yards to John Copenhaver and 21 yards to J.J. Jones. It Maye's sixth career game passing for four or more touchdowns. He moved past 7,000 career passing yards and 8,000 total offense yards.

Hampton became the first Tar Heel with four straight 100-yard games since Gio Bernard in 2012. He increased his nine-game rushing total to 1,067, becoming the first Tar Heel to top the 1,000-yard mark in that few games since Bernard hit 1,000 in eight games in 2012.

Carolina scored 21 points in the second quarter to build a 28-7 advantage, added 17 points in the third quarter and 14 in the fourth.

Conner Harrell replaced Maye in the third quarter. Harrell recorded his first career completion to Andre Greene Jr., scored his first touchdown on a 61-yard run and threw his first scoring strike on a 41-yard deep pass to Chris Colliver.

Carolina totaled 594 yards, 276 on the ground and 318 through the air. It was UNC's sixth game this season with 500 or more total offense yards.

Campbell	7	0	0	0	-	7
UNC	7	21	17	14	-	59
				(CU-L	JNC
UNC- Walker 10) pass from	Maye (Bu	Irnette kick	:)		0-7
CU- Fitzgerald 1	9 pass fror	n H. Willia	ams (Dowd	en kick)		7-7
UNC- Hampton 54 run (Burnette kick)						-14
UNC- Walker 31 pass from Maye (Burnette kick)						-21
UNC- Hampton	4 run (Buri	nette kick)		7	-28
UNC- Copenhav	er 25 pass	from May	e (Burnette	e kick)	7	-35
UNC- J.J. Jones 21 pass from Maye (Burnette kick)						-42
UNC- Burnette 43 FG						-45
UNC- Harrell 61 run (Burnette kick)						-52
UNC- Colliver 4	1 pass from	Harrell (Burnette ki	ck)	7	-59

	Campbell	UNC
First Downs	20	26
Rushes-Yards	42-102	33-276
Passing Yards	185	318
Comp-Att-Int	25-37-1	21-28-0
Plays-Total Yards (Avg)	79-287 (3.6)	61-594 (9.7)
Punts (Avg)	6-38.5	4-44.2
Fumbles-Lost	3-3	0-0
Penalties-Yards	9-60	10-98
Time of Possession	38:26	21:34

Individual Rushing Leaders (Att-Yds-TD)

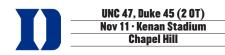
CU- H. Williams 11-51-0. McDowell 14-42-0. McKav 11-22-0 UNC- Hampton 15-144-2, B. Brooks 10-64-0, Harrell 2-61-1

Individual Passing Leaders (Comp-Att-INT-Yards-TD)

CU- H. Williams 25-37-1-185-1 UNC- Maye 16-23-0-244-45, Harrell 4-4-0-71-1, Boaz 1-1-0-3-0

Individual Receiving Leaders (Rec-Yds-TD)

CU- Anderson 9-102, 0, Fitzgerald 6-43-1, Wilkins 4-12-0 UNC- Nesbit 6-78-0, J.J. Jones 3-43-1, Doc Chapman 2-50-0, Walker 2-41-2, Morales 2-13-0, Culliver 1-41-1, Copenhaver 1-25-1



Drake Maye scored on a 5-yard run and added a two-point pass to John Copenhaver in the second overtime as No. 24 UNC held off Duke, 47-45, in the third-highest scoring game in series history.

Noah Burnette sent the game to overtime with a 43-yard field goal as time expired, his sixth in as many attempts, which tied the single-game UNC record.

It was UNC's second double-overtime win of the season (the Tar Heels had won two overtime games from 2008-2022).

Maye was 28 for 43 for 342 yards, tossed a 15yard touchdown to Bryson Nesbit and rushed for two scores. The Nesbit touchdown gave the Tar Heels a 33-29 lead with 1:55 to play, but the Blue Devils regained lead with 41 seconds remaining in regulation. On fourth and 7 from the UNC 30. Duke guarterback Grayson Loftis connected with Jordan Moore for a touchdown, their third of the game.

Maye moved the Tar Heels into field goal range, completing four straight passes, the last of which went to Nesbit for 14 yards to the Duke 25. UNC called timeout with three seconds to play and Burnette connected from 43 to tie the game. He earlier made kicks from 23, 31, 25 and 27 yards and added a 24-varder in the first overtime to tie the game again at 39-all.

In the second OT, Omarion Hampton rushed three times for 20 yards to set up Maye's go-ahead dash from the 5.

Hampton carried a career-high 31 times for 169 yards. He became the first Tar Heel to run for 100 or more yards in five straight games since Gio Bernard in 2011 and just the sixth Tar Heel ever to accomplish that.

Tez Walker had seven catches for a career-best 162 yards.

It was Mack Brown's 13th consecutive win over the Blue Devils, including each year beginning in 2019.

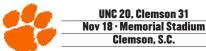
Duke	0	14	0	22	3	6	-	45	
UNC	10	6	3	17	3	8	-	47	
							DU-	UNC	
UNC- Ma	ye 1 run	(Burne	tte kick)				0-7	
UNC- Bur	nette 23	FG						0-10	
UNC- Bur	nette 31	FG						0-13	
DU- J Moore 10 pass from Loftis (Pelino kick) 7-13									
DU- Loftis 3 run (Pelino kick) 14-13									
UNC- Burnette25 FG 14-16									
UNC- Bur	nette 27	FG					1	4-19	
UNC- Har	npton 2	run (Bu	irnette	kick)			14-26		
DU- Wate	ers 13 rur	n (Pelin	o kick)				2	1-26	
DU- Wate	ers 23 rui	n (Calh	ous pas	s from L	oftis)		2	9-26	
UNC- Nes	bit 15 pa	ass fror	n Maye	(Burnet	te kick)		2	9-33	
DU- J. Mo	ore 30 p	ass fro	m Lofti:	s (Pelino	kick)		3	6-33	
UNC- Bur	nette 43	FG					3	6-36	
DU- Pelin	o 49 FG						3	9-36	
UNC- Bur	nette 24	FG					3	9-39	
UNC- Ma	ye 5 run	(Coper	haver p	bass fron	n Maye)	3	9-47	
DU- J. Mo	ore 6 pa	ss fron	n Loftis	(pass fai	led)		4	5-47	
			D.	iko					

	Duke	UNC
First Downs	22	30
Rushes-Yards	43-179	44-195
Passing Yards	200	342
Comp-Att-Int	17-29-0	28-43-1
Plays-Total Yards (Avg)	72-379 (5.3)	87-537 (6.2)
Punts (Avg)	5-39.4	1-38.0
Fumbles-Lost	0-0	1-0
Penalties-Yards	8-83	3-20
Time of Possession	31:24	28:36

Individual Rushing Leaders (Att-Yds-TD)

DU- Waters 20-117-2, Coleman 12-47-0, J. Moore 2-10-0 UNC- Hampton 31-169-1, Maye 12-22-2 Individual Passing Leaders (Comp-Att-INT-Yards-TD) DU- Loftis 16-28-0-189-3 UNC- Mave 28-43-1-342-1 Individual Receiving Leaders (Rec-Yds-TD) DU- J. Moore 6-88-3, Calhoun 6-64-0, Dalmolin 2-26-0

UNC- Hampton 8-47-0, Walker 7-162-0, Nesbit 7-68-1



Clemson, S.C.

Will Shipley and Phil Matah rushed for a combined 210 yards and two touchdowns and Clemson forced two turnovers inside the 5-yard line to thwart Tar Heel scoring chances as the Tigers knocked off No. 22 Carolina, 31-20, in UNC's first trip to Death Valley in nine seasons.

Clemson spotted the Tar Heels an early 7-0 lead on a 33-yard touchdown pass from Drake Maye to J.J. Jones, but scored the next 21 points to secure control of the game.

The Tar Heels appeared to have taken a 14-0 first-quarter lead on a 64-yard touchdown run by Omarion Hampton, but cornerback Nate Wiggins stripped the ball out of Hampton's hands at the 1-yard line. The ball rolled out of the end zone for a touchback on what proved to be the biggest play of the game.

Hampton, who also lost a fumble at the Clemson 5-yard line on UNC's first possession (his first lost fumbles of the season), rushed for a game-high 178 yards and two second-half touchdowns.

He became the first Tar Heel to rush for 100 yards in six consecutive games since Don McCauley accomplished that in a UNC-record eight straight games (including a bowl game) in 1970. It was Hampton's seventh 100-yard game of the season. He became the first Tar Heel to rush for 100 yards vs. Clemson since quarterback Darian Durant gained 110 in 2003 and his 178 yards were the most by a Tar Heel vs. the Tigers since Mike Voight rushed for 228 in 1975.

Clemson's pass rush sacked Drake Maye four times and pressured him on six other plays and held Maye to 16 of 36 passing for 209 yards.

Cade Klubnik tied the game at 7 with a 3-yard pass to Jake Bringingstool and gave the Tigers the lead for good on a 3-yard dive to the goal line late in the first ĥalf.

Hampton broke free for a 55-yard scoring run to close within 21-14 with 6:20 to play in the third, but the Tigers responded with a 75-yard drive in six plays capped by Shipley's 33-yard run to regain the 14-point lead.

UNC	7	0	7	6	-	20	
Clemson	0	14	14	3	-	31	
					UNC	-CU	
UNC- J.J. Jones 33 p	ass fro	om Maye (B	urnette l	(ick)		7-0	
CU- Bringingstool 3	pass f	rom Klubnil	< (Weitz l	kick)		7-7	
CU- Klubnik 3 run (7	-14				
CU- Matah 3 run (V	7	-14					
UNC- Hampton 55	run (Bเ	urnette kick)		14	-21	
CU- Shipley 33 run	(Weitz	kick)			14	-28	
CU- Weitz 21 FG	CU- Weitz 21 FG						
UNC- Hampton 3 ru	ın (pas	s failed)			20-31		
		UNC		CI	Clemson		
First Downs		19		25	;		
Rushes-Yards		32-248		55	5-247		
Passing Yards		209		21	.9		
Comp-Att-Int		16-37-1	L	21	-34-0		
Plays-Total Yards (A	vg)	69-457	(6.6)	89	-466	(5.2)	
Punts (Avg)		5-42.0		6-	47.5		
Fumbles-Lost		2-2		2-	2		
Penalties-Yards		10-75		7-	58		
Time of Possession		21:49		38	3:11		

Individual Rushing Leaders (Att-Yds-TD)

UNC- Hampton 19-178-2, Maye 10-67-0 Clemson- Shipley 18-126-1, Matah 23-84-1, Klubnik 12-44-1 Individual Passing Leaders (Comp-Att-INT-Yards-TD)

UNC- Maye 16-36-1-209-1 Clemson- Klubnik 21-32-0-219-1

_

Individual Receiving Leaders (Rec-Yds-TD) UNC- J.J. Jones 5-60-1, Walker 4-70-0, McCollum 3-23-0, Nesbit

2-29-0 Clemson- Stellato 6-50-2, Brown 6-32-0, Briningstool 3-20-1,

Randall 2-57-0, Shipley 2-53-0



NC State 39. UNC 20 Nov 25 · Carter-Finley Stadium Raleigh, N.C.

Brennan Armstrong passed for 334 yards and three touchdowns and led NC State to scores on its first eight possessions in a 39-20 win over the Tar Heels.

Carolina punted four times and lost a fumble the first five times it had the ball, and by the time Drake Maye hit tight end John Copenhaver for a 15-yard touchdown late in the second guarter the Wolfpack led 23-7.

Maye threw for 254 yards and two touchdowns and rushed for a career-best 106 yards and another score, but the Wolfpack held the Tar Heel offense to zero first-quarter completions and only 76 total yards in building a 26-7 lead after 30 minutes.

NC State led 6-0 after the first guarter on a pair of Brayden Narveson field goals, then scored 20 points in the second quarter. Armstrong threw a pair of touchdown passes to freshman wide receiver KC Concepcion and the Pack added two field goals, one of which came as the half expired.

The teams traded a pair of touchdowns in the third quarter. Maye scored on a 1-yard run and connected with Tez Walker for a touchdown from 21 yards out (Walker fumbled at the 1 and recovered the ball in the end zone for the score).

Carolina scored a season-low 20 points for the second week in a row.

NC State gained a season-high 504 yards, converted 8 of 16 third-down chances, had 40:06 time of possession and was plus-three in turnovers.

First-team All-ACC running back Omarion Hampton rushed nine times for 28 yards, both season lows.

UNC	0	7	13	0	-	20
NCSU	6	20	13	0	-	39
				U	NC-N	
NCSU- Narveson	32 FG					0-3
NCSU- Narveson						0-6
NCSU- Concepcio)-13
NCSU- Concepcio		from Armst	rong (Narv	eson kic	·)-20
NCSU- Narveson 2)-23
UNC- Copenhave		rom Maye (Burnette k	ick)		7-23
NCSU- Narveson	-					7-26
NCSU- Collins 20			Narveson	kick)		7-33
UNC- Maye 1 run					14	1-33
NCSU- Mimms III					14	1-39
UNC- Walker 0 pa	ss from M	aye (pass fa	iled)		20)-39
		UNC			SU	
First Downs		21		27		
Rushes-Yards		21-130			-170	
Passing Yards		254		33	4	
Comp-Att-Int		22-38-2			-31-0	
Plays-Total Yards	(Avg)	59-384	(6.5)		-504	(6.8)
Punts (Avg)		6-38.3			88.5	
Fumbles-Lost		2-1		1-0		
Penalties-Yards		9-99		8-6		
Time of Possessi	on	19:54		40	:06	
Individual Rushi						
UNC- Maye 9-10						~ ~
NCSU- Concepcie		J, Mimms I	11 14-44-1	, Raphae	217-3	9-0,
Armstrong 9-22-		10				
Individual Passir			t-INT-Yard	IS-TD)		
UNC- Maye 22-3						
NCSU- Armstring			1			
Individual Receiv	•	•				
UNC- B. Brooks 6					-62-0	,
Nesbit 3-48-0, W						
NCSU- Concepcie	on 7-131-3	2, Lesane 5	-66-0, Col	lins 3-46	i-1, R	ozner

2-39-0. Rooks 2-32-0



2023-24 North Carolina Football Game Results All games

Team Results

	Date	Opponent		Score	Overall	Conf	Time	Attend
	09/02/2023	vs South Carolina	W	31-17	1-0	0-0	3:13	68723
	09/09/2023	App State	Wot2	40-34	2-0	0-0	3:38	50500
	09/16/2023	Minnesota	W	31-13	3-0	0-0	3:13	50500
*	09/23/2023	at Pittsburgh	W	41-24	4-0	1-0	3:27	48544
*	10/07/2023	Syracuse	W	40-7	5-0	2-0	3:04	50500
*	10/14/2023	Miami (FL)	W	41-31	6-0	3-0	3:44	50500
*	10/21/2023	Virginia	L	27-31	6-1	3-1	3:21	50500
*	10/28/2023	at Georgia Tech	L	42-46	6-2	3-2	3:27	35945
	11/04/2023	Campbell	W	59-7	7-2	3-2	3:13	47667
*	11/11/2023	Duke	Wot2	47-45	8-2	4-2	3:46	50500
*	11/18/2023	at Clemson	L	20-31	8-3	4-3	3:50	81305
*	11/25/2023	at NC State	L	20-39	8-4	4-4	3:22	56919





Team Statistics

	UNC	OPP
Scoring	439	325
Points per game	36.6	27.1
Points Off Turnovers	34	23
First Downs	300	275
Rushing	130	106
Passing	147	143
Penalty	23	26
Rushing Yardage	2365	1957
Yards gained rushing	2557	2258
Yards lost rushing	192	301
Rushing attempts	457	474
Average per rush	5.2	4.1
Average per game	197.1	163.1
TDs Rushing	28	20
Passing Yardage	3682	2908
Comp-Att-Int	274-433-9	256-408-12
Average per pass	8.5	7.1
Average per catch	13.4	11.4
Average per game	306.8	242.3
TDs Passing	25	19
Total offense	6047	4865
Total plays	890	882
Average per play	6.8	5.5
Average per game	503.9	405.4
Kick returns: #-Yards	9-152	19-485
Punt returns: #-Yards	8-111	8-31
Int returns: #-Yards	12-64	9-57
Kick return average	16.9	25.5
Punt return average	13.9	3.9
Int return average	5.3	6.3
Fumbles-Lost	8-5	15-9
Penalties-Yards	85-802	82-660
Average per game	66.8	55.0
Punts-Yards	44-1644	54-2383
Average per punt	37.4	44.1
Net punt average	36.4	38.7
Kickoffs-Yards	80-4967	58-3565
Average per kick	62.1	61.5
Net kick average	37.8	40.6
Time of possession / game	28:07	31:53
3rd-down conversion	85/173	67/171
3rd-down pct	49%	39%
4rd-down conversion	8/17	16/31





2023-24 North Carolina Football Overall Team Statistics All games

	UNC	OPP
4rd-down pct	47%	52%
Sacks by-Yards	27-207	30-137
Misc Yards	0	0
Touchdowns scored	54	40
Field goals - attempts	21-23	15-19
On-Side kicks	0-1	2-3
Red-zone scores	(50-56) 89%	(40-51) 78%
Red-zone touchdowns	(35-56) 63%	(30-51) 59%
PAT-attempts	(50-50) 100%	(36-36) 100%
2-point conversion-attempts	(1-5) 20%	(2-4) 50%
Attendance	350667	222713
Games / Avg per game	7/50095	4/55678
Neutral site games	-	1/68723

Score by Periods

Team	1st	2nd	3rd	4th	ОТ	тот
North Carolina	83	137	125	70	24	439
Opponents	41	126	61	81	16	325





Rushing

Player	gp	att	gain	loss	net	avg	td	lg	avg/g
Omarion Hampton	12	234	1456	14	1442	6.2	15	68	120.2
Drake Maye	12	112	582	133	449	4.0	9	56	37.4
British Brooks	11	71	329	11	318	4.5	2	29	28.9
Conner Harrell	4	5	61	11	50	10.0	1	61	12.5
Caleb Hood	6	15	52	9	43	2.9	1	13	7.2
Devontez Walker	8	3	24	1	23	7.7	0	20	2.9
Ben Kiernan	5	1	17	0	17	17.0	0	17	3.4
Elijah Green	5	4	14	2	12	3.0	0	9	2.4
Kellan Hood	1	2	12	0	12	6.0	0	7	12.0
Tychaun Chapman	12	1	7	0	7	7.0	0	7	0.6
John Copenhaver	12	0	3	0	3	0.0	0	3	0.3
Jordan Louie	1	1	0	0	0	0.0	0	0	0.0
Team	12	8	0	11	-11	-1.4	0	0	-0.9
Total	12	457	2557	192	2365	5.2	28	68	197.1
Opponents	12	474	2258	301	1957	4.1	20	70	163.1

Punt Returns

Player	no.	yds	avg	td	lg
Alijah Huzzie	7	112	16.0	1	52
Total	8	111	13.9	1	52
Opponents	8	31	3.9	0	11

Interceptions

Player	no.	yds	avg	td	lg
Alijah Huzzie	3	33	11.0	0	33
Armani Chatman	2	0	0.0	0	0
Don Chapman	2	7	3.5	0	7
Giovanni Biggers	1	5	5.0	0	5
Cedric Gray	1	0	0.0	0	0
Power Echols	1	0	0.0	0	0
Marcus Allen	1	0	0.0	0	0
Amare Campbell	1	19	19.0	0	19
Total	12	64	5.3	0	33
Opponents	9	57	6.3	0	17

Passing

Player	gp	effic	comp-att-int	pct	yds	td	lg	avg/g
Drake Maye	12	149.0	269-425-9	63.3	3608	24	77	300.7
Conner Harrell	4	221.1	4-6-0	66.7	71	1	41	17.8
Jefferson Boaz	1	125.2	1-1-0	100.0	3	0	3	3.0
Caleb Hood	6	0.0	0-1-0	0.0	0	0	0	0.0
Total	12	149.6	274-433-9	63.3	3682	25	77	306.8
Opponents	12	132.1	256-408-12	62.7	2908	19	54	242.3

Receiving

Player	gp	no.	yds	avg	td	lg	avg/g
J.J. Jones	12	42	658	15.7	2	57	54.8
Bryson Nesbit	12	41	585	14.3	5	62	48.8
Devontez Walker	8	41	699	17.0	7	56	87.4
Nate McCollum	9	39	428	11.0	1	48	47.6
Omarion Hampton	12	26	215	8.3	1	29	17.9
Kobe Paysour	5	22	282	12.8	3	77	56.4
John Copenhaver	12	18	279	15.5	4	40	23.3
British Brooks	11	14	73	5.2	0	12	6.6
Kamari Morales	12	11	158	14.4	0	55	13.2
Tychaun Chapman	12	7	135	19.3	1	45	11.3
Gavin Blackwell	10	6	88	14.7	0	38	8.8
Andre Greene Jr.	6	2	17	8.5	0	13	2.8
Caleb Hood	6	1	9	9.0	0	9	1.5
George Pettaway	4	1	0	0.0	0	0	0.0
Kellan Hood	1	1	3	3.0	0	3	3.0
Deems May	3	1	12	12.0	0	12	4.0
Chris Culliver	10	1	41	41.0	1	41	4.1
Total	12	274	3682	13.4	25	77	306.8
Opponents	12	256	2908	11.4	19	54	242.3

Kick Returns

Player	no.	yds	avg	td	lg
Tychaun Chapman	4	83	20.8	0	52
George Pettaway	2	34	17.0	0	18
Jalen Brooks	1	3	3.0	0	3
Caleb Hood	1	21	21.0	0	21
Will Hardy	1	11	11.0	0	11
Total	9	152	16.9	0	52
Opponents	19	485	25.5	1	100

Fumble Returns

Player	no.	yds	avg	td	lg
Cedric Gray	2	6	3.0	0	6
Kevin Hester Jr.	1	0	0.0	0	0
Jalen Brooks	1	0	0.0	0	0
Myles Murphy	1	0	0.0	0	0
Kaimon Rucker	1	0	0.0	0	0
Will Hardy	1	0	0.0	0	0
Tyler Thompson	1	0	0.0	0	0
Total	9	6	0.7	0	6
Opponents	5	0	0.0	0	0





2023-24 North Carolina Football Individual Statistics All games

Scoring												Total Offense									
						PAT	•					Player		g pla	ays	rush	ŀ	oass	tota	av	g/g
Player		td	fç	g I	kick	rush	rcv	pass	dxp	saf	pts	Drake Maye	1	2 53	37	449	З	608	4057	338	8.1
Noah Burnette		-	18	-19 4	12-42	-	-	-	-	-	96	Omarion Hampto	on 1	2 23	34	1442	C)	1442	120	0.2
Omarion Hamp	ton	16		-	-	-	-	-	-	-	96	British Brooks	1	1 71		318	C)	318	28.	.9
Drake Maye		9		-	-	-	-	1	-	-	54	Conner Harrell	4	11	.	50	7	'1	121	30.	.3
Devontez Walk	er	7		-	-	-	-	-	-	-	42	Caleb Hood	6	5 16	5	43	C)	43	7.2	2
Bryson Nesbit		5		-	-	-	-	-	-	-	30	Devontez Walke	r 8	8 3		23	C)	23	2.9)
John Copenhav	er	4		-	-	-	1	-	-	-	26	Ben Kiernan	5			17	C)	17	3.4	ł
Kobe Paysour		3		-	-	-	-	-	-	-	18	Elijah Green	5	5 4		12	C)	12	2.4	ł
Ryan Coe		-		3-4	8-8	-	-	-	-	-	17	Kellan Hood	1	2	2 12		C)	12	12.	.0
British Brooks		2		-	-	-	-	-	-	-	12	Tychaun Chapm	an 1	12 1		7	C)	7	0.6	5
J.J. Jones		2		-	-	-	-	-	-	-	12	John Copenhave	r 1	2 0		3	C)	3	0.3	}
Alijah Huzzie		1		-	-	-	-	-	-	-	6	Jefferson Boaz	1	1		0	3	3	3	3.0)
Nate McCollum		1		-	-	-	-	-	-	-	6	Team	1	2 0		-11	C)	-11	-0.9	9
Caleb Hood		1		-	-	-	-	-	-	-	6	Total	1	12 89	90	2365	53	682	6047	50	3.9
Conner Harrell		1		-	-	-	-	-	-	-	6	Opponents	1	12 88	32	1957	/ 2	908	4865	6 40	5.4
Tychaun Chapn	nan	1		-	-	-	-	-	-	-	6										
Chris Culliver		1		-	-	-	-	-	-	-	6	Punting									
Total		54	21-	23 5	0-50	0	1	1	0	0	439	Player	no.	yds			g	tb f	c i20	50+	blk
Opponents		40	15-	19 3	6-36	0	2	2	0	0	325	Tom Maginness	29	1153	39	9.8 5	7	0 1		3	0
												Ben Kiernan	9	371	41	L.2 5	9	0 6	5	1	0
Field Goals												Drake Maye	2	81	40).5 4	5	1 0	1	0	0
Player	f	g	pct.	01-19	9 20-2	29 30-	39 4	10-49	50-9	9 I	g blk	Cole Maynard	1	39	39	9.0 3	9	0 0	0	0	0
Noah Burnette	18-19	9 9	94.7	0-0	8-8	3 4-	5	6-6	0-0	4	8 0	Team	3	0	0.	0 0		0 0	0	0	3
Ryan Coe	3-4	7	75.0	0-0	0-0) 2-	3	1-1	0-0	4	7 0	Total	44	1644	37	7.4 5	9	1 1	8 17	4	3
Opponents	15-19	9 7	8.9	0-0	6-6	5 2-	3	7-9	0-1	4	90	0 Opponents		2383	4 4	4.1 6	1	92	2 11	14	0

FG Sequence

Team Name	North Carolina	Opponents
Minnesota	(42)	(23),(45)
South Carolina	(37)	(26)
App State	(47),(31),39	47,(46),(33)
Pittsburgh	(43),(48)	(44),58
Syracuse	(29),(24),(36),(31)	
Miami (FL)	(34),(23)	(28)
Virginia	(43),(27)	(45)
Georgia Tech	39	(40)
Campbell	(43)	33
Duke	(23),(31),(25),(27),(43),(24)	(49)
Clemson		(21),41
NC State		(32),(40),(28),(24)

Kickoffs

1	Player	no.	yds	avg	tb	ob	retn	net	ydln
1	Liam Boyd	63	3923	62.3	46	0			
	Ryan Coe	12	768	64.0	9	0			
Ŀ	Noah Burnette	5	276	55.2	0	0			
	Total	80	4967	62.1	55	0	17	37.8	27
	Opponents	58	3565	61.5	32	0	9	40.6	24

Numbers in (parentheses) indicate field goal was made





All Purpose

Player	g	rush	rcv	pr	kr	ir	total	avg/g
Omarion Hampton	12	1442	215	0	0	0	1657	138.1
Devontez Walker	8	23	699	0	0	0	722	90.3
J.J. Jones	12	0	658	0	0	0	658	54.8
Bryson Nesbit	12	0	585	0	0	0	585	48.8
Drake Maye	12	449	0	0	0	0	449	37.4
Nate McCollum	9	0	428	-1	0	0	427	47.4
British Brooks	11	318	73	0	0	0	391	35.5
John Copenhaver	12	3	279	0	0	0	282	23.5
Kobe Paysour	5	0	282	0	0	0	282	56.4
Tychaun Chapman	12	7	135	0	83	0	225	18.8
Kamari Morales	12	0	158	0	0	0	158	13.2
Alijah Huzzie	11	0	0	112	0	33	145	13.2
Gavin Blackwell	10	0	88	0	0	0	88	8.8
Caleb Hood	6	43	9	0	21	0	73	12.2
Conner Harrell	4	50	0	0	0	0	50	12.5
Chris Culliver	10	0	41	0	0	0	41	4.1
George Pettaway	4	0	0	0	34	0	34	8.5
Amare Campbell	10	0	0	0	0	19	19	1.9
Ben Kiernan	5	17	0	0	0	0	17	3.4
Andre Greene Jr.	6	0	17	0	0	0	17	2.8
Kellan Hood	1	12	3	0	0	0	15	15.0
Elijah Green	5	12	0	0	0	0	12	2.4
Deems May	3	0	12	0	0	0	12	4.0
Will Hardy	11	0	0	0	11	0	11	1.0
Don Chapman	12	0	0	0	0	7	7	0.6
Giovanni Biggers	12	0	0	0	0	5	5	0.4
Jalen Brooks	12	0	0	0	3	0	3	0.3
Team	12	-11	0	0	0	0	-11	-0.9
Total	12	2365	3682	111	152	64	6374	531.2
Opponents	12	1957	2908	31	485	57	5438	453.2





2023-24 North Carolina Football Overall Defense Statistics All games

Team Defense

				Та	ckles		Sacks	Pass	defen	se	Fumble	es	blkd
##	Player	gp	ua	а	tot	tfl/yds	no-yds	int-yds	brup	qbh	fr-yds	ff	kick saf
33	Cedric Gray	12	64	57	121	11-64	5-48	1-0	4	7	2-6	2	
23	Power Echols	12	56	36	92	5.5-11		1-0	1	4		2	
2	Don Chapman	12	41	19	60	4.5-7	1-4	2-7	1	2			
25	Kaimon Rucker	12	30	26	56	14-96	8.5-81		1	12	1-0	1	
1	Antavious Lane	10	33	21	54	3-10			1	•		1	
27	Giovanni Biggers	12	33	21	54	1-1		1-5	2	•			
29	Marcus Allen	12	35	12	47	0.5-0		1-0	8	•			
28	Alijah Huzzie	11	30	12	42	1-2		3-33	6	1			
10	Desmond Evans	12	17	15	32	4-27	2-21		4	7			
98	Kevin Hester Jr.	11	12	18	30					1	1-0		
3	Amari Gainer	12	14	10	24	6-29	2.5-19		2	1			
5	Jahvaree Ritzie	11	12	11	23	0.5-2	0.5-2		1	2		1	
8	Myles Murphy	12	14	9	23	4.5-6	1-2			2	1-0		
31	Will Hardy	11	14	7	21	1-1			1		1-0		
20	Tayon Holloway	10	16	3	19	1.5-1			1	•			
12	Beau Atkinson	12	11	8	19	4.5-28	3.5-22			2		1	
9	Armani Chatman	10	16	2	18	0.5-1		2-0	4	•		1	
26	D.J. Jones	12	12	3	15	0.5-1							
0	Tomari Fox	12	6	7	13	1.5-4	1-3			2			
4	Travis Shaw	10	4	7	11	1-1			1	•			
17	Amare Campbell	10	8	2	10	1-4	1-4	1-19		1			
20	Brooks Miller	2	3	1	4					•			
45	Jake Harkleroad	12	1	2	3								
37	Liam Boyd	9	2	1	3					•			
93	Jacolbe Cowan	5	2	1	3	1-1	1-1			1			
7	Derrik Allen	12	2	1	3					•			
44	Randy Caldwell	11	1	1	2				•			•	
41	Kedrick Bingley-Jones	4	2		2	1-8				1		•	
0	Tychaun Chapman	12	1	1	2					•			
40	Ryan Coe	2	1	1	2		•		•			•	
13	Ayden Duncanson	1	1	1	2					•			
40	Tyler Thompson	3	2		2	1-1				•	1-0		
2	Gavin Blackwell	10	2		2								
32	Sebastian Cheeks	8		1	1								
61	Drew Little	12		1	1					•			
15	Tre Miller	4	1		1								
96	Damon Bremer	1	1		1								
55	Cade Law	10	1		1								
18	Christopher Holliday	9	1		1								
81	John Copenhaver	12	1		1					•			
6	Nate McCollum	9	1		1								
-			i	i									· I





2023-24 North Carolina Football Overall Defense Statistics All games

				Та	ckles		Sacks	Pass	defen	se	Fumbl	es	blk	d
##	Player	gp	ua	a	tot	tfl/yds	no-yds	int-yds	brup	qbh	fr-yds	ff	kick	saf
53	Gibson Macrae	10	1		1					•		•		
14	Jaybron Harvey	1		1	1							•		•
28	Omarion Hampton	12	1		1					•		•		
36	Jalen Brooks	12		1	1						1-0	•		
3	Chris Culliver	10							1	•		•		•
	Totals	12	506	320	826	70-306	27-207	12-64	39	46	9-6	9	0	0
	Opponents	12	471	348	819	65-211	30-137	9-57	33	54	5-0	6	3	0





2023-24 North Carolina Football Team Game-by-Game All games

			Rushi	۱g		I	Receiv	ing		Pas	sing			Ki	ck Re	etur	rns	Pu	nt Re	tur	ns	tot
Date	Opponent	no.	yds	td	lg	no.	yds	td	lg	cmp-att-int	yds	td	lg	no.	yds	td	lg	no.	yds	td	lg	off
09/02/2023	vs South Carolina	39	168	2	29	24	269	2	37	24-32-2	269	2	37	1	16	0	16	0	0	0	0	437
09/09/2023	App State	45	319	5	68	21	208	0	57	21-30-0	208	0	57	0	0	0	0	0	0	0	0	527
09/16/2023	Minnesota	37	105	2	17	29	414	2	55	29-40-2	414	2	55	0	0	0	0	0	0	0	0	519
09/23/2023	at Pittsburgh	39	77	3	26	22	296	1	52	22-30-0	296	1	52	1	18	0	18	2	81	1	52	373
10/07/2023	Syracuse	48	202	1	17	33	442	3	77	33-49-0	442	3	77	0	0	0	0	1	5	0	5	644
10/14/2023	Miami (FL)	43	235	1	60	17	273	4	56	17-33-0	273	4	56	0	0	0	0	1	3	0	3	508
10/21/2023	Virginia	29	143	1	18	24	347	2	62	24-48-1	347	2	62	1	15	0	15	1	6	0	6	490
10/28/2023	at Georgia Tech	47	267	4	17	17	310	2	46	17-25-0	310	2	46	2	73	0	52	0	0	0	0	577
11/04/2023	Campbell	33	276	3	61	21	318	5	45	21-28-0	318	5	45	0	0	0	0	1	9	0	9	594
11/11/2023	Duke	44	195	3	19	28	342	1	48	28-43-1	342	1	48	2	3	0	3	0	0	0	0	537
11/18/2023	at Clemson	32	248	2	64	16	209	1	43	16-37-1	209	1	43	0	0	0	0	2	7	0	8	457
11/25/2023	at NC State	21	130	1	56	22	254	2	30	22-38-2	254	2	30	2	27	0	16	0	0	0	0	384
North Caro	olina	457	2365	28	68	274	3682	25	77	274-433-9	3682	25	77	9	152	0	52	8	111	1	52	6047
Opponents	5	474	1957	20	70	256	2908	19	54	256-408-12	2908	19	54	19	485	1	100	8	31	0	11	4865

North Carolina Averages

Games	Avg/ rush	Avg/ catch	Pass effic	KR avg	PR avg	All purpose avg/game	Total offense avg/game
12	5.2	13.4	149.6	16.9	13.9	531.2	503.9

			Т	ackle	s	Sacks	Fu	mble	Pass	Defei	nse	blkd	PAT at	ttemp	ots		off	
Date	Opponent	ua	а	total	tfl-yds	no-yds	ff	fr-yds	int-yds	qbh	brup	kick	kick	rush	rcv	saf	t/o	pts
09/02/2023	vs South Carolina	46	26	72	16.0-81	9-65	0	0-0	0-0	0	1	0	4-4	0	0	0	0	31
09/09/2023	App State	43	26	69	4.0-7	0-0	1	0-0	1-7	9	6	0	4-4	0	0	0	3	40
09/16/2023	Minnesota	28	24	52	1.0-1	1-1	0	0-0	2-0	7	8	0	4-4	0	0	0	3	31
09/23/2023	at Pittsburgh	28	28	56	5.0-43	2-36	0	1-0	2-33	7	5	0	5-5	0	0	0	0	41
10/07/2023	Syracuse	33	18	51	3.0-10	1-7	1	0-0	2-19	6	0	0	4-4	0	0	0	0	40
10/14/2023	Miami (FL)	41	20	61	6.0-27	3-22	1	2-6	2-5	7	5	0	5-5	0	0	0	7	41
10/21/2023	Virginia	56	32	88	5.0-12	2-9	2	1-0	1-0	5	2	0	3-3	0	0	0	0	27
10/28/2023	at Georgia Tech	48	20	68	2.0-5	0-0	0	0-0	1-0	0	1	0	6-6	0	0	0	7	42
11/04/2023	Campbell	55	24	79	10.0-71	5-53	1	3-0	1-0	1	4	0	8-8	0	0	0	7	59
11/11/2023	Duke	40	26	66	6.0-13	3-9	0	0-0	0-0	2	4	0	3-3	0	1	0	0	47
11/18/2023	at Clemson	48	32	80	6.0-20	0-0	2	2-0	0-0	0	2	0	2-2	0	0	0	7	20
11/25/2023	at NC State	40	44	84	6.0-16	1-5	1	0-0	0-0	2	1	0	2-2	0	0	0	0	20
North Caro	lina	506	320	826	70.0-306	27-207	9	9-6	12-64	46	39	0	50-50	0	1	0	34	439
Opponents		471	348	819	65.0-211	30-137	6	5-0	9-57	54	33	3	36-36	0	2	0	23	325

					Punt	ting					Field	ls	Kickoffs					
Date	Opponent	no.	yds	avg	long	blkd	tb	fc	50+	i20	md-att	long	blkd	no.	yds	avg	tb	ob
09/02/2023	vs South Carolina	2	85	42.5	46	0	0	2	0	1	1-1	37	0	6	393	65.5	4	0
09/09/2023	App State	2	90	45.0	48	0	0	2	0	2	2-3	47	0	6	375	62.5	5	0
09/16/2023	Minnesota	3	101	33.7	42	0	0	1	0	2	1-1	42	0	6	389	64.8	4	0
09/23/2023	at Pittsburgh	4	131	32.8	59	1	0	1	1	1	2-2	48	0	8	483	60.4	5	0
10/07/2023	Syracuse	1	0	0.0	0	1	0	0	0	0	4-4	36	0	9	585	65.0	8	0
10/14/2023	Miami (FL)	6	230	38.3	50	0	0	2	1	2	2-2	34	0	8	451	56.4	3	0
10/21/2023	Virginia	6	202	33.7	39	0	0	1	0	0	2-2	43	0	5	276	55.2	0	0
10/28/2023	at Georgia Tech	4	150	37.5	57	1	0	2	2	2	0-1	0	0	7	455	65.0	7	0
11/04/2023	Campbell	4	177	44.3	47	0	1	1	0	2	1-1	43	0	10	586	58.6	6	0
11/11/2023	Duke	1	38	38.0	38	0	0	0	0	0	6-6	43	0	8	520	65.0	7	0
11/18/2023	at Clemson	5	210	42.0	49	0	0	3	0	3	0-0	0	0	4	260	65.0	4	0
11/25/2023	at NC State	6	230	38.3	44	0	0	3	0	2	0-0	0	0	3	194	64.7	2	0
North Caro	lina	44	1644	37.4	59	3	1	18	4	17	21-23	48	0	80	4967	62.1	55	0
Opponents	ł	54	2383	44.1	61	0	9	22	14	11	15-19	49	0	58	3565	61.5	32	0





2023-24 North Carolina Football Opponents Game-by-Game All games

			Rushir	ng		F	Receiv	ing		Pas	sing			Ki	ck Re	rns	Punt Returns				tot	
Date	Opponent	no.	yds	td	lg	no.	no. yds td lg cr		cmp-att-int	tt-int yds		lg	no.	yds	td l		no.	yds	td	lg	off	
09/02/2023	vs South Carolina	31	-2	2	15	30	353	0	37	30-39-0	353	0	37	2	43	0	28	0	0	0	0	351
09/09/2023	App State	44	219	2	18	22	275	2	34	22-43-1	275	2	34	1	41	0	41	0	0	0	0	494
09/16/2023	Minnesota	31	170	1	28	11	133	0	25	11-30-2	133	0	25	0	0	0	0	0	0	0	0	303
09/23/2023	at Pittsburgh	28	113	2	23	18	194	0	40	18-33-2	194	0	40	3	120	1	100	2	11	0	10	307
10/07/2023	Syracuse	28	92	1	18	16	129	0	34	16-23-2	129	0	34	0	0	0	0	0	0	0	0	221
10/14/2023	Miami (FL)	27	91	0	29	31	391	4	54	31-49-2	391	4	54	4	96	0	37	0	0	0	0	482
10/21/2023	Virginia	54	228	3	20	20	208	1	30	20-30-1	208	1	30	3	63	0	25	1	7	0	7	436
10/28/2023	at Georgia Tech	48	348	2	70	23	287	4	43	23-30-1	287	4	43	0	0	0	0	0	0	0	0	635
11/04/2023	Campbell	42	102	0	39	25	185	1	19	25-37-1	185	1	19	4	69	0	38	0	0	0	0	287
11/11/2023	Duke	43	179	3	23	17	200	3	30	17-29-0	200	3	30	1	30	0	30	1	5	0	5	379
11/18/2023	at Clemson	55	247	3	33	21	219	1	36	21-34-0	219	1	36	0	0	0	0	1	2	0	2	466
11/25/2023	at NC State	43	170	1	19	22	334	3	45	22-31-0	334	3	45	1	23	0	23	3	6	0	11	504
Opponents	Opponents		1957	20	70	256	2908	19	54	256-408-12	2908	19	54	19	485	1	100	8	31	0	11	4865
North Caro	lina	457	2365	28	68	274	3682	25	77	274-433-9	3682	25	77	9	152	0	52	8	111	1	52	6047

Opponents Averages

	Games	Avg/ rush	Avg/ catch	Pass effic	KR avg	PR avg	All purpose avg/game	Total offense avg/game
ſ	12	4.1	11.4	132.1	25.5	3.9	453.2	405.4

			Tackles			Sacks	Fu	mble	Pass	Defe	nse	blkd	d PAT attempts			s off		
Date	Opponent	ua	a	total	tfl-yds	no-yds	ff	fr-yds	int-yds	qbh	brup	kick	kick	rush	rcv	saf	t/o	pts
09/02/2023	vs South Carolina	32	44	76	1.0-5	0-0	0	0-0	2-22	2	1	0	2-2	0	0	0	3	17
09/09/2023	App State	44	28	72	6.0-16	2-11	0	0-0	0-0	5	0	0	4-4	0	0	0	0	34
09/16/2023	Minnesota	40	38	78	5.0-16	2-11	0	0-0	2-17	4	2	0	1-1	0	0	0	3	13
09/23/2023	at Pittsburgh	34	36	70	9.0-39	5-27	0	0-0	0-0	1	2	1	3-3	0	0	0	0	24
10/07/2023	Syracuse	53	32	85	6.0-12	2-5	0	1-0	0-0	8	2	1	1-1	0	0	0	0	7
10/14/2023	Miami (FL)	43	24	67	11.0-41	5-27	1	0-0	0-0	8	3	0	4-4	0	0	0	0	31
10/21/2023	Virginia	38	18	56	3.0-10	2-9	0	0-0	1-0	6	4	0	4-4	0	0	0	0	31
10/28/2023	at Georgia Tech	40	30	70	3.0-4	2-2	1	1-0	0-0	2	2	1	5-5	0	1	0	0	46
11/04/2023	Campbell	31	26	57	3.0-10	2-9	0	0-0	0-0	2	1	0	1-1	0	0	0	0	7
11/11/2023	Duke	57	20	77	8.0-18	2-5	0	0-0	1-12	5	3	0	4-4	0	1	0	7	45
11/18/2023	at Clemson	34	22	56	5.0-21	4-20	2	2-0	1-6	6	10	0	4-4	0	0	0	7	31
11/25/2023	at NC State	25	30	55	5.0-19	2-11	2	1-0	2-0	5	3	0	3-3	0	0	0	3	39
Opponents		471	348	819	65.0-211	30-137	6	5-0	9-57	54	33	3	36-36	0	2	0	23	325
North Caro	lina	506	320	826	70.0-306	27-207	9	9-6	12-64	46	39	0	50-50	0	1	0	34	439

					Punt	ting					Field	ls	Kickoffs					
Date	Opponent	no.	yds	avg	long	blkd	tb	fc	50+	i20	md-att	long	blkd	no.	yds	avg	tb	ob
09/02/2023	vs South Carolina	5	242	48.4	60	0	2	3	2	0	1-1	26	0	3	175	58.3	1	0
09/09/2023	App State	2	74	37.0	39	0	0	0	0	1	2-3	46	0	6	315	52.5	0	0
09/16/2023	Minnesota	6	255	42.5	53	0	1	4	1	1	2-2	45	0	4	260	65.0	4	0
09/23/2023	at Pittsburgh	3	152	50.7	52	0	0	0	3	0	1-2	44	0	5	322	64.4	3	0
10/07/2023	Syracuse	6	265	44.2	59	0	1	2	2	2	0-0	0	0	2	130	65.0	2	0
10/14/2023	Miami (FL)	4	180	45.0	48	0	0	2	0	2	1-1	28	0	4	231	57.8	3	0
10/21/2023	Virginia	5	251	50.2	61	0	1	0	2	2	1-1	45	0	6	379	63.2	2	0
10/28/2023	at Georgia Tech	2	97	48.5	61	0	0	1	1	1	1-1	40	0	7	438	62.6	4	0
11/04/2023	Campbell	6	231	38.5	46	0	2	1	0	0	0-1	0	0	2	117	58.5	1	0
11/11/2023	Duke	5	197	39.4	46	0	1	4	0	0	1-1	49	0	5	301	60.2	3	0
11/18/2023	at Clemson	6	285	47.5	55	0	1	2	3	0	1-2	21	0	6	390	65.0	6	0
11/25/2023	at NC State	4	154	38.5	49	0	0	3	0	2	4-4	40	0	8	507	63.4	3	0
Opponents	;	54	2383	44.1	61	0	9	22	14	11	15-19	49	0	58	3565	61.5	32	0
North Caro	lina	44	1644	37.4	59	3	1	18	4	17	21-23	48	0	80	4967	62.1	55	0





North Carolina Inside Opponent Red-Zone

			Times	Times	Total		Rush	Pass	FGs	F	ailed to s	core ir	nside	RZ	
Date	Opponent		Score	In RZ	Scored	Pts	TDs	TDs	TDs	Made	FGA	Down Int	Fumb	Half	Game
09/02/2023	vs South Carolina	W	31-17	4	4	24	3	2	1	1	1	0 0	0	0	0
09/09/2023	App State	W	40-34	8	6	33	4	4	0	2	3	1 0	0	0	0
09/16/2023	Minnesota	W	31-13	3	3	21	3	2	1	0	0	0 0	0	0	0
09/23/2023	at Pittsburgh	W	41-24	4	4	28	4	3	1	0	0	0 0	0	0	0
10/07/2023	Syracuse	W	40-7	7	6	26	2	1	1	4	4	0 0	1	0	0
10/14/2023	Miami (FL)	W	41-31	5	5	27	3	1	2	2	2	0 0	0	0	0
10/21/2023	Virginia	L	27-31	3	2	10	1	1	0	1	1	1 0	0	0	0
10/28/2023	at Georgia Tech	L	42-46	5	5	35	5	4	1	0	0	0 0	0	0	0
11/04/2023	Campbell	W	59-7	3	3	21	3	1	2	0	0	0 0	0	0	0
11/11/2023	Duke	W	47-45	9	9	44	4	3	1	5	5	0 0	0	0	0
11/18/2023	at Clemson	L	20-31	2	1	6	1	1	0	0	0	0 0	1	0	0
11/25/2023	at NC State	L	20-39	3	2	14	2	1	1	0	0	0 1	0	0	0
	Totals 50 of 56 (89.	3%)	56	50	289	35	24	11	15	16	21	2	0	0

Opponents Inside North Carolina Red-Zone

			Times	Times	Total		Rush	Pass	FGs	F	ailed t	o so	core in	side	RZ	
Date	Opponent		Score	In RZ	Scored	Pts	TDs	TDs	TDs	Made	FGA	Down	Int	Fumb	Half	Game
09/02/2023	South Carolina	W	31-17	5	3	17	2	2	0	1	1	2	0	0	0	0
09/09/2023	App State	W	40-34	5	4	24	3	2	1	1	1	1	0	0	0	0
09/16/2023	Minnesota	W	31-13	2	2	10	1	1	0	1	1	0	0	0	0	0
09/23/2023	Pittsburgh	W	41-24	3	2	14	2	2	0	0	0	0	0	1	0	0
10/07/2023	Syracuse	W	40-7	1	1	7	1	1	0	0	0	0	0	0	0	0
10/14/2023	Miami (FL)	W	41-31	4	3	17	2	0	2	1	1	0	0	1	0	0
10/21/2023	Virginia	L	27-31	6	4	28	4	3	1	0	0	0	1	1	0	0
10/28/2023	Georgia Tech	L	42-46	4	4	25	3	1	2	1	1	0	0	0	0	0
11/04/2023	Campbell	W	59-7	2	1	7	1	0	1	0	1	0	0	0	0	0
11/11/2023	Duke	W	47-45	4	4	27	4	2	2	0	0	0	0	0	0	0
11/18/2023	Clemson	L	20-31	7	4	24	3	2	1	1	2	1	0	1	0	0
11/25/2023	NC State	L	20-39	8	8	39	4	1	3	4	4	0	0	0	0	0
	Totals 40 of 5	l (7	8.4%)	51	40	239	30	17	13	10	12	4	1	4	0	0

