BOWL SEASON CHARLOTTE SPORTS FOUNDATION FAMILY RECIPE SINCE 1917 REAL MAYONNAISE SMOOTH & CREAMY 4ET 30 FL OZ (.887 L) NC STATE UYAm MAN AND Dukes

DECEMBER 30, 2022 CHARLOTTE, N.C.

MEDIA INFORMATION

2022 DUKE'S MAYO BOWL





Charlotte Sports Foundation

4250 Congress Street, Suite 900 Charlotte, NC 28209 (704) 644-4047 phone www.dukesmayobowl.com



GENERAL INFORMATION

- 1 Table of Contents
- 1 Quick Facts
- 2 Charlotte Sports Foundation
- 3 Duke's Mayonnaise
- 11 History of the Bowl

TEAM INFORMATION

- 4-6 University of Maryland
- 7-9 NC State University

RECORD BOOK

- 12-13 Individual Records
- 14-15 Team Records
- 15 Scoring Records
- 16 Head Coaching Results
- 16 Conference Results
- 16 School Results
- 17 Most Valuable Players

BOWL YEARLY RESULTS

18-19	2002 - Virginia 48, #15 West Virginia 22
20-21	2003 - Virginia 23, Pittsburgh 16
22-23	2004 - #25 Boston College 37, North Carolina 24
24-25	2005 - NC State 14, South Florida 0
26-27	2006 - #23 Boston College 25, Navy 24
28-29	2007 - Wake Forest 24, UConn 10
30-31	2008 - West Virginia 31, North Carolina 30
32-33	2009 - Pittsburgh 19, North Carolina 17
34-35	2010 - South Florida 31, Clemson 26
36-37	2011 - NC State 31, Louisville 24
38-39	2012 - Cincinnati 48, Duke 34
40-41	2013 - North Carolina 39, Cincinnati 17
42-43	2014 - #13 Georgia 37, #20 Louisville 14
44-45	2015 - Mississippi State 51, NC State 28
46-47	2016 - #18 Virginia Tech 35, Arkansas 24
48-49	2017 - Wake Forest 55, Texas A&M 52
50-51	2018 - Virginia 28, South Carolina 0
52-53	2019 - Kentucky 37, Virginia Tech 30
54-55	2020 - Wisconsin 42, Wake Forest 28
56-57	2021 - South Carolina 38, North Carolina 21

QUICK FACTS

Name Duke's Mayo Bowl	
Date & Time Friday, Dec. 30, 2022, 12:00 p.m.	
Teams	
Location Sank of America Stadium	
Charlotte, N.C.	
Title Sponsor Duke's Mayonnaise	
Game Operator Charlotte Sports Foundation	
Executive Director Danny Morrison	

Television	ESPN
	Anish Shroff (Play by Play)
	Brock Osweiler (Analyst)
	Andraya Carter (Sideline)
Radio	ESPN Radio
	Bill Roth (Play by Play)
	Charles Arbuckle (Analyst)
	Lericia Harris (Sideline)

Credits:

The 2022 Duke's Mayo Bowl Media Guide was created and edited by Frank Kay with assistance from the bowl staff, and the Maryland and NC State sports information offices. Photos provided by - sports information offices, Duke's Mayonnaise and bowl archives (Littlefield Company, Taylor Banner, Jeff Williams, Fred Rose, Allen King, Jane Edwards, Miller Yoho and Frank Kay). Cover by Luv-Munkay Design.



CHARLOTTE SPORTS FOUNDATION



The Charlotte Sports Foundation is a 501(c)(3) created in 2013 to provide leadership for sports-based initiatives that enhance the economy and quality of life in the Charlotte region. CSF provides unique events and



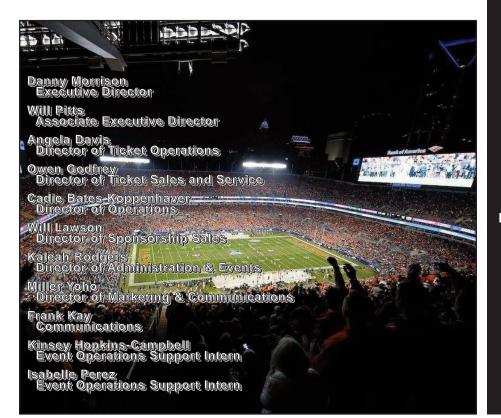
business opportunities around professional, collegiate and amateur sporting events, highlighted by the annual Duke's Mayo Bowl, as well as regular season Duke's Mayo Classic football game and the JumpmanInvitation presented by Novant Health college basketball event.

These efforts are intended to create a positive economic impact in the region, as well as to enhance the quality of life.

Executive Director Danny Morrison

The organization's board of directors is comprised of regional business, industry and civic leaders who have a track record of bringing sports and economic development to the area.

Fans can visit the local organizing committee's official website, www.charlottesports.org, for more information about the games and events in the city of Charlotte.



BOARD OF DIRECTORS

Francisco Alvarado, Marand Builders Jeffrey Brown, Ally Heath Campbell, Truist Derick Close, Springs Creative Chris Clunie, Davidson College Kieth Cockrell, Bank of America Malcomb Coley, Ernst & Young Kristi Coleman, Carolina Panthers Jesse Cureton, Novant Health Thomas Davis, Consultant **Dena Diorio,** Mecklenburg County Sheldon Francis, Barings John Giannuzzi, Deloitte Johnny Harris, Lincoln Harris Mike Hill, Charlotte 49ers Athletics Marcus Jones, City of Charlotte Luke Kuechly, Consultant Luke Kissam, Consultant Janet LaBar, CLT Regional Business Alliance Carol Lovin, Atrium Health Steve Luquire, Luquire Danny Morrison, CSF Tom Murray, CRVA Jim Phillips, ACC Jon Pollack, Consultant Jimmy Rayburn, Raycom Sports Pat Rodgers, Rodgers Builders Mark Schuler, Accenture Andrea Smith, Bank of America Marcus Smith, Charlotte Motor Speedway Michael Smith, Center City Partners Ron Smith, McMillan Pazdan Smith Adam Sperling, PGA TOUR **Nicole Tepper,** Tepper Sports & Ent. Will Webb, Consultant Ed Weisiger, Carolina CAT Fred Whitfield, Charlotte Hornets Steve Young, Duke Energy

DUKE'S MAYONNAISE



OUR HISTORY



Eugenia Thomas was born in Columbus, Georgia in 1881, the youngest of ten children. Her father, a tailor, owned his own shop and no doubt contributed to Eugenia's knack for business in her early years. In 1900, 19-yearold Thomas married Harry Duke, and their daughter Martha was born a year later. Nearly a decade later, the family relocated to Greenville, South Carolina for Harry's new job at Southern Power Company.

During the early 1900s, Greenville thrived as a central point of the southern textile industry. The city's booming economy laid the foundation for Eugenia Duke's future business to take off. When the United States joined the Allies in 1917, an influx of soldiers arrived in Greenville to train at Camp Sevier, a National Guard Training Camp that operated from 1917 until early in 1919.

It was at Camp Sevier that the Duke's Mayonnaise legacy began. Noting the hardworking, hungry soldiers-in-training, Eugenia Duke began selling sandwiches slathered with her homemade mayonnaise starting in 1917. Popular favorites like chicken salad, pimento cheese, and egg salad cost a dime each, and Duke made a profit of 2 cents per sandwich – about 40 cents in today's dollars. On the day that Eugenia sold her 11,000th sandwich, she invested in a delivery truck that enabled her to distribute her increasingly popular sandwiches to more people than ever before. Eugenia's sandwiches and the mayonnaise that gave them their special flavor were so unforgettably delicious that years after they'd left the camp, soldiers wrote to Eugenia begging for her sandwich recipes and jars of her delectable spread.

Greenville locals noticed how famous Eugenia's sandwiches were becoming at the camp and began asking where they could buy Duke's sandwiches in town. After the war ended, Eugenia began selling her sandwiches at local drugstores including Carpenter Brothers, Community Drug Store, and Greenville Pharmacy. Then she converted the first floor of Greenville's historic Ottaray Hotel into Duke's Tea Room, where she sold her sandwiches and a variety of side dishes. By the early 1920s, word of Eugenia's delicious sandwiches was spreading rapidly. The kitchen in Eugenia's Manly Street home was too small to keep up with all the orders she received, so she built a separate kitchen building on her property to keep up with the sandwich requests that flooded in every week.

In 1923, Eugenia's top salesman, C.B. Boyd, noticed something important. Eugenia's classic and simple sandwiches were delicious, but it was her tangy spread that was truly distinctive and kept people wanting more. Though her sandwich enterprise was still flourishing, Boyd urged Duke to shift her efforts to the mayonnaise that made her sandwiches so flavorful. As a result, Duke began selling her mayonnaise as a separate product. Together with her accountant J. Allen Hart, Duke opened an office on the South Main Street in Greenville's West End and began producing her original mayonnaise in an old coach Factory building next to the Reedy River. Sure enough, Duke's Mayonnaise took off and Eugenia sold her sandwich business to Hart in order to focus her attention solely on the spread. The sandwich operation, named Duke Sandwich Company, still operates in Greenville today.

By 1929, Eugenia was struggling to keep up with the ever-increasing demand for her famous mayonnaise. C.B. Boyd advised Duke to sell her business, and The C.F. Sauer Company – another family-owned and operated business – was happy to take over and continue spreading Duke's across the United States. Eugenia served as C.F. Sauer's mayonnaise spokeswoman, but eventually left South Carolina for California to be closer to her daughter. Always the businesswoman, Duke revived her sandwich-selling enterprise in California and sold her homemade sandwiches to local drugstores and cafes. She operated under the name the Duchess Sandwich Company.

Until the 1960s, The C.F. Sauer Company promoted Duke's Mayonnaise and Sauer's spices side by side. The Joan Brooks Show, which aired during the late 1940s and was broadcasted all the way to Miami, introduced Duke's and Sauer's products to families throughout the southeast. Sponsored solely by C.F. Sauer (and eventually renamed The Sauer Show), The Joan Brooks Show featured popular musicians and actors like Wilson Angel and Hollace Shaw. Fans flocked to Richmond's Mosque Theater to enjoy the live show, which featured luxurious giveaways like refrigerators and fine china. In addition to her appearances on The Joan Brooks Show, Hollace Shaw was the face of C.F. Sauer's The House of Sauer television advertisements. In the ads, Shaw played the role of a wise homemaker eager to educate viewers about new, en vogue recipes that used Duke's and Sauer's products.

Throughout the 1960s, The C.F. Sauer Company continued to grow Duke's distribution and popularity, developing it into the brand you know and love today. During the mid-1980s and 1990s, Duke's Greenville, South Carolina plant underwent extensive improvements and a major expansion and light mayonnaise joined Duke's family of products. In 2003, Duke's introduced the squeeze bottle, an innovation that revolutionized mayonnaise packaging. Another packaging revolution followed soon thereafter as companies began to replace their glass jars with more economical plastic ones. Duke's was quick to follow suit, adopting a plastic jar in 2006.

For its 90th anniversary in 2007, Duke's launched a Taste Tour with its mobile kitchen and visited a variety of food shows and minor league baseball games throughout the southeast. The Taste Tour has since expanded to St. Louis and the surrounding area, and the trailer visits multiple family food festivals every summer.

Also in 2007, the "smooth and creamy" red ribbon was added to the label. The label was originally intended to mark the anniversary year, but Duke's fans loved it so much that it remains on the jar label to this day. Another noteworthy change came in 2009, when many major mayonnaise brands switched from their classic 32-ounce jars to 30-ounce jars. In keeping with tradition, Duke's refused to downsize and continues to sell mayonnaise in full 32-ounce jars.

Duke's continues to innovate, introducing light mayonnaise with olive oil in 2012 and a 1-cup squeezable pouch in 2015. Duke's 1-cup pouch quickly gained popularity for its simplicity and portability. It's perfect for 1-cup recipes and is easy to pack for a picnic or share at a cookout.

In recent years, Duke's has embraced its cult following throughout the southeast. Jingle and testimonial fan contests, a feature in the Pimento Cheese Please documentary, a brand ambassador program, and sponsorship of local events like the Hanover Tomato Festival and Broad Appétit in the Richmond, Virginia area have brought Duke's closer to its fan base than ever before.

Duke's celebrated its 100th anniversary in April 2017 with a new jar label, recipe contest, a fan-designed special edition t-shirt contest, and a celebration in Duke's hometown, Greenville, South Carolina.

Over the past 100 years, Duke's has cultivated a vibrant history of commitment to family recipes, traditions, and authenticity. This commitment is the reason that our fans love to keep the Duke's legacy alive.

In 2019, Falfurrias Capital Partners of Charlotte, North Carolina, acquired Duke's Mayonnaise and its parent company, The C.F. Sauer Company. The new owners grew up on Duke's Mayonnaise and are loyal fans of the spread.





MARYLAND

Quick Facts

Name:	University of Maryland
Location:	College Park, Maryland
Founded:	
President:	Dr. Darryl J. Pines
Athletics Director:	Damon Evans
Enrollment:	
Nickname:	Terrapins
Colors:	Red, White, Black, Gold
Bowl Record:	



2022 Results

<u>Date</u>	<u>Opponent</u>	<u>Score</u>
Sept. 3	BUFFALO	W, 31-10
Sept. 10	at Charlotte	W, 56-21
Sept. 17	SMU	W, 34-27
Sept. 24	at Michigan*	L, 34-27
Oct. 1	MICHIGAN STATE*	W, 27-13
Oct. 8	PURDUE*	L, 31-29
Oct. 15	at Indiana*	W, 38-33
Oct. 22	NORTHWESTERN*	W, 31-24
Nov. 5	at Wisconsin*	L, 23-10
Nov. 12	at Penn State*	L, 30-0
Nov. 19	OHIO STATE*	L, 43-30
Nov. 26	RUTGERS*	W <i>,</i> 37-0

Record: 7-5 overall, 4-5 Big Ten*

Head Coach MICHAEL LOCKSLEY





Locksley's Head Coaching Record

Year	School	w	L	Bowl
2009	New Mexico	1	11	
2010	New Mexico	1	11	
2011	New Mexico	0	4	
2015	Maryland (interim)	1	5	
2019	Maryland	3	9	
2020	Maryland	2	3	
2021	Maryland	7	6	New Era Pinstripe
2022	Maryland	7	5	Duke's Mayo
Overal	I	22	54	2 Bowls

COACHING STAFF

Michael LocksleyHead Coach
Brian Williams Defensive Coordinator/Defensive Line
James Thomas JrSpecial Teams Coord./OLBs
Gunter BrewerWR Coach/Passing Game Coordinator
Lance ThompsonInside Linebackers
Elijah BrooksRunning Backs
Brian BraswellOffensive Line
Henry BakerCornerbacks
Dan EnosOffensive Coordinator/Quarterbacks
Wes NeighborsSafeties

TERRAPINS

6-0, 190, So. 6-1, 205, Sr.

6-2, 205, R-Jr.

5-11, 175, Fr.

6-0, 185, Jr.

5-11, 175, Fr.

Ht, Wt, Yr.

6-0, 183, Sr.

6-3, 212, Sr.

6-0, 185, Sr.

5-11, 230, R-So.

6-1, 205, R-Fr.

6-0, 185, Sr.

6-0, 212, Fr.

6-0, 202, Jr.

6-1, 170, Fr.

6-0, 185, Jr.

R - redshirt

6-2, 185, R-Sr.

6-0, 195, R-Fr.



		DEPTH CH	ADT
			ARI
		OFFENSE	
		OTTENSE	
Pos	No	Name	<u>Ht, Wt, Yr.</u>
Х	7	Dontay Demus Jr.	6-4, 215, Sr.
-	2	Jacob Copeland	6-0, 202, Jr.
Z	6	Jeshaun Jones	6-2, 185, R-Sr.
н	10 1	Tai Felton Rakim Jarrett	6-1, 185, So. 6-0, 190, Jr.
п	15	Octavian Smith Jr.	6-1, 170, Fr.
Y	2	Jacob Copeland	6-0, 202, Jr.
or	10	Tai Felton	6-1, 185, So.
TE	18	CJ Dippre	6-5, 260, So.
	84	Corey Dyches	6-2, 220, R-So.
LT	71	Jaelyn Duncan	6-6, 320, R-Sr.
	55	Andre Roye Jr.	6-6, 320, Fr.
LG	50	Johari Branch	6-3, 330, Sr.
с	78 51	Mason Lunsford Coltin Deery	6-7, 305, R-Jr. 6-4, 295, Fr.
C	50	Johari Branch	6-3, 330, Sr.
RG	54	Spencer Anderson	6-5, 320, R-Sr.
	70	Amelio Moran	6-5, 310, R-Sr.
RT	74	Delmar Glaze	6-5, 305, R-So.
	77	Maximus McCree	6-6, 285, So.
RB	24	Roman Hemby	6-0, 200, R-Fr.
	23	Colby McDonald	5-11, 210, So.
or	31 3	Antwaine Littleton II	6-0, 235, R-Fr.
QB	9	Taulia Tagovailoa Billy Edwards Jr.	5-11, 200, R-Jr. 6-3, 207, R-Fr.
or	22	Eric Najarian	6-4, 210, R-Jr.
			• ., ==•,•
Dee	AL-	DEFENSE	
Pos	<u>No</u>	Name Durall Nahami	<u>Ht, Wt, Yr.</u>
END	30 95	Durell Nchami Austin Fontaine	6-4, 260, R-Sr.
NOSE	55 54	Ami Finau	6-3, 260, R-Sr. 6-2, 320, Sr.
NOSL	92	Henry Chibueze	6-3, 310, Sr.
TACKLE	33	Mosiah Nasili-Kite	6-2, 310, R-Sr.
	99	Tommy Akingbesote	6-4, 310, So.
JACK	0	Greg China-Rose	6-2, 295, R-Sr.
	15	Riyad Wilmot	6-3, 255, R-So.
MIKE	1	Jaishawn Barham	6-3, 230, Fr.
14/11 1	9	Fa'Najae Gotay	6-0, 220, R-Sr.
WILL	11 19	Ruben Hyppolite II Ahmad McCullough	6-0, 230, Jr. 6-2, 225, R-Sr.
or	44	Caleb Wheatland	6-2, 225, R-51.
SAM	8	Vandarius Cowan	6-4, 253, Sr.
	10	Tyler Baylor	6-4, 265, R-Sr.
or	45	Kellan Wyatt	6-1, 225, Fr.
СВ	2	Jakorian Bennett	5-11, 195, Sr.
or	4	Tarheeb Still	6-0, 185, Jr.
S	25 13	Beau Brade	6-1, 200, Jr.
c	13 12	Glendon Miller	6-3, 195, R-So.

12

14

17

3

4

26

No

38

91

98

99

45

59

99

8

2

6

4

15

Dante Trader Jr.

Isaiah Hazel

Deonte Banks

Tarheeb Still

Gavin Gibson

Chad Ryland

Anthony Pecorella

Colton Spangler

Colton Spangler

Ramon Brown

Jacob Copeland

Jeshaun Jones

Tarheeb Still

Octavian Smith Jr.

Jack Howes

Jake Foggia

Ethan Gough

Name

Lionell Whitaker

SPECIAL TEAMS

S

СВ

Pos

Κ

Ρ

н

KR

or LS

or

or

or PR

or

(as of 11/26)

NICKEL

	21		TATISTI				
TOTAL OFFENSE	G		ys Rusł		s To		Avg
Taulia Tagovailoa	1			278			258.9
Roman Hemby		2 164		0	924		77.0
Billy Edwards Jr.	6		144	268			68.7
Antwain Littleton II	1	1 73	370	0	370	C	33.6
PASSING	G	Comp	o-Att-Int	Pct	Yds	TD	Av
Taulia Tagovailoa	11	L 243-3	854-6	68.6	2787	' 17	253.4
Billy Edwards Jr.	6	27-45	5-0	60.0	268	3	44.
RUSHING	(G Rus	h Yard	ls Avg	TD	LP	Avg/0
Roman Hemby		.2 164				75	77.
Antwain Littleton II	1	.1 73	370	5.1	6	68	33.
RECEIVING	G	Rec	Yards	Δνσ	TD	LP	Avg/
Jeshaun Jones	12	40	478	12.0	4	43	39.
Rakim Jarrett	11	40	471	11.8	3	49	42.
Corey Dyches	12	35	449	12.8		68	37.
						00	57.
SCORING	TD	FG		PAT			
Chad Ryland	-	16-	20 -	38-3			
Roman Hemby	11	-	-	-	66		
Antwain Littleton II	6	-	-	-	36		
PUNTING	No			/g	LP	Block	<u>ked</u>
Colton Spangler	51	2,2	96 45	5.0	63	0	
	PU	NT		KIC	C		
RETURNS	No	Yds	Avg	No	Yds	Av	g
Tarheeb Still	16	96	6.0				
Jeshaun Jones	5	49	9.8				
Octavian Smith Jr.				14	313		
Jacob Copeland				8	128		
Tai Felton				6	150	25.	.0
DEFENSIVE	UT	AT	Total	TFL	S	acks	
Dante Trader Jr.	32	26	58	0.5-1			
Jaishawn Barham	32	21	53	6.5-2	.5 4	-20	
Tarheeb Still	35	10	45	4-22			
Ahmad McCullough	29	16	45	3-15	1	-7	
INTERCEPTIONS		No	Yds	Avg	TD	LP	
			Yds 13	Avg 6.5	TD	LP 13	
INTERCEPTIONS Beau Brade Dante Trader Jr.		No 2 2	Yds 13 46	Avg 6.5 23.0		LP 13 23	
Beau Brade Dante Trader Jr.		2	13 46	6.5 23.0	0	13 23	D
Beau Brade Dante Trader Jr. TEAM STATISTICS		2	13 46 UN	6.5 23.0 1D	0 0	13 23 OP	
Beau Brade Dante Trader Jr. <u>TEAM STATISTICS</u> Scoring (Avg)		2	13 46 UN 350 (2	6.5 23.0 1D 9.17)	0 0	13 23 OP 9 (24.	
Beau Brade Dante Trader Jr. TEAM STATISTICS Scoring (Avg) First Downs		2	13 46 UN 350 (2 24	6.5 23.0 1D 9.17) 6	0 0 289	13 23 OP ∂ (24. 255	.08)
Beau Brade Dante Trader Jr. TEAM STATISTICS Scoring (Avg) First Downs Rushing Yards		2	13 46 UN 350 (2 24 1,76	6.5 23.0 1D 9.17) 6 51	0 0 289	13 23 OP ∂ (24. 255 1,712	.08)
Beau Brade Dante Trader Jr. TEAM STATISTICS Scoring (Avg) First Downs Rushing Yards Rushing Attempts		2	13 46 UN 350 (2 24 1,76 42	6.5 23.0 1D 9.17) 6 51 8	0 0 289	13 23 OP ∂ (24. 255 1,712 441	.08) <u>2</u>
Beau Brade Dante Trader Jr. TEAM STATISTICS Scoring (Avg) First Downs Rushing Yards Rushing Attempts Passing Yards		2	13 46 UN 350 (2 24 1,76 42 3,11	6.5 23.0 1D 9.17) 6 51 8 17	0 0 285	13 23 OP 9 (24. 255 1,712 441 2,634	08) 2 1
Beau Brade Dante Trader Jr. TEAM STATISTICS Scoring (Avg) First Downs Rushing Yards Rushing Attempts Passing Yards Comp-Att-Int		2	13 46 350 (2 24 1,76 42 3,12 274-4	6.5 23.0 1D 9.17) 6 51 8 17 08-6	0 0 289 24	13 23 OP 9 (24. 255 1,712 441 2,634 5-419	08) 2 1 9-7
Beau Brade Dante Trader Jr. TEAM STATISTICS Scoring (Avg) First Downs Rushing Yards Rushing Attempts Passing Yards Comp-Att-Int Total Offense		2	13 46 350 (2 24 1,76 42 3,11 274-4 4,8	6.5 23.0 1D 9.17) 6 51 8 17 08-6 78	0 0 289 24	13 23 OP 9 (24. 255 1,712 441 2,634 5-419 4,346	08) 2 1 9-7
Beau Brade Dante Trader Jr. TEAM STATISTICS Scoring (Avg) First Downs Rushing Yards Rushing Attempts Passing Yards Comp-Att-Int Total Offense Avg Yards Per Game		2	13 46 UN 350 (2 24 1,76 42 3,11 274-4 4,8 406	6.5 23.0 1D 9.17) 6 51 8 17 08-6 78 5.5	0 0 289 24	13 23 OP 9 (24. 255 1,712 441 2,634 5-419 4,346 362.2	08) 2 4 9-7 5
Beau Brade Dante Trader Jr. TEAM STATISTICS Scoring (Avg) First Downs Rushing Yards Rushing Attempts Passing Yards Comp-Att-Int Total Offense Avg Yards Per Game Fumbles-Lost		2	13 46 UN 350 (2 24 1,76 42 3,12 274-4 4,8 406 17-	6.5 23.0 9.17) 6 51 8 17 08-6 78 5.5 -7	0 0 289 24	13 23 OP 9 (24. 255 1,712 441 2,634 5-419 4,346 362.2 15-7	08) 2 4 9-7 5
Beau Brade Dante Trader Jr. TEAM STATISTICS Scoring (Avg) First Downs Rushing Yards Rushing Attempts Passing Yards Comp-Att-Int Total Offense Avg Yards Per Game Fumbles-Lost Penalties-Yards		2	13 46 350 (2 24 1,76 42 3,12 274-4 4,82 406 17- 93-8	6.5 23.0 9.17) 6 51 8 17 08-6 78 5.5 -7 664	0 0 289 24	13 23 OP (24. 255 1,712 441 2,634 5-419 4,346 362.2 15-7 53-57	08) 2 4 9-7 5 2 4
Beau Brade Dante Trader Jr. TEAM STATISTICS Scoring (Avg) First Downs Rushing Yards Rushing Attempts Passing Yards Comp-Att-Int Total Offense Avg Yards Per Game Fumbles-Lost		2	13 46 UN 350 (2 24 1,76 42 3,12 274-4 4,8 406 17-	6.5 23.0 9.17) 6 51 8 17 08-6 78 5.5 .7 664 //41%	0 0 289 24	13 23 OP 9 (24. 255 1,712 441 2,634 5-419 4,346 362.2 15-7	08) 2 4 9-7 5 2 4



MARYLAND

			1			Γ	VIARYI		TERRAPINS
No.	NUMERICAL ROSTER	Pos.	No.	Name	Pos.	Ht.	Wt.	Yr.	Hometown (High School / Previous School)
0	Greg China-Rose	DL	99	Tommy Akingbesote	DL	6-4	310	So.	Largo, MD (Charles Herbert Flowers)
	Jaishawn Barham	LB	54	Spencer Anderson	OL	6-5	320	R-Sr.	Bowie, MD (Bishop McNamara)
23	Jakorian Bennett	DB	27	Caleb Atogho	DB	6-0	170	Fr.	Baltimore, MD (Franklin)
	Taulia Tagovailoa	QB	1	Jaishawn Barham	LB	6-3	230	Fr.	District Heights, MD (St. Frances Academy)
4	Shaleak Knotts	WR DB	10	Tyler Baylor	DL	6-4	265	R-Sr.	Silver Spring, MD (Good Counsel)
5	Tarheeb Still Quashon Fuller	DL	35 47	Joseph Bearns III Harrison Beattie	FB K	6-1 5-11	280 195	R-Fr. R-So.	Huntingtown, MD (St. Frances Academy) Phoenix, MD (McDonogh / Oregon)
6	Corey Coley Jr.	DB	2	Jakorian Bennett	DB	5-11	195	Sr.	Mobile, AL (McGill-Toolen HS / Hutchinson CC)
6	Jeshaun Jones	WR	36	Owura Berko	DB	6-0	195	R-Jr.	Cofton, MD (The Severn School)
7	Jayon Venerable	DB	88	Anthony Booker Jr.	DL	6-4	320	R-Jr.	Cincinnati, OH (Winton Woods)
8	Ramon Brown	RB	31	Andrew Booker	LB	6-3	238	Fr.	Cincinnati, OH (Winton Woods)
8	Vandarius Cowan	LB	25	Beau Brade	DB	6-1	200	Jr.	Clarksville, MD (River Hill)
9	Billy Edwards Jr.	QB	50	Johari Branch	OL	6-3	330	Sr.	Chicago, IL (Phillips Academy)
9	Fa'Najae Gotay	LB	22	Raymon Brown Jr.	LB	6-0	210	Fr.	Richmond, VA (Manchester)
10	Tyler Baylor	DL	47	Maxwell Brown	TE	6-4	200	R-Fr.	Olney, MD (Sherwood)
10	Tai Felton	WR	8	Ramon Brown	RB	6-0	212	Fr.	Richmond, VA (Manchester)
11 12	Ruben Hyppolite II Ryan Duell	LB	49 57	David Brownlee	LB	6-1	230 300	Sr. R-So.	Clinton, MD (Bishop McNamara)
12	Cameron Edge	QB QB	37	Isaac Bunyun Jordan Cannon	LB	6-3 5-11	210	Fr.	Accra, Ghana (High Point) Southfield, MI (St. Mary's)
12	Dante Trader Jr.	DB	86	Shane Carroll	WR	6-1	185	Fr.	Olney, MD (Good Counsel)
13	Glendon Miller	DB	0	Greg China-Rose	DL	6-2	295	R-Sr.	Los Angeles, CA (DeMatha Catholic / Lackawanna College)
13	Jayden Sauray	QB	6	Corey Coley Jr.	DB	6-2	180	So.	Jacksonville, FL (Trinity Christian Academy)
14	David Foust	QB	8	Vandarius Cowan	LB	6-4	253	Sr.	Palm Beach Gardens, FL (Palm Beach Gardens / West Virginia)
14 15	Isaiah Hazel Octavian Smith Jr.	DB WR	51 26	Coltin Deery	OL WR	6-4	295	Fr.	Glen Mills, PA (Malvern Prep) Patuxent, MD (Patuxent)
15	Riyad Wilmot	DL	12	David DeGuzman Ryan Duell	QB	6-1 6-3	220 220	Fr. R-Fr.	West Chester, PA (West Chester East)
16	Leon Haughton Jr.	WR	71	Jaelyn Duncan	OL	6-6	320	R-Sr.	New Carrollton, MD (St. Frances Academy)
17	Lionell Whitaker	DB	84	Corey Dyches	TE	6-2	220	R-So.	Oxon Hill, MD (Potomac)
18	John Griffith	QB	12	Cameron Edge	QB	6-2	210	Fr	Clayton, DE (Smyrna)
20	Perry Fisher	DB	9	Billy Edwards Jr.	QB	6-3	207	R-Fr.	Springfield, VA (Lake Braddock / Wake Forest)
21	Gereme Spraggins	LB	29	Challen Faamatau	RB	5-11	225	Sr.	Kalihi, HI / Farrington (Coffeyville Community College)
22	Raymon Brown Jr.	LB	72	Conor Fagan	OL	6-8	285	R-So.	Clarksburg, MD (Gonzaga College)
22	Eric Najarian	QB	10	Tai Felton	WR	6-1	185	So.	Ashburn, VA (Stone Bridge)
23	Colby McDonald	RB	54	Ami Finau	DL	6-2	320	Sr.	Kahuku, Hawaii (Euless Trinity / Independence Community College)
24	Chantz Harley	DB	20	Perry Fisher	DB	6-3	186	Fr.	Tallahassee, FL (Lincoln)
24	Roman Hemby	RB	41	Rex Fleming	DB	5-11	195	Jr.	Owings, MD (Northern)
25	Beau Brade	DB	45	Jake Foggia	LS	5-11	230	R-So.	West Long Branch, NJ (Red Bank Catholic / Oregon)
26	David DeGuzman	WR	95	Austin Fontaine	DL	6-3	260	R-Sr.	Waldorf, MD (DeMatha Catholic)
26	Gavin Gibson	DB	14	David Foust	QB	6-3	210	R-So.	Edgewater, MD (South River)
27	Caleb Atogho	DB	5	Quashon Fuller	DL	6-3	270	R-So.	Fort Myers, FL (Lehigh Senior / Florida State)
27	Eli Mason	RB	26	Gavin Gibson	DB	5-11	175	Fr.	Hickory, NC (William Amos Hough)
29	Challen Faamatau	RB	74	Delmar Glaze	OL	6-5	305	R-So.	Charlotte, NC (West Mecklenburg)
29	lan Maloney	LB	9	Fa'Najae Gotay	LB	6-0	220	R-Sr.	Fort Myers, FL (North Fort Myers)
30	Justin Hunter	WR	59	Ethan Gough	LS	6-1	205	R-Fr.	Owings, MD (DeMatha Catholic)
30	Durell Nchami	LB	53	Sean Greeley	LB	6-0	220	Sr.	Havre de Grace, MD (Havre de Grace)
31	Andrew Booker	LB	75	Ja'Khi Green	OL	6-5	310	R-So.	Palmer Park, MD (St. Frances Academy)
31	Antwain Littleton II	RB	18	John Griffith	QB	6-0	210	Fr.	Linthicum, MD (St. Frances Academy)
32	Shane Mosley	DB	24	Chantz Harley	DB	6-1	195	So.	Upper Marlboro, MD (Landon School / Villanova)
33	Mosiah Nasili-Kite	DL	66	Aric Harris	OL	6-2	310	Jr.	Pensacola, FL (Escambia / Hutchinson CC)
34	Lavain Scruggs	DB	16	Leon Haughton Jr.	WR	6-4	210	Fr.	Richmond, VA (Benedictine College Prep)
35	Joseph Bearns III	FB	14	Isaiah Hazel	DB	6-1	205	Sr.	Largo, MD (Wise)
35 36	Kobi Thomas	LB	24	Roman Hemby	RB	6-0	200	R-Fr.	Edgewood, MD (John Carroll)
36	Owura Berko	DB	81	Kai Holloway	WR	5-10	175	R-Fr.	Rockville, MD (Walter Johnson)
	Aeneas Smith	RB	85	Preston Howard	TE	6-6	220	Fr.	Arbutus, MD (McDonogh)
37	Jordan Cannon	LB	91	Jack Howes	K/P	6-0	195	R-Fr.	Orlando, FL (Edgewater)
38	Chad Ryland	K	30	Justin Hunter	WR	6-3	180	Fr.	Baltimore, MD (Concordia Prep)
39	Daniel Ówens	DL	82	Leron Husbands	TE	6-3	230	R-Fr.	Seat Pleasant, MD (Archbishop Carroll)
40	Taizse Johnson	DL	11	Ruben Hyppolite II	LB	6-0	230	Jr.	Fort Lauderdale, Fla. (McArthur)
41 43	Rex Fleming Brenden Segovia	DB	83 40	Joshua Jennings	TE DL	6-5 6-1	240 310	Fr.	Frederick, MD (Good Counsel) District Heights, MD (St. John's College)
44	Caleb Wheatland	LB	6	Taizse Johnson Jeshaun Jones	WR	6-2	185	So. R-Sr.	Fort Myers, FL (South Fort Myers)
45	Jake Foggia	LS	88	Khalid Jones	WR	6-1	175	R-Fr.	Clarksburg, MD (Quince Orchard)
45	Kellan Wyatt	LB	52	Keon Kindred	OL	6-5	281	Fr.	South Bay, FL (Everglades Preparatory Academy)
47	Harrison Beattie	K	4	Shaleak Knotts	WR	6-2	175	Fr.	Monroe, NC (Monroe)
47	Maxwell Brown	TE	31	Antwain Littleton II	RB	6-0	235	R-Fr.	Greenbelt, MD (St. John's College)
49	David Brownlee	LB	76	Kyle Long	OL	6-5	325	R-Fr.	St. Louis, MO (Hazelwood Central)
50	Johari Branch		60	Khristopher Love	OL	6-3	315	R-So.	Miami Gardens, FL (American Heritage)
50	Alex Simet	LB	78	Mason Lunsford	OL	6-7	305	R-Jr.	Olney, MD (Good Counsel)
51	Coltin Deery	OL	29	lan Maloney	LB	6-2	210	R-Fr.	Belle Vernon, PA (Belle Vernon Area / Louisville)
51	Josh Morris	LB	27	Eli Mason	RB	6-1	210	Fr.	Ashburn, VA (Stone Bridge)
52 53	Keon Kindred Sean Greeley	OL LB	77 23	Maximus McCree Colby McDonald	OL RB	6-6 5-11	285 210	So. So.	Kansas City, MO (Grandview / Iowa Central CC) Accokeek, MD (St. John's College) Orange Park, FL (Ridgeview)
54	Spencer Anderson Ami Finau	OL DL	13 70	Glendon Miller Amelio Morán	DB	6-3 6-5	195 310	R-So. R-Sr.	Orange Park, FL (Ridgeview)
52 53 54 54 55 57 57 57	Andre Roye Jr.	OL	51	Josh Morris	LB	6-2	215	Jr.	Virginia Beach, VA (Princess Anne / Lackawanna College) Glendale, MD (Gonzaga College)
57	Isaac Bunyun	DL	32	Shane Mosley	DB	5-11	205	R-So.	Havertown, PA (Haverford)
	Ja'Kavion Nonar	OL	22	Eric Najarian	QB	6-4	210	R-Jr.	Crofton, MD (DeMatha Catholic)
59	Ethan Gough	LS	33	Mosiah Nasili-Kite	DL	6-2	310	R-Sr.	Pittsburg, CA (Emerald Ridge / Independence CC)
60	Khristopher Love	OL	30	Durell Nchami	LB	6-4	260	R-Sr.	Silver Spring, MD (Paint Branch)
66	Aric Harris	ÖL	57	Ja'Kavion Nonar	OL	6-7	280	Fr.	Belle Glade, FL (Everglades Prep Academy)
67	Tommy Varhall	OL	39	Daniel Owens	DL	6-2	245	Fr.	Pikesville, MD (Calvert Hall)
68 70	Sean Wilkins	OL	98	Anthony Pecorella	Р	6-3	212	Sr.	Malverne, NY (Chaminade)
71	Amelio Morán	OL	55	Andre Roye Jr.	OL	6-6	320	Fr.	District Heights, MD (St. Frances Academy)
	Jaelyn Duncan	OL	38	Chad Ryland	K	6-0	183	Sr.	Lebanon, PA (Cedar Crest / Eastern Michigan)
72	Conor Fagan	OL	13	Jayden Sauray	QB	6-0	205	Fr.	Lanham, MD (Wise)
74	Delmar Glaze	OL	34	Lavain Scruggs	DB	6-2	190	Fr.	Baltimore, MD (Archbishop Spalding)
75	Ja'Khi Green	OL	43	Brenden Segovia	P	6-1	230	R-Fr.	Los Angeles, CA (Oaks Christian School)
76	Kyle Long	OL	50	Alex Simet	LB	5-10	220	Sr.	Towson, MD (Towson)
77	Maximus McCree	OL	15	Octavian Smith Jr.	WR	6-1	170	Fr.	Burtonsville, MD (Paint Branch)
78	Mason Lunsford	OL	36	Aeneas Smith	RB	5-9	220	Fr.	Columbia, MD (Archbishop Spalding)
81	Kai Holloway	WR	87	Robert Smith	WR	6-1	190	R-Fr.	Houston, TX (Strake Jesuit College Preparatory)
82	Leron Husbands	TE	99	Colton Spangler	P	6-0	185	Sr.	Pasadena, MD (Chesapeake)
83	Joshua Jennings	TE	21	Gereme Spraggins	LB	6-3	250	Sr.	Baltimore, MD (Arundel / Hutchinson CC)
84 85	Corey Dyches Preston Howard	TE	4 3	Tarheeb Still Taulia Tagovailoa	DB QB	6-0 5-11	185 200	Jr. R-Jr.	Sicklerville, NJ (Timber Creek Regional) Ewa Beach, HI (Thompson / Alabama)
86	Shane Carroll	WR	91	Christian Teague	DL	6-5	255	Jr.	Hagerstown, MD (North Hagerstown / Morgan State)
87	Robert Smith	WR	35	Kobi Thomas	LB	6-1	235	Sr.	Largo, MD (DeMatha Catholic)
88	Anthony Booker Jr.	DL	12	Dante Trader Jr.	DB	6-0	190	So.	Delmar, DE (McDonogh)
88	Khalid Jones	WR	67	Tommy Varhall	OL	6-8	315	R-Fr.	Overland Park, KS (IMG Academy)
91	Jack Howes	K/P	7	Jayon Venerable	DB	5-11	205	So.	Annapolis, MD (Archbishop Spalding)
91	Christian Teague	DL	44	Caleb Wheatland	LB	6-2	235	Fr.	Centreville, VA (Avalon School)
95	Austin Fontaine		17	Lionell Whitaker	DB	5-11	175	Fr.	Miami, FL (Rickards)
98	Anthony Pecorella	Р	68	Sean Wilkins	OL	6-4	310	R-So.	Gambrills, MD (Arundel)
99	Tommy Akingbesote	DL	15	Riyad Wilmot	DL	6-3	255	R-So.	Ft. Lauderdale, FL (St. Thomas Aquinas)
99	Colton Spangler	P	45	Kellan Wyatt	LB	6-1	225	Fr.	Glen Burnie, MD (Archbishop Spalding)
			J					R - reds	shirt

NC STATE



							NC	STATE WO	
	NUMERICAL ROSTER		No.	Name	Pos.	Ht.	Wt.	Yr.	Hometown (High School / Previous School)
<u>No.</u> 0	Name Demie Sumo-Karngbaye	Pos. RB	60 24	Blair Alexander Michael Allen	OL RB	6'2 5'11	248 200	Fr. Fr.	Cary, N.C. (Green Level) Greenville, N.C. (Rose)
1 2	Isaiah Moore Javlon Scott	LB LB	13	Tyler Baker-Williams	NIC	6'0	205	Sr.	Raleigh, N.C. (Southeast) Hamlet, N.C. (Richmond Senior)
3	Jordan Houston	RB	89 61	Jakolbe Baldwin Corey Ball	WR OL	6'0 6'2	195 265	R-Fr. Fr.	Hamlet, N.C. (Richmond Senior) Cornelius, N.C. (Hough)
3 4	Aydan White Cyrus Fagan	CB SAF	25	Shyheim Battle	CB	6'2	195	R-So.	Rocky Mount, N.C. (Rocky Mount)
4	Cecil Powell	CB	74 26	Anthony Belton Devon Betty	OT LB	6'6 6'1	330 225	R-So. So.	Tallahassee, Fla. (FSU Univ. School / Ga. Milit) Carver Ranches, Fl. (St. Thomas Aquinas)
4 5	Porter Rooks C.J. Clark	WR DT	28 12	Aristotle Bowles Devan Boykin	LB SAF	5'11 5'10	220 185	R-Jr. So.	Charlotte, N.C. (Olympic) Greensboro, N.C. (Ragsdale)
5 6	Thayer Thomas Jakeen Harris	WR SAF	20	Sean Brown	SAF	6'0	195	R-Fr.	Charlotte, N.C. (Hough) Wake Forest, N.C. (Heritage)
6	Trent Pennix	TE	39 46	Foster Burt Nick Campbell	CB DT	6'1 6'4	185 290	Fr. Fr.	Wake Forest, N.C. (Heritage) Minneola, Ela, (Lake Minneola)
8 8	Jalen Frazier Julian Gray	NIC WR	75	Anthony Carter, Jr.	OL	6'3	300	R-Fr.	Minneola, Fla. (Lake Minneola) Charlotte, N.C. (Butler)
9	Savion Jackson	DE	14 5	Jack Chambers C.J. Clark	QB DT	5'10 6'3	190 300	Gr. R-So.	Lilburn, Ga. (Parkview / Chas. Southern) New London, N.C. (N. Stanly)
10 10	Ben Finley Tanner Ingle	QB SAF	44 21	Brandon Cleveland Jalen Coit	DE WR	6'4 5'11	290 171	Fr. R-Fr.	Tampa, Fla. (Carrollwood Day)
11 11	Darryl Jones Payton Wilson	WR LB	57	Lyndon Cooper	OL	6'2	315	R-Fr	Cheraw, S.C. (Cheraw) Atlanta, Ga. (Carrollton)
12	Devan Boykin	SAF	83 38	Joshua Crabtree Clay Craddock	WR NIC	6'3 6'0	200 210	R-Fr. R-Fr.	Raleigh, N.C. (Heritage) Tarboro, N.C. (Tarboro)
13 14	Tyler Baker-Williams Jack Chambers	NIC QB	30	Isaiah Crowell	DB	5'11	175	Fr.	Kernersville, N.C. (E. Forsyth)
14	Dreshun Miller	DB	22 62	Micah Crowell Jaleel Davis	RB OL	6'1 6'6	215 315	R-Fr. R-Fr.	Winston-Salem, N.C. (E. Forsyth) Hamlet, N.C. (Richmond Senior)
15 16	Keyon Lesane Rakeim Ashford	WR SAF	33 32	Jackson DeSilva	WR	6'0 5'8	200	R-So.	Rolesville, N.C. (Rolesville) Lexington, N.C. (N. Davidson) Newberry, Fla. (Newberry / FSU)
16 19	MJ Morris Ethan Rhodes	QB QB	48	Christopher Dunn Cory Durden	PK DT	6'4	170 305	Gr. R-Gr.	Newberry, Fla. (Newberry / FSU)
20	Sean Brown	SAF	53 30	Derrick Eason Darius Edmundson	OL CB	6'4 6'0	315 175	R-Jr. R-Jr.	Norfolk, Va. (Norview) Middlesex, N.C. (Southern Nash / Louisburg)
21 21	Jalen Coit Nate Evans	WR CB	21	Nate Evans	CB	6'0	175	R-Fr.	Virginia Beach, Va. (Cox)
22	Micah Crowell	RB	4 10	Cyrus Fagan Ben Finley	SAF QB	6'1 6'3	197 201	R-Gr. R-Fr.	Daytona Beach, Fla. (FSÚ) Phoenix, Az. (Paradise Valley)
22 24	Teshaun Smith Michael Allen	CB RB	41	Caden Fordham	LB	6'1	225	R-Fr.	Ponte Vedra, Fla. (The Bolles School)
24 25	Derrek Pitts, Jr. Shyheim Battle	CB CB	8 36	Jalen Frazier Devin Gardner	NIC RB	5'9 5'10	180 240	R-So. Fr.	Charlotte, N.C. (Hough) Teachey, N.C. (Harrells Christian)
26	Devon Betty	LB	71 34	Thornton Gentry Walt Gerard, V	OL SAF	6'4 6'0	310 197	R-Fr. R-Fr.	Chapin, S.C. (Chapin) Washington, N.C. (Washington)
26 27	Jackson Vick Ashton Locklear	DB WR	50	Grant Gibson	С	6'1	310	R-Gr.	Charlotte, N.C. (Mallard Creek)
27	Jayland Parker	LB	8 6	Julian Gray Jakeen Harris	WR SAF	5′11 5′10	197 190	R-Fr. Jr.	Charlotte, N.C. (Hopewell)
28 28	Aristotle Bowles Demarcus Jones, II	LB RB	35	Chase Hattley	LB	6'3	215	R-Fr.	Savannah, Ga. (Benedictine Milit.) Cary, N.C. (Panther Creek)
29 29	Jaxon King Christopher Toudle	SAF	72 98	Sean Hill Aiden Hollingsworth	OL DL	6'3 6'4	315 232	R-Fr. Fr.	Snellville, Ga. (Brookwood) Beaufort, N.C. (E. Carteret)
30	Isaiah Crowell	DB	3 10	Jordan Houston Tanner Ingle	RB SAF	5'10 5'10	192 186	Jr. Sr.	Waldorf, Md. (Flint Hill) Orlando, Fla. (Dr. Phillips)
30 31	Darius Edmundson Dillon Mosley	CB WR	99	DJ Jackson	DT	6'2	290	Fr.	Sumter, S.C. (Sumter)
31	Daejuan Thompson	LB	9 43	Savion Jackson Colby Johnson	DE LB	6'2 6'0	290 210	Jr. R-Fr.	Clayton, N.C. (Clayton) Reidsville, N.C. (Reidsville)
32 32	Christopher Dunn Drake Thomas	PK LB	44	Yates Johnson	TE	6'5	240	R-Fr.	Fayetteville, N.C. (Terry Sanford)
33 33	Jackson DeSilva Jordan Poole	WR LB	28 11	Demarcus Jones, II Darryl Jones	RB WR	5'10 6'3	210 195	R-So. Gr. Va.	Wendell, N.C. (Wake Forest) Beach, Va. (Princess Anne / Maryland)
34	Walt Gerard, V	SAF	29 99	Jaxon King	SAF DL	6'2 6'4	185	Fr. R-Fr.	Wilmington, N.C. (Hoggard)
34 35	Delbert Mimms, III Chase Hattley	RB LB	67	Claude Larkins Brendan Lawson	OL	6'2	282 290	So.	Hollywood, Fla. (Chaminade-Madonna) Swansboro, N.C. (Swansboro)
35	Christopher Scott, Jr.	DB	15 27	Keyon Lesane Ashton Locklear	WR WR	5'11 6'1	190 170	Jr. Fr.	Lumberton, N.C. (Butler) Apex, N.C. (Apex Friendship)
36 36	Devin Gardner Patrick Turner	RB LB	76	Patrick Matan	OL	6'4	310	R-Fr.	Chevy Chase, Md. (Gonzaga College HS)
37 38	Nicholas Treco Clay Craddock	NIC NIC	49 97	Matt McCabe Shane McDonough	OL P	6'6 6'1	290 200	R-Fr. Gr.	Cary, N.C. (Panther Creek) Clearwater, Fla. (Clearwater / Towson)
39	Foster Burt	CB	52 92	Timothy McKay Alex McLaughlin	OL LS	6'4 5'10	315 230	R-So.	Raleigh, N.C. (Wakefield) Matthews, N.C. (Weddington)
39 41	Jamie Shaw Caden Fordham	DE LB	54	Dylan McMahon	OL	6'4	300	R-Fr. R-So.	Savannah, Ga. (Savannah Christian)
42	Torren Wright	LB	14 34	Dreshun Miller Delbert Mimms, III	DB RB	6'2 5'11	186 215	Gr. R- So.	Atlanta, Ga. (Sprayberry / WVU / Auburn) Indianapolis, Ind. (Ben Davis)
43 43	Colby Johnson Ezemdi Udoh	LB TE	49	Reid Mitchell	TE	6'4	220	R-Fr.	Concord, N.C. (Cox Mill)
44 44	Brandon Cleveland Yates Johnson	DE TE	1 16	Isaiah Moore MJ Morris	LB QB	6'2 6'2	232 192	R-Gr. Fr.	Chester, Va. (Bird) Carrollton, Ga. (Carrollton)
45	Davin Vann	DT/E	31 94	Dillon Mosley Alec Neugent	WR	6'0 6'2	195 250	R-Fr. So.	Mount Airy, N.C. (East Surry) Winston-Salem, N.C. (E. Forsyth)
46 47	Nick Campbell Cedd Seabrough	DT TE	98	Caden Noonkester	P/K	6'6	200	R-Fr.	Waxhaw, N.C. (Marvin Ridge)
48 48	Cory Durden Fred Seabrough	DT TE	27 65	Jayland Parker Jacarrius Peak	LB OL	6'1 6'4	215 266	R-Fr. Fr.	Macon, Ga. (Westside) Valdosta, Ga. (Valdosta)
49	Matt McCabe	OL	6	Trent Pennix	TE	6'3	230	R-Jr.	Raleigh, N.C. (Sanderson) Knightdale, N.C. (Knightdale)
49 50	Reid Mitchell Grant Gibson	TE C	68 24	Luke Peters Derrek Pitts, Jr.	OL CB	6'4 6'1	275 193	Fr. R-Gr.	Dunbar, W.V. (Dunbar / WVU / Marshall)
52	Timothy McKay	OL	33 4	Jordan Poole Cecil Powell	LB CB	6'0 6'0	225 190	R-Fr. R-So.	Oakboro, N.C. (W. Stanly) Ft. Lauderdale, Fla. (Piper)
53 54	Derrick Eason Dylan McMahon	OL OL	58	Travali Price	DE	6'4	265	R-Fr.	Lincolnton N.C. (N. Lincoln)
55 56	Rylan Vann Zyun Reeves	OL DL	56 19	Zyun Reeves Ethan Rhodes	DL QB	6'7 6'3	275 198	R-Fr. Fr.	Winston-Salem, N.C. (E. Forsyth) Maiden, N.C. (Maiden)
56	Bryson Speas	OG	4 35	Porter Rooks Christopher Scott, Jr.	ŴR DB	6'1 6'0	195 170	So. R-Fr.	Charlotte, N.C. (Myers Park) Dacula, Ga. (Dacula)
57 58	Lyndon Cooper Travali Price	OL DE	2	Jaylon Scott	LB	6'1	225	Jr.	Shelby, N.C. (Shelby)
60 61	Blair Alexander Corey Ball	OL OL	47 48	Cedd Seabrough Fred Seabrough	TE TE	6'4 6'4	245 250	R-Fr. R-Fr.	Swainsboro, Ga. (Swainsboro) Swainsboro, Ga. (Swainsboro)
62	Jaleel Davis	OL	39	Jamie Shaw	DE	6'4	230	R-So.	Sanford, N.C. (Sandhills)
64 65	Chandler Zavala Jacarrius Peak	OG OL	91 85	Joe Shimko Anthony Smith	LS WR	6'0 6'2 5'9	220 190	Jr. So.	Belmar, N.J. (Wall Township) Huntington, Md. (Huntington)
67	Brendan Lawson	OL	90 22	Collin Smith Teshaun Smith	K/P CB	5'9 6'3	185 190	R- So. R - Jr.	Gibsonville, N.C. (E. Guilford) Ft. Lauderdale, Fla. (Western)
68 71	Luke Peters Thornton Gentry	OL OL	56	Bryson Speas	OG	6'3	310	R-Gr.	Greensboro, N.C. (Dudley)
72 74	Sean Hill Anthony Belton	OL OT	0 96	Demie Sumo-Karngbaye Brooks Sturgeon	RB K	6'0 6'2	210 187	So. Fr.	Willingboro, N.J. (Willingboro) Norcross, Ga. (Wesleyan School)
75	Anthony Carter, Jr.	OL	32	Drake Thomas	LB	6'0	230	Jr.	Wake Forest, N.C. (Heritage)
76 82	Patrick Matan Terrell Timmons, Jr.	OL WR	5 31	Thayer Thomas Daejuan Thompson	WR LB	6'0 6'2 6'2	195 183	R-Gr. Fr.	Wake Forest, N.C. (Heritage) Whiteville, N.C. (Whiteville)
83	Joshua Crabtree	WR	82 29	Terrell Timmons, Jr. Christopher Toudle	WR TE	6'2 6'4	180 240	Fr. R-So.	Greensboro, N.C. (N. Guilford) Wilmington, N.C. (Hoggard)
85 87	Anthony Smith Kameron Walker	WR TE	37	Nicholas Treco	NIC	5'11	185	R-So.	Charlotte, N.C. (Mallard Creek)
89 90	Jakolbe Baldwin Collin Smith	WR K/P	36 43	Patrick Turner Ezemdi Udoh	LB TE	6'1 6'5	220 247	R-Fr. R-Fr.	Dallas, Texas (Highland Park / Navy) Fayetteville, N.C. (Terry Sandford)
91	Joe Shimko	LS	45	Davin Vann	DT/E	6'5 6'2	295	So.	Carv N C (Carv)
91 92	Jerome Williams Alex McLaughlin	DT LS	55 26	Rylan Vann Jackson Vick	OL DB	6'1 6'0	295 172	Fr. Fr.	Cary, N.C. (Cary) Bailey, N.C. (Southern Nash) Rock Hill, S.C. (Northwestern) Canton, N.C. (Pisgah)
94	Alec Neugent	DL	94 87	Kanoah Vinesett	К	6'1 6'5	186 250	Fr. R-So.	Rock Hill, S.C. (Northwestern)
94 95	Kanoah Vinesett Andrew Washburn	K DL	95	Kameron Walker Andrew Washburn	TE DL	6'3	252	Fr.	Mooresville, N.C. (Mooresville)
96 97	Brooks Sturgeon Shane McDonough	K	3 91	Aydan White Jerome Williams	CB DT	6'0 6'1	185 275	So. R-So.	Asheville, N.C. (Christ School) Jacksonville, N.C. (SW Onslow)
98	Aiden Hollingsworth	DL	11	Payton Wilson	LB	6'4	240	R-Jr.	Hillsborough, N.C. (Orange)
98 99	Caden Noonkester DJ Jackson	P/K DT	42 64	Torren Wright Chandler Zavala	LB OG	6'3 6'5	205 325	Fr. R-Gr.	Kannapolis, N.C. (Brown) Boynton Bch, Fla. (Forest Prk / Fairmont St.)
99	Claude Larkins	DL						R - redshirt	, , ,



NC STATE

Quick Facts

Name:North Carolina State University
Location:Raleigh, North Carolina
Founded:1887
Chancellor:Dr. Randy Woodson
Athletics Director:Boo Corrigan
Enrollment:
Nickname:Wolfpack
Colors:Red (PMS 186) and White
Bowl Record:17-15-1



2022 Results

<u>[</u>	<u>Date</u>	<u>Opponent</u>	<u>Score</u>
5	Sept. 3	at East Carolina	W, 21-20
5	Sept. 10	CHARLESTON SOUTHERN	W, 55-3
S	Sept. 17	TEXAS TECH	W, 27-14
S	Sept. 24	UCONN	W, 41-10
(Oct. 1	at Clemson*	L, 30-20
0	Oct. 8	FLORIDA STATE*	W, 19-17
0	Dct. 15	at Syracuse*	L, 24-9
(Oct. 27	VIRGINIA TECH*	W, 22-21
ſ	lov. 5	WAKE FOREST*	W, 30-21
ſ	lov. 12	BOSTON COLLEGE*	L, 21-20
ſ	lov. 19	at Louisville*	L, 25-10
1	lov. 25	at North Carolina*	W, 30-27 201

Record: 8-4 overall, 4-4 ACC*

Head Coach DAVE DOEREN





Doeren's Head Coaching Record

Year	School	w	L	Bowl
2011	Northern Illinois	11	3	GoDaddy.com
2012	Northern Illinois	12	1	Orange
2013	NC State	3	9	
2014	NC State	8	5	Bitcoin St. Petersburg
2015	NC State	7	6	Belk
2016	NC State	7	6	Independence
2017	NC State	9	4	Hyundai Sun
2018	NC State	9	4	Taxslayer Gator
2019	NC State	4	8	
2020	NC State	7	3	Taxslayer Gator
2021	NC State	9	3	SDCCU Holiday
2022	NC State	8	4	Duke's Mayo
Overall		95	57	10 Bowls

COACHING STAFF

Dave DoerenHead Coach			
Robert AnaeOffensive Coordinator			
Tony GibsonDefensive Coordinator/LBs			
Freddie Aughtry-LindsayNickels			
Joe DeForestSafeties			
Todd GoebbelSpecial Teams Coordinator/TE/FB			
Brian MitchellCornerbacks			
Joker PhillipsAsst HC/WR			
Kurt RoperRunning Backs			
Garett TujagueOffensive Line			
Charley WilesDefensive Line			

WOLFPACK



DEPTH CHART

		OFFENSE	
Pos	No	Name	Ht, Wt, Yr.
LT	56	Bryson Speas	6-3, 310, R-Gr.
or	74 64	Anthony Belton Chander Zavala	6-6, 330, R-So. 6-5, 325, R-Gr.
LG	75	Anthony Carter, Jr.	6-3, 300, R-Fr.
С	54	Dylan McMahon	6-4, 300, R-So.
PC	57	Lyndon Cooper	6-2, 315, R-Fr.
RG	53 72	Derrick Eason Sean Hill	6-4, 315, R-Jr. 6-3, 315, R-Fr.
RT	52	Timothy McKay	6-4, 315, R-Gr.
v	76	Patrick Matan	6-4, 310, R-Fr.
Y	6 47	Trent Pennix Cedric Seabrough	6-3, 230, R-Jr. 6-4, 245, F-Fr.
н	29	Chris Toudle	6-4, 240, R-So.
v	87	Kam Walker	6-5, 250, R-So.
X	11 84	Darryl Jones Jasiah Provillon	6-3, 195, Gr. 6-2, 205, R-Jr.
SL	5	Thayer Thomas	6-0, 195, R-Gr.
	4 21	Porter Rooks	6-1, 195, So.
z	15	Jalen Coit Keyon Lesane	5-11, 171, R-Fr. 5-11, 190, Jr.
-	8	Julian Gray	5-11, 197, R-Fr.
QB	82	Terrell Timmons, Jr.	6-2, 180, Fr.
QD	16 10	MJ Morris Ben Finley	6-2, 192, Fr. 6-3, 201, R-Fr.
	14	Jack Chambers	5-10, 190, Gr.
RB	3	Jordan Houston	5-10, 192, Jr.
	24 28	Michael Allen Demarcus Jones, II	5-11, 200, Fr. 5-10, 210, R-So.
	34	Delbert Mimms, III	5-11, 215, R-So.
		DEFENSE	
Pos	No	Name	Ht, Wt, Yr
LE	45 44	Davin Vann Brandon Cleveland	6-2, 295, So. 6-4, 290, Fr.
Ν	48	Corey Durden	6-4, 305, R-Gr.
N RE	5	Corey Durden C.J. Clark	6-4, 305, R-Gr. 6-3, 300, R-So.
RE	5 58	Corey Durden C.J. Clark Travali Price	6-4, 305, R-Gr. 6-3, 300, R-So. 6-4, 265, R-Fr.
RE SAM	58 58 32 27	Corey Durden C.J. Clark Travali Price Drake Thomas Jayland Parker	6-4, 305, R-Gr. 6-3, 300, R-So. 6-4, 265, R-Fr. 6-0, 230, Jr. 6-1, 215, R-Fr.
RE	58 32 27 1	Corey Durden C.J. Clark Travali Price Drake Thomas Jayland Parker Isaiah Moore	6-4, 305, R-Gr. 6-3, 300, R-So. 6-4, 265, R-Fr. 6-0, 230, Jr. 6-1, 215, R-Fr. 6-2, 232, R-Gr.
RE SAM	58 58 32 27	Corey Durden C.J. Clark Travali Price Drake Thomas Jayland Parker Isaiah Moore Devon Betty	6-4, 305, R-Gr. 6-3, 300, R-So. 6-4, 265, R-Fr. 6-0, 230, Jr. 6-1, 215, R-Fr. 6-2, 232, R-Gr. 6-1, 225, So.
RE SAM MLB WLB	5 58 32 27 1 26 11 2	Corey Durden C.J. Clark Travali Price Drake Thomas Jayland Parker Isaiah Moore Devon Betty Payton Wilson Jaylon Scott	6-4, 305, R-Gr. 6-3, 300, R-So. 6-4, 265, R-Fr. 6-0, 230, Jr. 6-1, 215, R-Fr. 6-2, 232, R-Gr. 6-1, 225, So. 6-4, 240, R-Jr. 6-1, 225, Jr.
RE SAM MLB WLB NIC	58 32 27 1 26 11 2 13	Corey Durden C.J. Clark Travali Price Drake Thomas Jayland Parker Isaiah Moore Devon Betty Payton Wilson Jaylon Scott Tyler Baker-Williams	6-4, 305, R-Gr. 6-3, 300, R-So. 6-4, 265, R-Fr. 6-0, 230, Jr. 6-1, 215, R-Fr. 6-2, 232, R-Gr. 6-1, 225, So. 6-4, 240, R-Jr. 6-1, 225, Jr 6-0, 205, Sr.
RE SAM MLB WLB	58 32 27 1 26 11 2 13 12	Corey Durden C.J. Clark Travali Price Drake Thomas Jayland Parker Isaiah Moore Devon Betty Payton Wilson Jaylon Scott Tyler Baker-Williams Devan Boykin	6-4, 305, R-Gr. 6-3, 300, R-So. 6-4, 265, R-Fr. 6-0, 230, Jr. 6-1, 215, R-Fr. 6-2, 232, R-Gr. 6-1, 225, So. 6-4, 240, R-Jr. 6-1, 225, Jr 6-0, 205, Sr. 5-10, 185, So.
RE SAM MLB WLB NIC or LC or	58 32 27 1 26 11 2 13 12 3 24	Corey Durden C.J. Clark Travali Price Drake Thomas Jayland Parker Isaiah Moore Devon Betty Payton Wilson Jaylon Scott Tyler Baker-Williams Devan Boykin Aydan White Derrek Pitts, Jr.	6-4, 305, R-Gr. 6-3, 300, R-So. 6-4, 265, R-Fr. 6-0, 230, Jr. 6-1, 215, R-Fr. 6-2, 232, R-Gr. 6-1, 225, So. 6-4, 240, R-Jr. 6-1, 225, Jr 6-0, 205, Sr. 5-10, 185, So. 6-0, 185, So. 6-1, 193, R-Gr.
RE SAM MLB WLB NIC or LC or SS	5 58 32 27 1 26 11 2 13 12 3 24 4	Corey Durden C.J. Clark Travali Price Drake Thomas Jayland Parker Isaiah Moore Devon Betty Payton Wilson Jaylon Scott Tyler Baker-Williams Devan Boykin Aydan White Derrek Pitts, Jr. Cyrus Fagan	6-4, 305, R-Gr. 6-3, 300, R-So. 6-4, 265, R-Fr. 6-0, 230, Jr. 6-1, 215, R-Fr. 6-2, 232, R-Gr. 6-1, 225, So. 6-4, 240, R-Jr. 6-1, 225, Jr 6-0, 205, Sr. 5-10, 185, So. 6-0, 185, So. 6-1, 193, R-Gr. 6-1, 197, R-Gr.
RE SAM MLB WLB NIC or LC or	58 32 27 1 26 11 2 13 12 3 24	Corey Durden C.J. Clark Travali Price Drake Thomas Jayland Parker Isaiah Moore Devon Betty Payton Wilson Jaylon Scott Tyler Baker-Williams Devan Boykin Aydan White Derrek Pitts, Jr.	6-4, 305, R-Gr. 6-3, 300, R-So. 6-4, 265, R-Fr. 6-0, 230, Jr. 6-1, 215, R-Fr. 6-2, 232, R-Gr. 6-1, 225, So. 6-4, 240, R-Jr. 6-1, 225, Jr 6-0, 205, Sr. 5-10, 185, So. 6-1, 193, R-Gr. 6-1, 197, R-Gr. 5-10, 190, Jr. 5-10, 186, Sr.
RE SAM MLB WLB NIC or LC or SS or FS	5 58 32 27 1 26 11 2 13 12 3 24 4 6 10 20	Corey Durden C.J. Clark Travali Price Drake Thomas Jayland Parker Isaiah Moore Devon Betty Payton Wilson Jaylon Scott Tyler Baker-Williams Devan Boykin Aydan White Derrek Pitts, Jr. Cyrus Fagan Jakeen Harris Tanner Ingle Sean Brown	6-4, 305, R-Gr. 6-3, 300, R-So. 6-4, 265, R-Fr. 6-0, 230, Jr. 6-1, 215, R-Fr. 6-2, 232, R-Gr. 6-1, 225, So. 6-4, 240, R-Jr. 6-1, 225, Jr 6-0, 205, Sr. 5-10, 185, So. 6-1, 193, R-Gr. 6-1, 197, R-Gr. 5-10, 190, Jr. 5-10, 186, Sr. 6-0, 195, R-Fr.
RE SAM MLB WLB NIC or LC or SS or	5 58 32 27 1 26 11 2 13 12 3 24 6 10 20 25	Corey Durden C.J. Clark Travali Price Drake Thomas Jayland Parker Isaiah Moore Devon Betty Payton Wilson Jaylon Scott Tyler Baker-Williams Devan Boykin Aydan White Derrek Pitts, Jr. Cyrus Fagan Jakeen Harris Tanner Ingle Sean Brown Shyheim Battle	6-4, 305, R-Gr. 6-3, 300, R-So. 6-4, 265, R-Fr. 6-0, 230, Jr. 6-1, 215, R-Fr. 6-2, 232, R-Gr. 6-1, 225, So. 6-4, 240, R-Jr. 6-1, 225, Jr 6-0, 205, Sr. 5-10, 185, So. 6-0, 185, So. 6-1, 193, R-Gr. 5-10, 190, Jr. 5-10, 186, Sr. 6-0, 195, R-Fr. 6-2, 195, R-So.
RE SAM MLB WLB NIC or LC or SS or FS	5 58 32 27 1 26 11 2 13 12 3 24 4 6 10 20	Corey Durden C.J. Clark Travali Price Drake Thomas Jayland Parker Isaiah Moore Devon Betty Payton Wilson Jaylon Scott Tyler Baker-Williams Devan Boykin Aydan White Derrek Pitts, Jr. Cyrus Fagan Jakeen Harris Tanner Ingle Sean Brown Shyheim Battle Teshaun Smith	6-4, 305, R-Gr. 6-3, 300, R-So. 6-4, 265, R-Fr. 6-0, 230, Jr. 6-1, 215, R-Fr. 6-2, 232, R-Gr. 6-1, 225, So. 6-4, 240, R-Jr. 6-1, 225, Jr 6-0, 205, Sr. 5-10, 185, So. 6-1, 193, R-Gr. 6-1, 197, R-Gr. 5-10, 196, Sr. 6-0, 195, R-Fr. 6-2, 195, R-So. 6-3, 190, R-Jr.
RE SAM MLB WLB NIC Or LC or SS or FS RC	5 58 32 27 1 26 11 2 3 12 3 24 6 10 20 25 22	Corey Durden C.J. Clark Travali Price Drake Thomas Jayland Parker Isaiah Moore Devon Betty Payton Wilson Jaylon Scott Tyler Baker-Williams Devan Boykin Aydan White Derrek Pitts, Jr. Cyrus Fagan Jakeen Harris Tanner Ingle Sean Brown Shyheim Battle Teshaun Smith	6-4, 305, R-Gr. 6-3, 300, R-So. 6-4, 265, R-Fr. 6-0, 230, Jr. 6-1, 215, R-Fr. 6-2, 232, R-Gr. 6-1, 225, So. 6-4, 240, R-Jr. 6-1, 225, Jr 6-0, 205, Sr. 5-10, 185, So. 6-0, 185, So. 6-1, 193, R-Gr. 6-1, 197, R-Gr. 5-10, 190, Jr. 5-10, 186, Sr. 6-0, 195, R-Fr. 6-2, 195, R-So. 6-3, 190, R-Jr.
RE SAM MLB WLB NIC or LC or SS or FS	5 58 32 27 1 26 11 2 3 12 3 24 4 6 10 20 25 22 No 32	Corey Durden C.J. Clark Travali Price Drake Thomas Jayland Parker Isaiah Moore Devon Betty Payton Wilson Jaylon Scott Tyler Baker-Williams Devan Boykin Aydan White Derrek Pitts, Jr. Cyrus Fagan Jakeen Harris Tanner Ingle Sean Brown Shyheim Battle Teshaun Smith SPECIAL TEAMS Name Christopher Dunn	6-4, 305, R-Gr. 6-3, 300, R-So. 6-4, 265, R-Fr. 6-0, 230, Jr. 6-1, 215, R-Fr. 6-2, 232, R-Gr. 6-1, 225, So. 6-4, 240, R-Jr. 6-1, 225, Jr 6-0, 205, Sr. 5-10, 185, So. 6-1, 193, R-Gr. 6-1, 193, R-Gr. 6-1, 197, R-Gr. 5-10, 196, Sr. 6-0, 195, R-Fr. 6-2, 195, R-So. 6-3, 190, R-Jr. Ht, Wt, Yr 5-8, 170, Gr.
RE SAM MLB WLB NIC or LC or SS or FS RC Pos PK	5 58 32 27 1 26 11 2 3 12 3 24 4 6 10 20 25 22 No 32 90	Corey Durden C.J. Clark Travali Price Drake Thomas Jayland Parker Isaiah Moore Devon Betty Payton Wilson Jaylon Scott Tyler Baker-Williams Devan Boykin Aydan White Derrek Pitts, Jr. Cyrus Fagan Jakeen Harris Tanner Ingle Sean Brown Shyheim Battle Teshaun Smith SPECIAL TEAMS Name Christopher Dunn Collin Smith	6-4, 305, R-Gr. 6-3, 300, R-So. 6-4, 265, R-Fr. 6-0, 230, Jr. 6-1, 215, R-Fr. 6-2, 232, R-Gr. 6-1, 225, So. 6-4, 240, R-Jr. 6-1, 225, Jr 6-0, 205, Sr. 5-10, 185, So. 6-1, 193, R-Gr. 6-1, 197, R-Gr. 5-10, 190, Jr. 5-10, 195, R-Fr. 6-2, 195, R-So. 6-3, 190, R-Jr. 5-8, 170, Gr. 5-9, 185, R-So.
RE SAM MLB WLB NIC or LC or SS or FS RC	5 58 32 27 1 26 11 2 3 12 3 24 4 6 10 20 25 22 No 32	Corey Durden C.J. Clark Travali Price Drake Thomas Jayland Parker Isaiah Moore Devon Betty Payton Wilson Jaylon Scott Tyler Baker-Williams Devan Boykin Aydan White Derrek Pitts, Jr. Cyrus Fagan Jakeen Harris Tanner Ingle Sean Brown Shyheim Battle Teshaun Smith SPECIAL TEAMS Name Christopher Dunn Collin Smith Caden Noonkester	6-4, 305, R-Gr. 6-3, 300, R-So. 6-4, 265, R-Fr. 6-0, 230, Jr. 6-1, 215, R-Fr. 6-2, 232, R-Gr. 6-1, 225, So. 6-4, 240, R-Jr. 6-1, 225, Jr. 6-0, 205, Sr. 5-10, 185, So. 6-0, 185, So. 6-1, 193, R-Gr. 6-1, 193, R-Gr. 5-10, 196, Sr. 6-3, 190, Jr. 5-10, 186, Sr. 6-3, 190, R-Jr. 6-3, 190, R-Jr. 5-9, 185, R-So. 6-3, 190, Gr. 5-9, 185, R-So. 6-6, 200, R-Fr. 6-1, 200, Gr.
RE SAM MLB WLB NIC or SS or FS RC Pos PK P KO	5 58 32 27 1 26 11 2 3 12 3 24 4 6 10 20 25 22 90 8 97 90	Corey Durden C.J. Clark Travali Price Drake Thomas Jayland Parker Isaiah Moore Devon Betty Payton Wilson Jaylon Scott Tyler Baker-Williams Devan Boykin Aydan White Derrek Pitts, Jr. Cyrus Fagan Jakeen Harris Tanner Ingle Sean Brown Shyheim Battle Teshaun Smith SPECIAL TEAMS Name Christopher Dunn Collin Smith Caden Noonkester Shane McDonough Collin Smith	6-4, 305, R-Gr. 6-3, 300, R-So. 6-4, 265, R-Fr. 6-0, 230, Jr. 6-1, 215, R-Fr. 6-2, 232, R-Gr. 6-1, 225, So. 6-4, 240, R-Jr. 6-1, 225, Jr 6-0, 205, Sr. 5-10, 185, So. 6-0, 185, So. 6-0, 185, So. 6-1, 193, R-Gr. 5-10, 190, Jr. 5-10, 195, R-Fr. 6-2, 195, R-So. 6-3, 190, R-Jr. 5-8, 170, Gr. 5-9, 185, R-So. 6-1, 200, Gr. 5-9, 185, R-So.
RE SAM MLB WLB NIC or LC or SS or FS RC Pos PK P	5 58 32 27 1 26 11 2 13 12 3 24 4 6 10 20 25 22 90 98 97 90 91	Corey Durden C.J. Clark Travali Price Drake Thomas Jayland Parker Isaiah Moore Devon Betty Payton Wilson Jaylon Scott Tyler Baker-Williams Devan Boykin Aydan White Derrek Pitts, Jr. Cyrus Fagan Jakeen Harris Tanner Ingle Sean Brown Shyheim Battle Teshaun Smith SPECIAL TEAMS Name Christopher Dunn Collin Smith Caden Noonkester Shane McDonough Collin Smith Joe Shimko	6-4, 305, R-Gr. 6-3, 300, R-So. 6-4, 265, R-Fr. 6-0, 230, Jr. 6-1, 215, R-Fr. 6-2, 232, R-Gr. 6-1, 225, So. 6-4, 240, R-Jr. 6-1, 225, Jr 6-0, 205, Sr. 5-10, 185, So. 6-0, 185, So. 6-1, 193, R-Gr. 6-1, 197, R-Gr. 5-10, 196, Sr. 6-0, 195, R-Fr. 6-2, 195, R-So. 6-3, 190, R-Jr. 5-9, 185, R-So. 6-1, 200, Gr. 5-9, 185, R-So. 6-1, 200, Gr. 5-9, 185, R-So. 6-0, 220, Jr.
RE SAM MLB WLB NIC or SS or FS RC Pos PK P KO	5 58 32 27 1 26 11 2 3 12 3 24 4 6 10 20 25 22 90 898 997 90	Corey Durden C.J. Clark Travali Price Drake Thomas Jayland Parker Isaiah Moore Devon Betty Payton Wilson Jaylon Scott Tyler Baker-Williams Devan Boykin Aydan White Derrek Pitts, Jr. Cyrus Fagan Jakeen Harris Tanner Ingle Sean Brown Shyheim Battle Teshaun Smith SPECIAL TEAMS Name Christopher Dunn Collin Smith Caden Noonkester Shane McDonough Collin Smith	6-4, 305, R-Gr. 6-3, 300, R-So. 6-4, 265, R-Fr. 6-1, 215, R-Fr. 6-2, 232, R-Gr. 6-1, 225, So. 6-4, 240, R-Jr. 6-1, 225, Jr 6-0, 205, Sr. 5-10, 185, So. 6-1, 193, R-Gr. 6-1, 197, R-Gr. 5-10, 186, Sr. 6-0, 195, R-Fr. 6-2, 195, R-So. 6-3, 190, R-Jr. Ht, Wt, Yr 5-8, 170, Gr. 5-9, 185, R-So. 6-1, 200, Gr. 5-9, 185, R-So. 6-0, 220, Jr. 5-10, 230, R-Fr. 6-2, 200, R-Fr. 6-4, 200, R-Fr. 6-5, 200, R-Fr. 6-5, 200, R-Fr. 5-9, 185, R-So. 6-7, 200, R-Fr. 6-7, 2
RE SAM MLB WLB NIC or LC or SS or FS RC Pos PK P KO LS H	5 58 32 27 1 26 11 2 13 12 3 24 4 6 10 20 25 22 No 32 90 98 97 90 98 97 99 97 99 97	Corey Durden C.J. Clark Travali Price Drake Thomas Jayland Parker Isaiah Moore Devon Betty Payton Wilson Jaylon Scott Tyler Baker-Williams Devan Boykin Aydan White Derrek Pitts, Jr. Cyrus Fagan Jakeen Harris Tanner Ingle Sean Brown Shyheim Battle Teshaun Smith SPECIAL TEAMS Name Christopher Dunn Collin Smith Caden Noonkester Shane McDonough Collin Smith Joe Shimko Alex McLaughlin Caden Noonkester Shane McDonough	6-4, 305, R-Gr. 6-3, 300, R-So. 6-4, 265, R-Fr. 6-1, 215, R-Fr. 6-2, 232, R-Gr. 6-1, 225, So. 6-4, 240, R-Jr. 6-1, 225, Jr 6-0, 205, Sr. 5-10, 185, So. 6-0, 185, So. 6-1, 197, R-Gr. 5-10, 190, Jr. 5-10, 186, Sr. 6-2, 195, R-So. 6-3, 190, R-Jr. Ht, Wt, Yr 5-8, 170, Gr. 5-9, 185, R-So. 6-1, 200, Gr. 5-10, 230, R-Fr. 6-2, 200, R-Fr. 6-2, 00, R-Fr. 6-1, 200, Gr. 5-10, 230, R-Fr. 6-1, 200, Gr.
RE SAM MLB WLB NIC or LC or SS or FS RC Pos PK P KO LS	5 58 32 27 1 26 11 2 13 12 3 24 4 6 10 20 25 22 No 98 97 90 98 97 5	Corey Durden C.J. Clark Travali Price Drake Thomas Jayland Parker Isaiah Moore Devon Betty Payton Wilson Jaylon Scott Tyler Baker-Williams Devan Boykin Aydan White Derrek Pitts, Jr. Cyrus Fagan Jakeen Harris Tanner Ingle Sean Brown Shyheim Battle Teshaun Smith Christopher Dunn Collin Smith Caden Noonkester Shane McDonough Collin Smith Joe Shimko Alex McLaughlin Caden Noonkester Shane McDonough Thayer Thomas	6-4, 305, R-Gr. 6-3, 300, R-So. 6-4, 265, R-Fr. 6-0, 230, Jr. 6-1, 215, R-Fr. 6-2, 232, R-Gr. 6-1, 225, So. 6-4, 240, R-Jr. 6-1, 225, Jr. 6-0, 205, Sr. 5-10, 185, So. 6-0, 185, So. 6-1, 193, R-Gr. 6-1, 197, R-Gr. 5-10, 186, Sr. 6-2, 195, R-So. 6-3, 190, R-Jr. 5-8, 170, Gr. 5-9, 185, R-So. 6-6, 200, R-Fr. 6-1, 200, Gr. 5-9, 185, R-So. 6-0, 220, Jr. 5-10, 230, R-Fr. 6-1, 200, Gr. 5-10, 230, R-Fr. 6-1, 200, Gr. 5-10, 230, R-Fr. 6-1, 200, Gr. 5-10, 230, R-Fr. 6-1, 200, Gr. 6-0, 200, Jr. 5-10, 230, R-Fr. 6-1, 200, Gr. 6-0, 200, Gr. 6-0, 195, R-Gr.
RE SAM MLB WLB NIC or LC or SS or FS RC Pos PK P KO LS H	5 58 32 27 1 26 11 2 13 24 4 6 10 20 25 22 90 92 90 91 92 98 97 5 21 8	Corey Durden C.J. Clark Travali Price Drake Thomas Jayland Parker Isaiah Moore Devon Betty Payton Wilson Jaylon Scott Tyler Baker-Williams Devan Boykin Aydan White Derrek Pitts, Jr. Cyrus Fagan Jakeen Harris Tanner Ingle Sean Brown Shyheim Battle Teshaun Smith SPECIAL TEAMS Name Christopher Dunn Collin Smith Caden Noonkester Shane McDonough Collin Smith Joe Shimko Alex McLaughlin Caden Noonkester Shane McDonough	6-4, 305, R-Gr. 6-3, 300, R-So. 6-4, 265, R-Fr. 6-0, 230, Jr. 6-1, 215, R-Fr. 6-2, 232, R-Gr. 6-1, 225, So. 6-4, 240, R-Jr. 6-1, 225, Jr. 6-0, 205, Sr. 5-10, 185, So. 6-0, 185, So. 6-1, 193, R-Gr. 5-10, 186, Sr. 6-1, 195, R-Fr. 6-2, 195, R-So. 6-3, 190, R-Jr. Ht , Wt, Yr 5-8, 170, Gr. 5-9, 185, R-So. 6-6, 200, R-Fr. 6-1, 200, Gr. 5-9, 185, R-So. 6-0, 220, Jr. 5-10, 230, R-Fr. 6-1, 200, Gr. 5-10, 195, R-Gr. 5-11, 171, R-Fr. 5-11, 177, R-Fr.
RE SAM MLB WLB NIC Or SS Or FS RC Pos PK P KO LS H PR	5 58 32 27 1 26 11 2 13 12 3 24 4 6 10 20 25 22 90 97 90 91 92 97 5 21	Corey Durden C.J. Clark Travali Price Drake Thomas Jayland Parker Isaiah Moore Devon Betty Payton Wilson Jaylon Scott Tyler Baker-Williams Devan Boykin Aydan White Derrek Pitts, Jr. Cyrus Fagan Jakeen Harris Tanner Ingle Sean Brown Shyheim Battle Teshaun Smith SPECIAL TEAMS Name Christopher Dunn Collin Smith Caden Noonkester Shane McDonough Collin Smith Joe Shimko Alex McLaughlin Caden Noonkester Shane McDonough Thayer Thomas Jalen Coit	6-4, 305, R-Gr. 6-3, 300, R-So. 6-4, 265, R-Fr. 6-0, 230, Jr. 6-1, 215, R-Fr. 6-2, 232, R-Gr. 6-1, 225, So. 6-4, 240, R-Jr. 6-1, 225, Jr. 6-0, 205, Sr. 5-10, 185, So. 6-0, 185, So. 6-1, 193, R-Gr. 6-1, 193, R-Gr. 5-10, 196, Sr. 6-3, 190, Jr. 5-10, 186, Sr. 6-3, 190, R-Jr. 6-3, 190, R-Jr. 5-9, 185, R-So. 6-3, 190, Gr. 5-9, 185, R-So. 6-1, 200, Gr. 5-9, 185, R-So. 6-0, 220, Jr. 5-10, 230, R-Fr. 6-1, 200, Gr. 5-10, 195, R-Gr. 5-11, 200, Gr. 5-11, 200, Gr. 6-2, 195, R-Gr. 5-11, 200, Gr. 6-3, 190, R-Fr. 6-1, 200, Gr. 6-4, 200, R-Fr. 6-5, 200, R-Fr. 6-1, 200, Gr. 5-10, 195, R-Gr. 5-11, 200, Gr. 6-1, 200, Gr. 6-2, 195, R-Gr. 5-11, 200, Gr. 6-3, 190, R-Fr. 6-4, 200, R-Fr. 6-5, 200, R-Fr. 6-5, 200, R-Fr. 6-1, 200, Gr. 5-10, 195, R-Gr. 5-11, 200, Gr. 6-2, 195, R-Gr. 5-11, 200, Gr. 6-3, 190, R-Fr. 6-4, 200, R-Fr. 6-5, 200, R-Fr. 6-5, 200, R-Fr. 6-5, 200, R-Fr. 6-1, 200, Gr. 5-10, 195, R-Gr. 5-11, 200, Gr. 6-2, 195, R-Gr. 5-11, 200, Gr. 6-3, 195, R-Gr. 5-11, 200, Gr. 6-4, 200, R-Fr. 6-5, 200, R-Fr.

2022 STATISTICS							
TOTAL OFFENSE	G	Play	s Rush	Pass	Tota	al Av	/g/G
Devin Leary	6	216	1	126	5 126	6 2	11.0
MJ Morris	5	135	88	648	736	5 14	47.2
Jordan Houston	11	127	530	0	530) 43	8.2
Ben Finley	2	81	-8	472	464	2	32.0
PASSING	G	Comp-A	Att-Int	Pct	Yards	TD	Avg/G
Devin Leary	6	118-193		61.1		11	210.8
MJ Morris	5	52-86-1		60.5	648	7	129.6
Ben Finley	2	43-75-1		57.3	472	3	236.0
Jack Chambers	9	32-64-0)	50.0		1	28.05
RUSHING	G	Rush	Yards	Avg .	TD	LP	Avg/G
Jordan Houston	11	127	530		0	16	48.2
D. Sumo-Karngbaye	8	55	305	5.5	3	24	38.1
Michael Allen	6	50	263			36	43.8
RECEIVING	G	<u>Re</u> c	Yards	Avg	TD I	.Р	Avg/G
Thayer Thomas	12	53	588	-		75	49.0
, Keyon Lesane	12	29	312	10.8		44	26.0
Darryl Jones	12	27	231			18	19.3
SCORING	-	TD FO	G 2x	PA	Г Pt	s	
Christopher Dunn			4-25 -			.02	
Thayer Thomas		4 -	-	-		4	
Demie Sumo-Karngl		-	-	-		4	
PUNTING		Yards	Δυσ	LP	Bloc	kod	
Shane McDonough				59	0	<u>Neu</u>	
Caden Noonkester			41.4	67	0		
	PU			кіс	v		
RETURNS	-	Yds	Avg	No	Yds_	Avg	
Thayer Thomas	15	120	8.0				
Julian Gray				16	380	23.8	3
DEFENSIVE	UT	AT	Total	TFL	:	Sacks	
Drake Thomas	44	46	90	15-	61	6.5-42	1
Tanner Ingle	37	36	73	6.5	-16	0.5-1	
Payton Wilson	34	38	72	9.5	-32	2.5-18	3
Isaiah Moore	37		71	13.	5-49	3-22	
INTERCEPTIONS		No	Yds	Avg	TD	LP	
Aydan White		4	84	21.0	1	84	Ļ
Five players with		2					
TEAM STATISTICS				CSU		OPI	
Scoring (Avg)			304 ((25.3)	2	33 (1	9.4)
First Downs				52		198	
Rushing Yards				152		1,233	
Rushing Attempts				24		349	
Passing Yards				570	2,675		
Comp-Att-Int				423-6	2	44-42	
Total Offense				122	2.	3,90	
Avg Yards Per Game				3.5		325	
Fumbles-Lost				3-8		525. 9-3	
Penalties-Yards				-8 712		91-7	
3rd Down Conv/Pct			00-1/	8/37%	53	3-171,	51%

33

28

R - redshirt

Touchdowns Scored



A CELEBRATION OF COLLEGE FOOTBALL

Bowl Season is one of the greatest and longest running traditions in American sports, taking place in late December and running through New Year's Day, and has been college football's post-season for over 100 years. It promotes the grand tradition of the bowl system and its endearing value to student-athletes, highlighting the broader university and college communities, including spirit squads, marching bands, athletic staff and fans. Bowl Season spotlights the distinctiveness of each of the bowl games along with their histories and traditions and their proud communities — embracing and honoring the bowl experience for present and future generations.

BOWLSEASON.COM | @BOWLSEASON

HISTORY OF THE BOWL



The 2022 Duke's Mayo Bowl celebrates the 21st anniversary of the bowl game playing in Charlotte, N.C.

On Thursday, May 2, 2002, the NCAA Bowl Certification Committee formally granted approval for a new bowl game to be played in Charlotte. The inaugural game kicked off on Saturday, December 28, 2002.

The bowl game has been a crucial part of the success and growth of college football in Charlotte, paving the way for the Subway ACC Football Championship and the Duke's Mayo Classic.

Through 2021, the bowl game has welcomed 989,585 fans to Charlotte, averaging almost 50,000 fans per year. It was limited to 1,500 fans last year due to COVID-19 protocols.

The bowl has reached almost 60 million television households and produced an economic impact of over \$300 million to the city and the surrounding region.

From the first game in 2002, then known as the Continental Tire Bowl, to the present, the bowl game has showcased some of the greatest college football players and matchups in history.

The 2017 contest when Wake Forest defeated Texas A&M, 55-52, was selected by the Football Bowl Association 150th Anniversary Committee as the 16th greatest bowl game in college football history.

The first bowl game to call the Carolinas home, the Duke's Mayo Bowl was founded in 2002 by Raycom Sports. Ken Haines, President & CEO of Raycom, envisioned a major college bowl game in Charlotte at Bank of America Stadium.

Raycom transferred ownership to non-profit Charlotte Collegiate Football in 2005, which was merged with the Charlotte Regional Sports Commission in 2013 to form the Charlotte Sports Foundation.

This is the third year with Carolinas-founded Duke's Mayonnaise as the title sponsor. The partnership with Duke's Mayonnaise, a staple in southern recipes for over 100 years, was announced 2020.

Previous title sponsors were Belk (2011-2019), Meineke Car Care Centers (2005-2010) and Continental Tire North America (2002-2004).



TOP FIVE GAMES

Virginia 48, West Virginia 22 December 28, 2002 The game that started it all. Sold-out inaugural game with #2 teams from ACC and Big East and border rivals Virginia and West Virginia.

Boston College 25, Navy 24 December 30, 2006 BC's Jolonn Dunbar recovers Navy fumble with 1:43 to play and walk-on Steve Aponavicius kicks 37 FG as clock expires for win.

West Virginia 31, North Carolina 30 December 27, 2008 Epic performances from WVU QB Pat White (26-32, 332 yards, 3 TDs, GW in 4th) and UNC WR Hakeem Nicks (8 rec., 217 yards, 3 TDs).

Virginia Tech 35, Arkansas 24 December 29, 2016 Virginia Tech stages the greatest comeback in their program's history. Arkansas built a commanding lead at halftime, 24-0. The Hokies scored 35 second half points to win.

Wake Forest 55, Texas A&M 52 December 29, 2017 Arguably the best bowl of the year (outside of national championship), with 1,260 yards of total offense, 14 touchdowns and two lead changes in the last 2:51.

TOP FIVE MOMENTS IN HISTORY

2002 – At 11:07 a.m. on Saturday, Dec. 28th, the inaugural game kicked off in front of a sellout crowd of 73,535. The game featured the #2 teams from the ACC and Big East in border rivals Virginia and West Virginia.

2004 – With BC clinging to 27-24 lead over UNC in the 4th quarter, Eagles QB Paul Peterson suffered a broken leg. The next play BC head coach Tom'O'Brien (from a suggestion by a graduate assistant coach) called a fake field goal. Freshman kicker Ryan Ohlinger took a handoff from backup QB Matt Ryan and raced 21 yards into the endzone to seal the win.

2006 – With Navy leading BC 24-22, Navy just had to run out the clock. But Reggie Campbell fumbled a pitch and the ball was recovered by Jolonn Dunbar at the Navy 40 with 1:43 to go in the game. Five plays later, walk-on Steve Aponavicius kicked a 37-yard FG as time expired to win it for the Eagles.

2013 – North Carolina built a 23-3 lead at halftime against Cincinnati. Early in the 3rd quarter, Cincinnati began moving the ball. But at 10:41, they were forced to punt. Tar Heel receiver Ryan Switzer returned the punt 86 yards for a touchdown and effectively ended the game.

2017 – Wake Forest running back Matt Colburn scores a 1-yard touchdown with 2:18 in the game. The run gave the Demon Deacons a 55-52 lead (and win) over Texas A&M and ended the scoring of the fourth-highest scoring game in college bowl history.



INDIVIDUAL RECORDS

TOTAL OFFENSE

Most Plays

- Nick Starkel (Texas A&M) 2 rush, 63 pass vs. Wake Forest, 2017 65
- John Wolford (Wake Forest) 15 rush, 49 pass vs. Texas A&M, 2017 64
- 55 Jerod Evans (Virginia Tech) 22 rush, 33 pass vs. Arkansas, 2016
- 54 Dak Prescott (Mississippi State) 12 rush, 42 pass vs. NC State, 2015

Most Net Yards Gained

- 480 Nick Starkel (Texas A&M) -19 rush, 499 pass vs. Wake Forest, 2017
- 468 John Wolford (Wake Forest) 68 rush, 400 pass vs. Texas A&M, 2017
- 427 Dak Prescott (Mississippi State) 47 rush, 380 pass vs. NC State, 2015
- 408 Brendon Kay (Cincinnati) 76 rush, 332 pass vs. Duke, 2012

Most Completions

- Nick Starkel (Texas A&M) vs. Wake Forest, 2017 42
- 37 Sean Renfree (Duke) vs. Cincinnati, 2012
- 32 John Wolford (Wake Forest) vs. Texas A&M, 2017
- 29 Riley Skinner (Wake Forest) vs. Connecticut, 2007

Most Attempts

- Nick Starkel (Texas A&M) vs. Wake Forest, 2017 63
- Sean Renfree (Duke) vs. Cincinnati, 2012 49
- John Wolford (Wake Forest) vs. Texas A&M, 2017 49
- 43 Teddy Bridgewater (Louisville) vs. NC State, 2011

Most Yards

- 499 Nick Starkel (Texas A&M) vs. Wake Forest, 2017
- 400 John Wolford (Wake Forest) vs. Texas A&M, 2017
- 380 Dak Prescott (Mississippi State) vs. NC State, 2015
- 358 Sean Renfree (Duke) vs. Cincinnati, 2012

Most Times Intercepted

Most Attempts

34

33

31

28

- Sam Hartman (Wake Forest) vs. Wisconsin, 2020 4
- 3 Austin Allen (Arkansas) vs. Virginia Tech, 2016 Teddy Bridgewater (Louisville) vs. NC State, 2011

Per-Play Average (min. 10 plays)

- 11.9 Connor Vernon (Duke) 10-119 vs. Cincinnati, 2012
- 11.7 Brendon Kay (Cincinnati) 35-408 vs. Duke, 2012
- 10.5 Alvin Pearman (Virginia) 13-136 vs. Pittsburgh, 2003
- 8.8 Rasheed Marshall (West Virginia) 30-263 vs. Virginia, 2002

PASSING

Highest Percentage (min. 10 attempts)

- Pat White (West Virginia) vs. North Carolina, 2008 .813 (26-32)
- .763 (29-38) Riley Skinner (Wake Forest) vs. Connecticut, 2007
- .755 (37-49) Sean Renfree (Duke) vs. Cincinnati, 2012
- .741 (20-27) B.J. Daniels (South Florida) vs. Clemson, 2010

Most Touchdowns

- John Wolford (Wake Forest) vs. Texas A&M, 2017 4 Nick Starkel (Texas A&M) vs. Wake Forest, 2017 Dak Prescott (Mississippi State) vs. NC State, 2015 Brendon Kay (Cincinnati) vs. Duke, 2012
- Sam Hartman (Wake Forest) vs. Wisconsin, 2020 3 Bryce Perkins (Virginia) vs. South Carolina, 2018 Mike Glennon (NC State) vs. Louisville, 2011 Pat White (West Virginia) vs. North Carolina, 2008 Darian Durant (North Carolina) vs. Boston College, 2004

Longest Non-Scoring Pass

- 55 Brendon Kay to Anthony McClung (Cincinnati) vs. Duke, 2012 Rasheed Marshall to Miquelle Henderson (West Virginia) vs. Virginia, 2002
- 53 Teddy Bridgewater to Josh Bellamy (Louisville) vs. NC State, 2011
- John Wolford to Alex Bachman (Wake Forest) vs. Texas A&M, 2017 47
- 46 Sam Hartman to Taylor Morin (Wake Forest) vs. Wisconsin, 2020
- Rasheed Marshall to Phil Braxton (West Virginia) vs. Virginia, 2002 43

RUSHING

Longest Non-Scoring Run

- Nick Chubb (Georgia) vs. Louisville, 2014 82
- 66 Matt Colburn II (Wake Forest) vs. Texas A&M, 2017
- 58 Donald Brown (Connecticut) vs. Wake Forest, 2007
- Shun White (Navy) vs. Boston College, 2006 53

Most Touchdowns

Most Touchdowns

Graham Mertz (Wisconsin) vs. Wake Forest, 2020 Lynn Bowden Jr. (Kentucky) vs. Virginia Tech, 2019 Jerod Evans (Virginia Tech) vs. Arkansas, 2016 Jaylen Samuels (NC State) vs. Mississippi State, 2015 Nick Chubb (Georgia) vs. Louisville, 2014 Romar Morris (North Carolina) vs. Cincinnati, 2013 Wali Lundy (Virginia) vs. West Virginia, 2002 Avon Cobourne (West Virginia) vs. Virginia, 2002

Wali Lundy (Virginia) vs. West Virginia, 2002

- 14.4 British Brooks (North Carolina) 5-74 vs. South Carolina, 2021

SCORING

Most Points

24 Wali Lundy (Virginia) vs. West Virginia, 2002

Fun Fact:

Maryland and NC State have a 33-33-4 record against each other entering the 2022 Duke's Mayo Bowl.

- Most Yards
 - 266 Nick Chubb (Georgia) vs. Louisville, 2014
 - 233 Lynn Bowden Jr. (Kentucky) vs. Virginia Tech, 2019

Nick Chubb (Georgia) vs. Louisville, 2014

182 Kevin Harris (South Carolina) vs. North Carolina, 2021

Lynn Bowden Jr. (Kentucky) vs. Virginia Tech, 2019

Dion Lewis (Pittsburgh) vs. North Carolina, 2009

Kevin Harris (South Carolina) vs. North Carolina, 2021

174 Andre Callender (Boston College) vs. North Carolina, 2004

Best Average (5 carries)

- 16.6 Shun White (Navy) 7-116 vs. Boston College, 2006
- 14.9 Alvin Pearman (Virginia) 7-104 vs. Pittsburgh, 2003

- 11.8 Zerbin Singleton (Navy) 6-71 vs. Boston College, 2006

INDIVIDUAL RECORDS



RECEIVING

Most Receptions

- Christian Kirk (Texas A&M) vs. Wake Forest, 2017 13
- 12 Olamide Zaccheaus (Virginia) vs. South Carolina, 2018
- Jhamon Ausborn (Texas A&M) vs. Wake Forest, 2017 Kenneth Moore (Wake Forest) vs. Connecticut, 2007
- 11 10 Conner Vernon (Duke) vs. Cincinnati, 2012

Most Yards (Catches)

- 217 (8) Hakeem Nicks (North Carolina) vs. West Virginia, 2008
- 189 (13) Christian Kirk (Texas A&M) vs. Wake Forest, 2017
- 159 (5) Jaheim Bell (South Carolina) vs. North Carolina, 2021
- 138 (9) Scotty Washington (Wake Forest) vs. Texas A&M, 2017

Best Average (min. 3 catches)

- 36.7 Anthony McClung (Cincinnati) vs. Duke, 2012
- 33.0 Brian Clark (NC State) vs. South Florida, 2005
- 31.8 Jaheim Bell (South Carolina) vs. North Carolina, 2021
- 27.1 Hakeem Nicks (North Carolina) vs. West Virginia, 2008

Most Interceptions

Dominick Sanders (Georgia) vs. Louisville, 2014 David Amerson (NC State) vs. Louisville, 2011

Most Return Yards

72 Collin Wilder (Wisconsin) vs. Wake Forest, 2020

Most Punts

Shane Tripucka (Texas A&M) vs. Wake Forest, 2017 Toby Baker (Arkansas) vs. Virginia Tech, 2016 Desi Cullen (Connecticut) vs. Wake Forest, 2007 John Deraney (NC State) vs. South Florida, 2005 David Woolridge (North Carolina) vs. Boston College, 2004

Most Returns

Jackie Chambers (South Florida) vs. NC State, 2005 Δ

Most Yards

83 Ryan Switzer (North Carolina) vs. Cincinnati, 2013

Most Returns

Nyheim Hines (NC State) vs. Mississippi State, 2015

Most Yards Returned

165 Will Blackmon (Boston College) vs. North Carolina, 2004

Most Field Goals Made

- Dan Hutchins (Pittsburgh) vs. North Carolina, 2009 4
- 3 Parker White (South Carolina) vs. North Carolina, 2021 Brian Johnson (Virginia Tech) vs. Kentucky, 2019 Marshall Morgan (Georgia) vs. Louisville, 2014 Connor Hughes (Virginia) vs. Pittsburgh, 2003

Longest Non-Scoring Reception

- Anthony McClung (Cincinnati) vs. Duke, 2012 55 Miquelle Henderson (West Virginia) vs. Virginia, 2002
- Josh Bellamy (Louisville) vs. NC State, 2011 53
- 47 Alex Bachman (Wake Forest) vs. Texas A&M, 2017
- Taylor Morin (Wake Forest) vs. Wisconsin, 2020 46

Most Touchdowns

- Jaquarii Roberson (Wake Forest) vs. Wisconsin, 2020 3 Olamide Zaccheaus (Virginia) vs. South Carolina, 2018 Christian Kirk (Texas A&M) vs. Wake Forest, 2017 Hakeem Nicks (North Carolina) vs. West Virginia, 2008
- eight players

INTERCEPTIONS

Longest Return

72 Collin Wilder (Wisconsin) vs. Wake Forest, 2020

PUNTING

Highest Average

49.5 Andy Lee (Pittsburgh) vs. Virginia, 2003

Longest Punt

79 Will Monday (Duke) vs. Cincinnati, 2012

PUNT RETURNS

Longest Return

86 Ryan Switzer (North Carolina) vs. Cincinnati, 2013

KICK RETURNS

Longest Return

T.J. Logan (North Carolina) vs. Cincinnati, 2013

FIELD GOALS

Most Field Goals Attempted

- Dan Hutchins (Pittsburgh) vs. North Carolina, 2009
 - Parker White (South Carolina) vs. North Carolina, 2021 Brian Johnson (Virginia Tech) vs. Kentucky, 2019 Mike Weaver (Wake Forest) vs. Texas A&M, 2017 Marshall Morgan (Georgia) vs. Louisville, 2014 Ross Martin (Duke) vs. Cincinnati, 2012 Chandler Catanzaro (Clemson) vs. South Florida, 2010 Connor Hughes (Virginia) vs. Pittsburgh, 2003

PATs

Most PAT Attempts

Mike Weaver (Wake Forest) vs. Texas A&M, 2017 Daniel LaCamera (Texas A&M) vs. Wake Forest, 2017 Westin Graves (Mississippi State) vs. NC State, 2015

Most PATs Made

7 Daniel LaCamera (Texas A&M) vs. Wake Forest, 2017

Mike Weaver (Wake Forest) vs. Texas A&M, 2017

3



TEAM RECORDS

Most Plays 97 Wake Forest (vs. Texas A&M), 2017

Most Net Yards 646 Wake Forest (vs. Texas A&M), 2017

Most Completions Texas A&M (vs. Wake Forest), 2017 42

Most Attempts Texas A&M (vs. Wake Forest), 2017 63

Most Yards Gained 499 Texas A&M (vs. Wake Forest), 2017

Highest Completion % .813 (26-32) West Virginia (vs. North Carolina), 2008

Most Interceptions Wake Forest (vs. Wisconsin), 2020 4

Most Attempts

59 Navy (vs. Boston College), 2006

Most Yards 331 Kentucky (vs. Virginia Tech), 2019

Fewest Attempts 19 South Carolina (vs. Virginia), 2018

Most Touchdowns

Wake Forest (vs. Texas A&M), 2017 Texas A&M (vs. Wake Forest), 2017 Mississippi State vs. NC State, 2015

Most Points, Winning Team 55 Wake Forest (vs. Texas A&M), 2017

Largest Margin of Victory 28 Virginia, 28 vs. South Carolina, 0, 2018

Most Points, Losing Team

52 Texas A&M (vs. Wake Forest), 2017

Most Punts

Five teams - (Most recently - Texas A&M vs. Wake Forest, 2017) 7

Most Interceptions

Wisconsin (vs. Wake Forest), 2020

TOTAL OFFENSE

Highest Per-Play Average 10.5 Cincinnati vs. Duke, 2012

Most First Downs

36 Duke vs. Cincinnati, 2012

PASSING

Fewest Completions

Kentucky (vs. Virginia Tech), 2019 6 Navy (vs. Boston College), 2006

Fewest Attempts

Navy (vs. Boston College), 2006

Fewest Yards Gained

73 Kentucky (vs. Virginia Tech), 2019

Most Passing Touchdowns

Wake Forest (vs. Texas A&M), 2017 Texas A&M (vs. Wake Forest), 2017 Mississippi State (vs. NC State), 2015 Cincinnati (vs. Duke), 2012

RUSHING

Fewest Yards 36 Arkansas (vs. Virginia Tech), 2016 **Highest Per-Play Average** 7.9 Cincinnati (vs. Duke), 2012

Most Rushing Touchdowns

Wisconsin (vs. Wake Forest), 2020 5

SCORING

Most Points in One Quarter

- Virginia Tech vs. Arkansas, 2016 21 (3rd)
 - (3rd) Virginia Tech vs. Arkansas, 2016
 - West Virginia vs. North Carolina, 2008 (1st)
 - (3rd) Virginia vs. West Virginia, 2002

Fewest Points, Winning Team

14 NC State vs. South Florida, 2005

Fewest Points, Losing Team

South Carolina vs. Virginia, 2018 0 South Florida vs. NC State, 2005

PUNTING

Highest Average

49.5 Pittsburgh vs. Virginia, 2003

INTERCEPTIONS

Most Yards Returned

176 Wisconsin (vs. Wake Forest), 2020

Fun Facts:

The Duke's Mayo Bowl Trophy is made of Waterford crystal.

The weight of one gallon of mayonnaise is approximately 8.5 pounds.

A typical sideline cooler jug holds 5 gallons of water or mayonnaise.

TEAM RECORDS



MISCELLANEOUS

Most Penalties

12 Arkansas (vs. Virginia Tech), 2016

Most Yards Penalized

78 North Carolina (vs. Pittsburgh), 2009

Fewest Penalties

1 West Virginia (vs. North Carolina), 2008 Wake Forest (vs. Connecticut), 2007 Pittsburgh (vs. Virginia), 2003

Fewest Yards Penalized

5 Pittsburgh (vs. Virginia), 2003

Most Points

107 Wake Forest, 55 vs. Texas A&M, 52, 2017

Fewest Points

14 NC State, 14 vs. South Florida, 0, 2005

Most Points, One Quarter

35 Wake Forest, 21 vs. Texas A&M, 14 in 2nd Quarter, 2017 West Virginia, 21 vs. North Carolina, 14 in 1st Quarter, 2008

Most First Downs

63 Texas A&M 32, Wake Forest 31, 2017

Most Total Plays

191 Wake Forest 97, Texas A&M 94, 2017

Most Total Yards

1,260 Wake Forest, 646 vs. Texas A&M, 614, 2017

Most Rushing Attempts

91 West Virginia, 52 vs. Virginia, 39, 2002

Fewest First Downs

9 Connecticut (vs. Wake Forest), 2007

Most Fumbles

4 Pittsburgh (vs. North Carolina), 2009

Most Fumbles Lost

4 Teams - most recently Duke (vs. Cincinnati), 2012

Most Turnovers

4 Wake Forest (vs. Wisconsin), 2020 Duke (vs. Cincinnati), 2012

TWO TEAM RECORDS

2

Most Yards Rushing

550 Kentucky, 331 vs. Virginia Tech, 219, 2019

Most Pass Completions 74 Texas A&M, 42 vs. Wake Forest, 32, 2017

Most Pass Attempts

112 Texas A&M, 63 vs. Wake Forest, 49, 2017

Most Yards Passing

899 Texas A&M, 499 vs. Wake Forest, 400, 2017

Most Touchdown Passes

8 Texas A&M, 4 vs. Wake Forest, 4, 2017

Most Fumbles

6 Pittsburgh, 4 vs. North Carolina, 2, 2009

Most Yards Penalized

120 Texas A&M, 75 vs. Wake Forest 45, 2017 Arkansas, 75 vs. Virginia Tech, 45, 2016

Longest Scoring Plays

1)	86	Ryan Switzer (North Carolina) punt return
		vs. Cincinnati, 2013
2)	83	Travis Kelce (Cincinnati) pass from Brendon Kay
		vs. Duke, 2012
3)	82	Pharoah McKever (NC State) pass from Jacoby Brissett vs. Mississippi State, 2015
4)	78	T.J. Logan (North Carolina) kickoff return
-,	70	vs. Cincinnati, 2013
5)	73	Hakeem Nicks (North Carolina) pass from T.J. Yates
5,	, 5	vs. West Virginia, 2008
6)	69	Jaheim Bell (South Carolina) pass from Dakereon Joyner
- /		vs. North Carolina, 2021
		Marques Hagans (Virginia) punt return
		vs. West Virginia, 2002
7)	68	T.J. Graham (NC State) pass from Mike Glennon
.,	00	vs. Louisville, 2011
		Larry Taylor (Connecticut) punt return
		vs. Wake Forest, 2007
8)	66	Jaheim Bell (South Carolina) pass from Zeb Noland
		vs. North Carolina, 2021
		Hakeem Nicks (North Carolina) from Cooter Arnold
		vs. West Virginia, 2008
9)	65	David Amerson (NC State) interception return
		vs. Louisville, 2011
10)	63	British Brooks (North Carolina) run
		vs. South Carolina, 2021

Long	Longest Touchdown Receptions					
1)	83	Travis Kelce (Cincinnati) pass from Brendon Kay				
		vs. Duke, 2012				
2)	82	Pharoah McKever (NC State) pass from Jacoby Brissett				
		vs. Mississippi State, 2015				
3)	73	Hakeem Nicks (North Carolina) from T.J. Yates				
		vs. West Virginia, 2008				
4)	69	Jaheim Bell (South Carolina) pass from Dakereon Joyner vs. North Carolina, 2021				
5)	68	T.J. Graham (NC State) pass from Mike Glennon				
		vs. Louisville, 2011				
5)	66	Hakeem Nicks (North Carolina) from Cooter Arnold				
		vs. West Virginia, 2008				
Long	est Tou	uchdown Rushes				
1)	63	British Brooks (North Carolina) vs. South Carolina, 2021				
2)	61	Lynn Bowden Jr (Kentucky) vs. Virginia Tech, 2019				
3)	48	Jaylen Samuels (NC State) vs. Mississippi State, 2015				
4)	46	George Winn (Cincinnati) vs. Duke, 2012				
5)	38	Josh Adams (Wake Forest) vs. Connecticut, 2007				
Longest Field Goals						
1)	54					
2)	52					
3)	45	Tony Miliano (Cincinnati) vs. Duke, 2012				



ALL-TIME RESULTS

ALL-TIME HEAD COACHING RESULTS

Head Coach	School	Year(s)	Record
Chuck Amato	NC State	2005	1-0
Jeff Banks	Texas A&M	2017	0-1 (interim)
Shane Beamer	South Carolina	2021	1-0
Bret Bielema	Arkansas	2016	0-1
Mack Brown	North Carolina	2021	0-1
John Bunting	North Carolina	2004	0-1
Dave Clawson	Wake Forest	2017, 2020	1-1
Paul Chryst	Wisconsin	2020	1-0
David Cutcliffe	Duke	2012	0-1
Butch Davis	North Carolina	2008, 2009	0-2
Dave Doeren	NC State	2015	0-1
Randy Edsall	UConn	2007	0-1
Larry Fedora	North Carolina	2013	1-0
Justin Fuente	Virginia Tech	2016, 2019	1-1
Jim Grobe	Wake Forest	2007	1-0
Al Groh	Virginia	2002, 2003	2-0
Walt Harris	Pittsburgh	2003	0-1
Skip Holtz	South Florida	2010	1-0

Head Coach	School	Year(s)	Record
Paul Johnson	Navy	2006	0-1
Jim Leavitt	South Florida	2005	0-1
Bronco Mendenhall	Virginia	2018	1-0
Dan Mullen	Mississippi State	2015	1-0
Will Muschamp	South Carolina	2018	0-1
Tom O'Brien	NC State	2011	1-0
	Boston College	2004	1-0
Bobby Petrino	Louisville	2014	0-1
Mark Richt	Georgia	2014	1-0
Rich Rodriguez	West Virginia	2002	0-1
Frank Spaziani	Boston College	2006	1-0 (interim)
Bill Stewart	West Virginia	2008	1-0
Mark Stoops	Kentucky	2019	1-0
Steve Stripling	Cincinnati	2012	1-0 (interim)
Charlie Strong	Louisville	2011	0-1
Dabo Swinney	Clemson	2010	0-1
Tommy Tuberville	Cincinnati	2013	0-1
Dave Wannstadt	Pittsburgh	2009	1-0

ALL-TIME CONFERENCE RESULTS

AAC	0-1	Cincinnati 0-1 Restan College 1.0. Clemean 0.1. Duka 0.1. Louipvilla 0.1. North Carolina 1.4. NG State 2.1
ACC	10-10	Boston College 1-0, Clemson 0-1, Duke 0-1, Louisville 0-1, North Carolina 1-4, NC State 2-1,
		Virginia 3-0, Virginia Tech 1-1, Wake Forest 2-1
Big East	5-5	Boston College 1-0, Cincinnati 1-0, UConn 0-1, Louisville 0-1, Pittsburgh 1-1, South Florida 1-1,
		West Virginia 1-1
Big Ten	1-0	Wisconsin 1-0
Independent	0-1	Navy 0-1
SEC	4-3	Arkansas 0-1, Georgia 1-0, Kentucky 1-0, Mississippi State 1-0, South Carolina 1-1, Texas A&M 0-1
	4-3	

ALL-TIME SCHOOL RESULTS

Arkansas	0-1
Boston College	2-0
Cincinnati	1-1
Clemson	0-1
UConn	0-1
Duke	0-1
Georgia	1-0
Kentucky	1-0

Louisville0-2Mississippi State1-0Navy0-1North Carolina1-4NC State2-1Pittsburgh1-1South Carolina1-1South Florida1-1

Texas A&M	0-1
Virginia	3-0
Virginia Tech	1-1
Wake Forest	2-1
West Virginia	1-1
Wisconsin	1-0

Fun Facts:

Duke's Mayo has the same recipe since 1917, and is always naturally sugar-free.

The shortest game was 3:02, Virginia against West Virginia in 2002.

The longest game was 4:07, Wake Forest against Texas A&M in 2017.



MOST VALUABLE PLAYERS



2021 - Dakereon Joyner, QB, South Carolina 9-9 for 160 yds, TD, 10 rushes for 64 yds

2020 - Jack Sanborn, LB, Wisconsin 11 tackles (six solo) and one interception

2019 - Lynn Bowden Jr, QB, Kentucky 6-12, 73 yds, TD, 34 rushes for 233 yds, 2 TDs

2018 - Olamide Zaccheaus, WR, Virginia



12 receptions for 100 yds, 3 TDs

2017 - John Wolford, QB, Wake Forest 32-49 for 400 yds, 4 TDs

2016 - Cam Phillips, WR, Virginia Tech 6 receptions for 115 yds, 4 rushes for 22 vds

2015 - Dak Prescott, QB, **Mississippi State** 25-42 for 380 yds, 4 TDs



2014 - Nick Chubb, RB, Georgia 33 rushes for 266 yds, 2 TDs

2013 - Ryan Switzer, WR, North Carolina 86-yard punt return TD, 113 total yds

2012 - Brendon Kay, QB, Cincinnati 17-25 for 332 yds, 4 TDs

2011 - Mike Glennon, QB, NC State 21-33 for 264 yds, 3 TDs

2010 - B.J. Daniels, QB, South Florida 20-27 for 189 vds, 2 TDs

2009 - Dion Lewis, RB, Pittsburgh 28 rushes for 159 yds, 1 TD

2008 - Pat White, QB, West Virginia 24-33 for 236 yds, 3 TDs



2007 - Kenny Moore, WR, Wake Forest 11 receptions for 112 yds

2006 - Jolonn Dunbar, LB, Boston College 14 tackles, 1 sack, 1 fumble recovered

2005 - Stephen Tulloch, LB, NC State 15 tackles, 3 sacks, 1 fumble recovered



2004 - Paul Peterson, QB, Boston College 24-33 for 236 vds, 2 TDs

2003 - Matt Schaub, QB, Virginia 20-31 for 244 vds, 1 TD

2002 - Wali Lundy, RB, Virginia 22 rushes for 127 yds, 5 catches for 76 yards, 4 TDs





CONTINENTAL TIRE BOWL I Virginia 48, #15 West Virginia 22

Saturday, December 28, 2002, 11:00 am, ESPN2

By JENNA FRYER, AP Sports Writer

CHARLOTTE, N.C. - Wali Lundy spent most of his life chasing Avon Cobourne. In their first head-to-head

meeting, he finally passed him. Lundy scored four touchdowns and gained 239 all-purpose yards as Virginia snapped a four-game bowl losing streak Saturday with a 48-22

victory over No. 15 West Virginia in the inaugural Continental Tire Bowl. Cobourne, who was four years

ahead of Lundy at Holy Cross High School in southern New Jersey, ran for 117 yards and two touchdowns for West Virginia.

"Growing up, a lot of people always tried to measure me against

him," Lundy said. "I never did. I always tried to be my own player."

Before he could finish talking about his days following Cobourne, Virginia coach Al Groh interrupted his star freshman.

"I don't think this guy needs to measure himself against anybody," Groh said. "He's going to be a big-time player."

Lundy, who came in averaging 53.8 yards rushing and 27.6 receiving, ran for 127 and caught five passes for 76 yards. He scored touchdowns on runs of 4 and 31 yards. He caught a 14-yard TD pass from Marques Lundy, still praised his performance. "He played well. I mean, he represented," Cobourne

> said. "He's got the talent, he started as a freshman, so I knew he had it in him. I was hoping he wouldn't unleash it today."

> Schaub, the ACC player of the year, threw for 182 yards and a score and Hagans returned a punt 69 yards for his second touchdown as the Cavaliers (9-5) won their first postseason game since the 1995 Peach Bowl.

Virginia did an excellent job slowing down Cobourne, the Big East's all-time leading rusher, who came into the game averaging 141 yards a game.

He ran for 54 in the first quarter and scored on a 6yard run but didn't gain a single yard in the second quarter. He finished with 117 yards - the 28th 100-yard game of his career.

Cobourne added a 1-yard touchdown in the fourth quarter, but a 2-point conversion attempt by the Mountaineers (9-4) failed, and the TD only cut the score to 41-22 with 7:17 to play.

Cobourne ended his career with 5,039 yards, ninthbest in NCAA Division I-A history. But it was the bowl win he most wanted, especially a convincing victory, to prove that the Mountaineers deserved to be in a bigger

> bowl. They were passed over for the Gator Bowl despite finishing second in the Big East when officials took Notre Dame instead.

"It sure was a bad way to end a good year," said West Virginia coach Rich Rodriguez, who turned the Mountaineers around from a 3-8 record last season.


"There's some players hurting in the locker room, because that's not the way we

Hagans and a 48-yard TD pass from Matt Schaub.

He said Cobourne had little to say to him after the game.

"He just said `Good game,"' Lundy said. "You don't really want to talk to another player after a game like that."

Cobourne, who said he barely knows









were playing football at the end of the season."

The Cavaliers also felt slighted at being in the Tire Bowl. They finished second in their conference and felt anteed a victory.

"I don't think they took us seriously," Schaub said. "Everybody is entitled to their own opinion, but we

they deserved a berth in a New Year's Day game. The initial disappoint-

The initial disappointment wore off when fans from both schools snapped up the 73,535 tickets - painting Ericsson Stadium in a sea of blueand-gold West Virginia fans and orange-and-blue Cavs supporters.

But Virginia, which quietly went about its business all week, felt a second slight by the Mountaineers' confi-

dence, and rumors that West Virginia players had guar-

After a pitcl Marshall was intercepted by Darryl Blackstock.

		#15 West Virginia Virginia	10 7	0 21	6 10	6 1		22 48		
<u>Scori</u>	ng Summa	ıry:								
1st	06:11	WVU - Todd James 27 yd field goal								
		16 plays, 72 yards, TOP 5:19, WVU				Team S	Statistic	<u>:S</u>		
	04:0	UVA - Wali Lundy 14 yd pass from Marque	es Hagans						<u>WVU</u>	UVA
		(Connor Hughes kick) 6 plays, 58 yards, TOP 2:05, WVU 3				First Do			21 52-244	20 39-195
	00:19	WVU - Avon Cobourne 6 yd run (Todd Jan				Passin	g-Yards		20-12-2	23-17-0
	00.17	9 plays, 78 yards, TOP 3:47, WVU 1					g Yards		215	196
2nd	10:12 UVA - Matt Schaub 1 yd run (Connor Hughes kick)					Total Plays			72	62
		15 plays, 70 yards, TOP 5:07, WVU	Total Yards			459	391			
	07:53	UVA - Marques Hagans 69 yd punt return (Connor Hughes kick)					Average Gain			6.3
		WVU 10 - UVA 21				Fumble			0-0	0-0
	00:19	UVA - Wali Lundy 4 yd run (Connor Hughe	Third Down Conv.			11-16	9-15			
Ord	00.10	10 plays, 48 yards, TOP 4:18, WVU			(iok)		es-Yard		6-39	2-9
3rd	09:10	UVA - Wali Lundy 48 yd pass from Matt So 7 plays, 75 yards, TOP 3:26, WVU 1		ior Hugnes	S KICK)		Average otions-Y		2-44.0 0-0	1-27.0 2-35
	06:48	UVA - Connor Hughes 27 yd field goal	J - UVA 30				Posse:		31:34	2-35
	00.40	4 plays, 0 yards, TOP 2:01, WVU 10	- UVA 38				1 0330	331011	51.54	20.20
	00:56	WVU - Rash. Marshall 1 yd run (Todd Jam		ked)		Attenda	ance: 73	1.535		
		13 plays, 80 yards, TOP 5:52, WVU	16 - UVA 38					,		
4th	12:12	UVA - Connor Hughes 30 yd field goal				Kickoff	time: 11	:07 a.m	۱.	
		8 plays, 53 yards, TOP 3:44, WVU 1						2:09 p.n		
	07:17	WVU - Avon Cobourne 1 yd run (Rash. Ma		failed)				ime: 3:0	2	
	00.40	13 plays, 81 yards, TOP 4:55, WVU					ature: 4	3		
	03:48	UVA - Wali Lundy 31 yd run (Connor Hugh				Wind: N		and C	10.001	
		6 plays, 49 yards, TOP 3:29, WVU 2	2 - UVA 48			vveathe	er: Cleal	r and Su	unny	

knew wh end wh Th und py. gar be: ma

knew what we had and what we could do. In the end, we were the ones who executed, not them." The Mountaineers were uncharacteristically sloppy. They came into the game with the secondbest turnover margin in the nation at plus-21, but quarterback Rasheed Marshall was intercepted by Almondo Curry in the third quarter, and Phil Braxton's pass pitch from



CONTINENTAL TIRE BOWL II Virginia 23, Pittsburgh 16

Saturday, December 27, 2003, 11:00 am, ESPN2

By JENNA FRYER, AP Sports Writer

CHARLOTTE, N.C. - Matt Schaub capped his career as Virginia's most prolific quarterback by taking a knee on his second consecutive Continental Tire Bowl victory.

Larry Fitzgerald could only watch from the Pittsburgh sidelines, hands on his hips in yet another disappointing loss in what might have been the final game for one of the greatest players in Panthers history.

Virginia made it 2-for-2 in the 2-yearold Tire Bowl by using solid defense to snap Fitzgerald's record touchdown streak at 18 games in a 23-16 victory on Saturday.

"We have worked very hard to become a significant defensive team and we knew stopping Larry Fitzgerald was going to be important," Cavaliers coach Al Groh said. "He can do in one or two

plays what a 12-play drive usually does, so we put an emphasis on him."

The Cavaliers (8-5) did it by limiting the looks in Fitzgerald's direction with a steady pass-rush that led to five sacks and only six throws to Fitzgerald.

The Heisman Trophy runner-up, who could petition the NFL for early entry into the draft, was held to five catches for 77 yards and failed to score a touchdown for Pittsburgh (8-5) for the first time since Oct 12, 2002, against Notre Dame. His 18 consecutive games with a

touchdown is an NCAA record.

"I don't play for records," he said. "The record was fun and I thank my teammates for helping me get it. Records are meant to be broken."

Then he said he still wasn't sure what his future holds, just that he plans to be enrolled in classes at Pitt next month.



So what could have been Fitzgerald's swan song instead became Schaub's big day. He threw for a 244 yards and a touchdown - the 56th of his career, a

Virginia record - to earn the MVP award in the second-year bowl.

The Cavs beat West Virginia here last season, and marked the sweep by running as a team to the far end zone and celebrating with the Virginia-dominated crowd.

Schaub, whose touchdown was a 52yard strike to Heath Miller, wasted little time on sentimentality.

"It's over and done with, I sort of established that earlier this month," Schaub said. "It is a rite of passage seniors go through. So I knew it would come and it is just a great way to go out - with a win."

But his coach felt otherwise, taking time to credit Schaub for leading the Cavs to consecutive bowl victories for just the second time in school history.

"He's made an indelible mark and I think he joins an elite group of Virginia football players," Groh said. "I can't imagine anybody in the country who has carried their team more than he has."

But the game was also won with defense.

Virginia used a goal-line stand on Pitt's first drive of

the game. The Panthers were stopped on four straight plays from the 1 and Fitzgerald was not on the field for any of them. The Cavaliers also sacked Rod Rutherford on fourth-and-10 near the end of the first half, and forced him into a costly fumble that basically sealed the game.

Connor Hughes kicked a 39-yard field - his third of the game - to give Virginia a 23-16 lead with 2:28 to play. But with Fitzgerald on the field, it seemed almost a given the Panthers would be able





to move down field.

They got 45 yards from TuTu Ferguson on the ensuing kickoff, but Rutherford was sacked by Brennan Schmidt on the first play and Kai Parham recovered on the Pitt 37.

The Cavaliers then put the game away with a 17-yard run by Wali Lundy that moved them to the 17 and allowed them to run out the clock.

"Our goal was to keep points down," Groh said. "That is the purpose of defense and in the future, we'll be a defensive team."

Lundy, who scored four touchdowns in this bowl last year, finished with 90 yards and a 1-yard touchdown run.

Charlotte native Alvin Pearman, who missed the game last year with an injury, marked his homecoming with 104 yards rushing and six catches for 32 yards.

Brandon Miree ran for 110 yards for Pitt and added four catches for 43 yards, including a 17-yard touch-



down. The scoring pass from Rutherford was his 37th of the season, tying the school record Dan Marino set in 1981.

Rutherford finished with 246 yards passing, two

touchdowns, an interception and a fumble.

His mistakes weren't the only ones for Pitt, though. The Panthers also missed a conversion and a field goal, critical errors for a team extremely disappointed at even being in the second-tier bowl.

Pitt had hoped to be in the Orange Bowl this season, but a loss to Miami in the regular-season finale knocked them out of Bowl Championship Series contention.

Now things can take another bad turn if Fitzgerald decides to petition the NFL for early entry into the draft. The league prevents players from entering the draft just two years out of high school, but the sophomore could ask the NFL to make an exception for him.

	Pittsburgh Virginia	0 7	13 10	3 3	0 3	- 16 - 23	
Scoring Sun 1st 03:3 2nd 14:2 11:3 06:0 00:0 00:0 3rd 12:3 09:2 4th	 VA - Heath Miller 52 yd pass from M 4 plays, 97 yards, TOP 0:43, I PITT - Princell Brockenbrough 13 yd (David Abdul kick) 8 plays, 73 yards, TOP 4:07, I VA - Wali Lundy 1 yd run (Hughes H 7 plays, 70 yards, TOP 2:47, I PITT - Brandon Miree 17 yd pass fr 10 plays, 85 yards, TOP 5:32, VA - Hughes 44 yd field goal 6 plays, 35 yards, TOP 1:21, I VA - Hughes 30 yd field goal 4 plays, 6 yards, TOP 0:52, P PITT - J.B. Gibboney 28 yd field go 8 plays, 69 yards, TOP 3:03, I 	PITT 0 - VA 7 pass from Rod Ru PITT 7 - VA 7 sick) PITT 7 - VA 14 om Rutherford (At PITT 13 - VA 14 PITT 13 - VA 17 TT 13 - VA 20 al PITT 16 - VA 20	utherford	·	End of Gar	s ards ards ain ost n Conv. Yards rage ns-Yards vssession e: 51,236 e: 11:06 a.m. me: 2:19 p.m red time: 3:13 re: 45 3 mph	UVA 21 35-196 31-20-1 244 66 440 6.7 0-0 4-12 5-60 3-36.3 1-24 22:55



CONTINENTAL TIRE BOWL III #25 Boston College 37, North Carolina 24

Thursday, December 30, 2004, 1:00 pm, ESPN2

By JENNA FRYER, AP Sports Writer

CHARLOTTE, N.C. (AP) - Headed off the field on a stretcher with a broken leg, Paul Peterson heard the roar of the crowd and knew his teammates were about to score.

But Peterson missed that game with a broken hand, and Syracuse beat the Eagles to send them to Charlotte.

He glanced up at the scoreboard just in time to see kicker Ryan Ohliger take a fake field goal into the end zone for a 21yard touchdown run that sealed Boston College's 37-24 victory over North Carolina in the Continental Tire Bowl on Thursday.



Pumping his fists in celebration, the touchdown temporarily eased the pain for Peterson, the Eagles' hard-luck quarterback.

"I saw it on the screen when they were wheeling me off and I was so pumped," Peterson said. "I'd be pretty ticked off I went out in the first quarter, but I made it to the fourth and we got the win. It's just awesome."

The 25th-ranked Eagles (9-3) never wanted to be in this game, only needing a victory over Syracuse in the regular-season finale to secure their first outright Big East championship and earn a BCS berth.



So when he broke his left leg in the fourth quarter, coach Tom O'Brien huddled the team at midfield and delivered a passionate speech for his quarterback.

"Paul is the heart and soul of this team, and everyone went back to the huddle and Coach O'Brien said, `We're not going to lose. We're going to put it in the

end zone for Paul," said holder Matt Ryan, who handed the fake to Ohliger.

Ryan then replaced Peterson at quarterback.

Clinging to a 27-24 lead over North Carolina (6-6) in the fourth quarter, Peterson was injured as he tried to run outside for a first down on third-and-1 and was brought down awkwardly by Tommy Davis.

As trainers removed Peterson's shoe and cut away his socks while awaiting a stretcher, O'Brien broke from his conservative nature and urged on the Eagles.

"He's not a big speaker, but this time he got us all pumped up," Ohliger said. "And when he called the fake field goal, my eyes almost popped out my head. That is so not him."

Ohliger, a 5-foot-9 freshman, took the handoff from Ryan and raced into the end zone, breaking a tackle a long the way, for a 34-24 lead with 10:32 to play.

"We kind of expected them to do a fake, but we were more favoring the pass than the run," Carolina linebacker Tommy Richardson said. "That was a great call by Mr. O'Brien."

And one that rarely comes out of O'Brien's play book. Although he said the Eagles practice the fake every day, an assistant suggested that O'Brien call it.



Because Ohliger had already missed one field goal and an extra point, O'Brien didn't hesitate.

"What went through my mind was, `We can't make a field goal, so we might as well run it," O'Brien said.

Peterson continued his trip to the locker room as the Eagles celebrated. Xrays showed a broken left tibia, and team officials said he would need surgery.

Before leaving, the quarterback went 24-of-33 for 236 yards and two touchdowns, helping Boston College win a bowl game for the fifth straight season.

But he wasn't able to return to the field to accept the game's MVP award. Instead, his wife went out to collect the trophy.

The Eagles gave the Big East its first win in the 3-

year-old bowl game. It was BC's final game in the league - it joins the Atlantic Coast Conference next season.

Virginia represented the ACC in the first two Tire

Bowls, so the inclusion of North Carolina was a welcome change of scenery. Tar Heels fans snapped up over 65,000 tickets, washing out the scattering of Boston College supporters in a sea of light blue.

They had plenty to cheer about early as North Carolina seized the momentum by scoring a

pair of touchdowns after Peterson's fumble and Ohliger's missed field goal.

"We certainly had opportunities to win today and that's what it's about - winning," North Carolina coach John Bunting said.

	#25 Boston College North Carolina	14 7	7 14	0 3	16 0	- 37 - 24	
Scoring Summa 1st 08:13 06:08 01:32 2nd 07:12 01:44 00:17 3rd 04:32 4th 14:16 10:32 4:09	 BC - L.V. Whitworth 3 yd run (Ryan Ohliger 11 plays, 86 yards, TOP 3:53, BC 7 - UNC - Ronnie McGill 12 yd pass from Dari. (Connor Barth kick) 7 plays, 57 yards, TOP 2:05, BC 7 - L BC - Grant Adams 2 yd pass from Paul Pei 11 plays, 78 yards, TOP 4:36, BC 14 UNC - Wallace Wright 5 yd pass from Dura 6 plays, 23 yards, TOP 2:11, BC 14 - UNC - Derrele Mitchell 51 yd pass from Dur 5 plays, 80 yards, TOP 1:28, BC 14 - BC - David Kashetta 1 yd pass from Peters 8 plays, 51 yards, TOP 1:27, BC 21 - UNC - Barth 27 yd field goal 12 plays, 46 yards, TOP 4:16, BC 21 BC - Andre Callender 1 yd run (Ohliger kicl 6 plays, 65 yards, TOP 1:45, BC 27 - BC - Ohliger 21 yd run (Mike McCarthy kicl 6 plays, 39 yards, TOP 2:35, BC 34 - BC - McCarthy 18 yd field goal 12 plays, 70 yards, TOP 3:27, BC 37 	UNC 0 an Durant NC 7 erson (Rya UNC 7 nt (Barth ki UNC 14 rant (Barth UNC 21 on (Ohliger UNC 21 UNC 24 : failed) UNC 24 :) UNC 24	ck) kick)	kick)	End of Gar Total elaps Temperatur Wind: Caln	s ards ards ain ost o Conv. Yards rage ns-Yards ssession e: 73,258 e: 1:02 p.m. ne: 4:45 p.m ed time: 3:43 re: 62	UNC 22 33-105 41-23-0 259 74 364 4.9 0-0 7-16 5-40 7-41.4 0-0 26:02





MEINEKE CAR CARE BOWL IV NC State 14, South Florida 0

Saturday, December 31, 2005, 11:00 am, ESPN2

By JENNA FRYER, AP Sports Writer

CHARLOTTE, N.C. (AP) - Using stout defense and just enough offense to get the job done, North

Carolina State capped its late-season rally with a 14-0 win over South Florida in the Meineke Car Care Bowl on Saturday.

Brian Clark caught a 9-yard touchdown pass and Andre Brown scored on a 1-yard run to lead the Wolfpack, who rallied from a 2-4 start to the season to close the year with three consecutive wins.

In all, N.C. State (7-5) won five of its final six games.

It was a disappointing end for upstart South Florida, which was

playing in its first bowl in school history. The Bulls (6-6) launched their program nine years ago, moved up to Division I-A in 2001 and capped their first season in the Big East with a bowl bid.

But their 100th game ended in the shutout first in school history as the Bulls managed 295 yards total offense but failed to get Andre Hall - the Big East's leading rusher - into the end zone. Hall accounted for most of the offense, finishing with 118 yards rushing and two catches for 49 yards.



Credit the Wolfpack defense, particularly linebacker Stephen Tulloch, for stifling South Florida. Tulloch finished with 15 tackles - five for a loss - three sacks and a recovery of his own forced fumble to earn

the MVP award.

Neither team played particularly well on offense or special teams, with a combined three missed field goals, a South Florida blocked punt, four fumbles and a n

interception in the end zone to end one of the Bulls' rare scoring threats.

So N.C. State got all it needed with its two touchdowns, both in the second quarter.

Toney Baker set up the first score with runs of 22 and 14 yards, allowing Marcus Stone to find Clark in the end

zone. The Wolfpack actually ran the same play twice, with Clark making the first catch out of bounds before grabbing it the second time for the score.

Baker used a ton of short runs to set up the sec-

ond score, then gave way to Brown for the touchdown. Baker finished with 93 yards rushing on 22 carries, while Brown had 51 yards on 12 carries. South Florida spent

the entire game just trying to get into the end zone, and had a great chance when Hall broke free for a 41yard gain to put the Bulls in decent scoring range at





the N.C. State 17.

But three bizarre play calls - a run by seldom-used

Ricky Ponton, followed by two bad passes - ended the threat when Garland Heath intercepted Pat Julmiste in the end zone. It was a trend South Florida followed the entire game, trying to add variation to an offense that really only has one weapon in Hall.



Anytime they tried to stray from involving Hall it backfired, especially during a brief quarterback change in the third quarter. With Julmiste struggling against the Wolfpack's defense, South Florida sent in freshman Carlton Hill to change the pace.

Only Hill fumbled the ball away to N.C. State on two consecutive plays. He lost the first one as he was sacked by Stephen Tulloch. But South Florida got a break when the Wolfpack fumbled it back to them on the next possession - only to see Hill give it away again on the very next play.

> In the end, only two things worked for the Bulls: Putting the ball in Hall's hands, and a fake punt late in the fourth quarter

that went for a 31-yard gain when holder Brandon Baker connected with S.J. Green. But that never led to a score as South Florida gained only one yard on four tries, leaving Hall angrily ripping off his chin straps as Julmiste was stopped on a futile fourth down run.

		South Florida NC State	0 0	0 14	0 0	0 0	- 0 - 14		
Scorin 2nd	ng Summa 08:13 00:17	ITY: NCST - Brian Clark 9 yd pass from Marcus 9 plays, 67 yards, TOP 3:35, NCST 7 NCST - Andre Brown 1 yd run (Deraney kio 12 plays, 75 yards, TOP 4:39, NCST	- USF 0 k)	5	/ kick)	End of Gar Total elaps Temperatu Wind: WS\	ards ards ards sain ost n Conv. Yards rage ns-Yards ossession e: 57,937 e: 11:04 a.m me: 2:17 p.m sed time: 3:13 re: 55	n. 3	NCST 14 47-173 19-9-0 127 66 300 4.5 2-1 5-16 6-35 7-39.9 1-0 31:01



MEINEKE CAR CARE BOWL V #23 Boston College 25, Navy 24

Saturday, December 30, 2006, 1:00 pm, ESPN

By MIKE CRANSTON, AP Sports Writer

CHARLOTTE, N.C. (AP) -Boston College found a most improbable way to extend the nation's longest

bowl winning streak - with a big assist from a Navy miscue.

Walk-on Steve Aponavicius kicked a 37-yard field goal on the final play and the Eagles beat the Midshipmen 25-24 in the Meineke Bowl, a seventh straight bowl win that concluded up a tumultuous month for BC.

Navy, which had 322 yards rushing, seemingly had the game won. BC (10-3) was out of timeouts and Navy only had to run out the clock. But Reggie Campbell fumbled a pitch from quarterback Kaipo-Noa Kaheaku-Enhada and BC's Jolonn Dunbar recovered at the Navy 40 with 1:43 left.

Matt Ryan completed a long pass to tight end Ryan Purvis and Aponavicius, who had replaced the suspended Ryan Ohliger in midseason, calmly kicked



Defensive coordinator Frank Spaziani, a former Navy assistant, was named interim coach for the bowl

> and is expected to stay on as an assistant under Jagodzinski. But several assistants are also expected to join O'Brien's staff.

> Ryan completed 20-of-29 passes for 242 yards with a touchdown pass and a touchdown run, and overcame two interceptions and three sacks.

Shun White rushed for 116 yards and Kaheaku-Enhada threw two touchdown passes for Navy (9-4), which had a fourgame winning streak snapped.

White's 53-yard run set up Kaheaku-Enhada's 24-yard touchdown pass to Jason Tomlinson, who made a juggling catch in triple coverage, giving Navy a 21-13 lead midway through the second

the game-winner, setting off a wild celebration for the Eagles and their

interim head coach. Former Coach Tom O'Brien stunned the team three weeks ago when he left for Atlantic Coast Conference rival North Carolina State. Green Bay offensive coordinator Jeff Jagodzinski



was hired to replace him, but won't join the team until the Packers' season is over.

quarter.

BC got within 24-22 on Matt Ryan's 25-yard touchdown pass to Ryan Purvis with 7:36 left in the game.

> Forced to go for a 2point conversion because of Aponavicius' missed extra point in the first quarter, Tony Gonzalez dropped Ryan's pass in the back of the end zone.

> But Navy's mistake gave the Eagles and Aponavicius another chance.

The sophomore, who had never played organized foot-

ball before going 2-for-2 on field goals against Virginia Tech on Oct. 12, was mobbed by his teammates after



the kick, which gave BC its first 10-win season since 1984, when Doug Flutie won the Heisman Trophy.

Andre Callender rushed for 66 yards for the Eagles, taking over for L.V. Whitworth, who left with an apparent ankle injury late in the first quarter.

Until late in the game, Navy's confusing tripleoption offense caused the Eagles, who had the nation's 13th best run defense, fits. Sloppy tackling and big gaps in the secondary allowed Navy to break off six runs of 16 or more yards.

Navy coach Paul Johnson started Jarod Bryant at quarterback

ahead of Kaheaku-Enhada, but the Midshipmen's first possession ended on fullback Matt Hall's lost fumble at the Navy 37.

Ryan, the Atlantic Coast Conference's top passer, completed the short drive with a 2-yard touchdown scramble.

But Aponavicius missed the extra point, and Kaheaku-Enhada threw two touchdown passes to

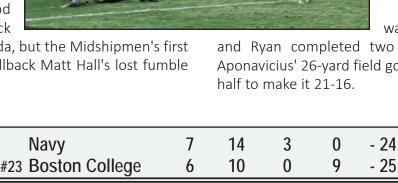
Tyree Barnes and Tomlinson, sandwiched between Zerbin Singleton's 5-yard touchdown run as Navy took control.

Johnson gambled throughout the game, trying a failed onside kick and deciding to go for it on fourth-and-1 from the BC 20 late in the first half.

But Kaheaku-Enhada was stopped for no gain,

and Ryan completed two long passes to set up Aponavicius' 26-yard field goal on the final play of the

		Navy #23 Boston College	7 6	14 10	3 0	0 9	- 24 - 25		
Scorir 1st	ng Summa 09:29 04:38	BC - Matt Ryan 2 yd run (Steve Aponavicius 6 plays, 37 yards, TOP 2:18, NAVY 0 - NAVY - Tyree Barnes 31 yd pass from Kaipo (Matt Harmon kick) 10 plays, 88 yards, TOP 4:51, NAVY 7	BC 6 -Noa Kał		ıda	First Dowr Rushing-Y Passing Passing Ya Total Plays	ns Yards ards S	NAVY 21 59-322 8-6-0 81 67 (20)	BC 18 31-73 30-20-2 242 61
2nd	13:57 10:12 07:21 00:00	 NAVY - Zerbin Singleton 5 yd run (Harmon k 8 plays, 44 yards, TOP 3:15, NAVY 14 BC - Brian Toal 1 yd run (Aponavicius kick) 8 plays, 56 yards, TOP 3:35, NAVY 14 NAVY - Jason Tominson 24 yd pass from Ka (Harmon kick) 6 plays, 65 yards, TOP 2:51, NAVY 21 BC - Aponavicius 26 yd field goal 5 plays, 71 yards, TOP 0:55, NAVY 21 	ick) - BC 6 - BC 13 heaku-Er - BC 13	nhada		Total Yards Average G Fumbles-L Third Dow Penalties-' Punts-Ave Interceptio Time of Po	ain .ost n Conv. Yards rage Ins-Yards ossession	403 6.0 3-2 6-13 3-30 4-36.0 2-15 33:23	315 5.2 0-0 5-12 5-25 5-48.8 0-0 26:37
3rd	09:31	NAVY - Harmon 22 yd field goal 11 plays, 85 yards, TOP 5:09, NAVY 24				Attendance			
4th	07:36 00:00	BC - Ryan Purvis 25 yd pass from Ryan (Ry 5 plays, 36 yards, TOP 2:22, NAVY 24 BC - Aponavicius 37 yd field goal 6 plays, 20 yards, TOP 1:43, NAVY 24	an pass f - BC 22			End of Ga Total elaps Temperatu Wind: NE)	





MEINEKE CAR CARE BOWL VI Wake Forest 24, UConn 10

Saturday, December 29, 2007, 1:00 pm, ESPN

By MIKE CRANSTON, AP Sports Writer

CHARLOTTE, N.C. (AP) -- Put to rest those derogatory nicknames for Wake Forest. There's nothing weak about the Demon Deacons under coach Jim Grobe.

Behind do-it-all receiver Kenneth Moore and a swarming defense full of big plays, Wake Forest rallied to beat fellow upstart Connecticut 24-10 in the Meineke Car Care Bowl on Saturday.

Often called "Weak Forest" for a long history of ineptitude, Wake Forest (9-4) secured the second-most wins

in school history, behind only last year's improbable 11-3 mark that included an Atlantic Coast Conference title and an Orange Bowl berth.

"You know 20 wins in two years for little ol' Wake Forest isn't too bad," Grobe said.

While this year wasn't as stellar, Wake Forest finished with nine wins in its last 11 games -- including a bowl win after last year's loss to Louisville in the school's first Bowl Championship Series appearance.

The Demon Deacons had to come from behind to do it, reeling off the final 24 points after falling behind 10-0 at halftime against the Huskies, who were playing in only their second bowl game.

"We're not about losing anymore," Wake Forest cornerback Alphonso Smith said. "We're not about coming close or competing in a game."

It was a disappointing end to the Huskies' best season since they completed the move from what used to be called Division I-AA six years ago. UConn was limited to nine first downs and failed to score an offensive touchdown.

"You have that pit in your stomach right now because you didn't win," coach Randy Edsall said. "But what these guys did for this year for this program, to get nine wins, to be [Big East] co-champs, be ranked for the first time in school history, they accomplished a lot."

Edsall bemoaned his team's lack of depth, and UConn had a hard time keeping up with Moore. A senior

playing in his hometown in his final game, Moore caught 11 passes for 112 yards and was voted MVP.

Riley Skinner completed 29 of 38 passes for 268 yards, one touchdown and two interceptions, and ACC rookie of the year Josh Adams rushed for 81 yards and a score.

Micah Andrews finished off UConn with a 9-yard touchdown run with 29 seconds left for Wake Forest, which was playing in bowls in consecutive seasons for

the first time and displayed an opportunistic defense.

Linebacker Stanley Arnoux highlighted a series of big plays for Wake Forest with an interception and two fourth-down stops.

"Stanley Arnoux is one of those guys nobody talks about, but he might be our best defensive player," Grobe said.

Tyler Lorenzen would agree. The UConn quarterback, disrupted all day, completed just 13-of-26 for 98 yards and was sacked

twice. Donald Brown rushed for 78 yards for the Huskies (9-4), whose poor second half ended their hopes of being ranked at the end of the season for the first time.

"Defense played great. Special teams played great," Lorenzen said. "Offensively we just didn't get it done."

While Wake Forest came into the game with a nation-best 10 non-offensive touchdowns, UConn struck first in an unconventional way late in the first quarter.

Five-foot-6 Larry Taylor returned a punt 68 yards for a touchdown down the right sideline, getting a crushing block by D.J. Hernandez to break free for the final 20 yards.

The Demon Deacons' offense was shut out in a half for the first time all season, with part of the blame pinned on offensive coordinator Steed Lobotzke hectic schedule. Lobotzke was away from the team much of the week while his wife gave birth.

Lobotzke returned Saturday morning, and the offense returned in the second half, as Adams' 38-yard run up the middle on the first drive of the second half







got Wake Forest on the board.

Skinner put the Demon Deacons ahead late in the third quarter by floating a pass to the left corner of the end zone for tight end John Tereshinski for a 20-yard TD.

Arnoux's first fourth-down stop, bringing down Brown for no gain, set up Sam Swank's 34-yard field goal that made it 17-10 early in the fourth.

Arnoux then broke up Lorenzen's fourthdown pass from the Wake 39.

"There's execution problems that could be faulted on the offensive and some with the quarterback," Edsall said. "It wasn't just Tyler. There were certain things that each phase could have done a little bit better."



The Huskies, picked to finish seventh in the eightteam Big East, ended the conference's seven-game bowl win streak dating to 2005.

Moore was much of the reason. He passed former

North Carolina State star Torry Holt's ACC single-season record of 88 catches early in the game. He ended up with 98, and was honored on the field after the game as his family -- including his grandmother -cheered on.

"It's definitely a storybook ending," said Moore, who grew up watching Carolina Panthers games at the same stadium. "I remember I was at a Monday night football game here and I always imagined one day I'd be on that field. Today was that day."

		UConn Wake Forest	7 0	3 0	0 14	0 10	- 10 - 24		
Scoring 1st 2nd 3rd 4th	g Summa 02:38 05:00 12:44 03:27 11:53 00:29	ry: UConn - Larry Taylor 68 yd punt return (Tor 1 plays, 68 yards, TOP 0:00, UConn 7 UConn - Ciaravino 29 yd field goal 8 plays, 80 yards, TOP 2:21, UConn 1 WF - Josh Adams 38 yd run (Sam Swank k 6 plays, 66 yards, TOP 2:08, UConn 1 WF - John Tereshinski 38 yd pass from Rile 6 plays, 29 yards, TOP 2:31, UConn 1 WF - Swank 43 yd field goal 7 plays, 33 yards, TOP 3:01, UConn 1 WF - Micah Andrews 9 yd run (Swank kick) 8 plays, 62 yards, TOP 3:36, UConn 1	- WF 0 0 - WF 0 ick) 0 - WF 7 y Skinner 0 - WF 14 0 - WF 17	·	k)	Time of Po Attendance Kickoff tim End of Ga Total elaps Temperatu Wind: Sligt	ards ards s sain .ost n Conv. Yards rage ns-Yards ossession e: 53,126 e: 1:00 p.m. me: 4:13 p.m. sed time: 3:11 re: 66	25:09 1. 3	WF 23 36-144 29-38-1 268 74 412 5.6 2-1 8-16 1-6 6-22.2 1-6 34:51



MEINEKE CAR CARE BOWL VII West Virginia 31, North Carolina 30

Saturday, December 27, 2008, 1:00 pm, ESPN

By MIKE CRANSTON, AP Sports Writer

CHARLOTTE, N.C. (AP) -- During four record-breaking seasons at West Virginia, Pat White made comeback victories and bowl wins routine.

His grand finale, though, was unique. The most prolific running quarterback in college football history had the best passing game of his career, cementing his status as one of the best players in school history and perhaps showing he can take his game to the NFL, too.

White threw for 332 yards in his final college game,

including the game-winning 20-yard touchdown pass to Alric Arnett midway through the fourth quarter in West Virginia's 31-30 victory over North Carolina on Saturday in the Meineke Car Care Bowl.

The senior was voted MVP of a bowl for the third straight year and finished 4-0 in postseason games, helping West Virginia (9-4) end a disappointing season on a positive note.

"I'm sitting by the great-

est winner in college football today," West Virginia coach Bill Stewart said of White. "He's the greatest to ever wear the old gold and blue. It's a fitting tribute that this man's the MVP."

It took a great performance to beat out Hakeem Nicks, who caught eight passes for 217 yards and three touchdowns for the Tar Heels (8-5). But T.J. Yates' otherwise strong game was marred when he was intercepted by Pat Lazear with under 2 minutes left, ending coach Butch Davis' hopes of a bowl win to complete his turnaround season at North Carolina.

"It's disappointing to lose this game, but I'm very proud of this football team and the strides we've made," said Davis, whose team was 4-8 last year and playing in their first bowl since 2004.

As Davis spoke, Stewart was leading the crowd in cheers in a sweet ending to a tumultuous season for the much-maligned replacement for Rich Rodriguez.

Entering the season as prohibitive favorites to win the Big East, the Mountaineers started 1-2. They recovered to win five straight, only to go 2-2 over their final four games to end their BCS bowl hopes.

White made sure they went out a winner.

"Half those people out there in the old gold and blue, they all love him," Stewart said, looking at White. "But half of them would like to hang me. ... But I'm not mad. They have such a passion in West Virginia. All they want us to do is be the best."

North Carolina routinely put eight men on the line of scrimmage to stop the NCAA's all-time leading rushing

quarterback. White was held to 55 yards rushing, finishing with 4,480 in his career.

Facing questions about whether he can be an NFL quarterback, White made a strong case. He completed 26 of 32 passes with three touchdowns, one interception, and a clutch fourthquarter drive.

After West Virginia's J.T. Thomas recovered Shaun Draughn's fumble at the Mountaineers 30, White

threw a 41-yard pass over the middle to Jock Sanders, picked up nine yards on a running play and then rifled a pass between two defenders to Arnett for the go-ahead touchdown with 7:14 left.

"Knowing that this is the last time I'm going to put on this uniform, I definitely wanted to go out on top," White said. "We accomplished that."

The comeback spoiled a remarkable day by Nicks, a junior who could turn pro.

The Mountaineers were missing starting defensive backs Brandon Hogan and Sidney Glover to injuries and illness. The 6-foot-1 Nicks, playing in his hometown, responded by setting three school receiving records and shattering his career-high in yards receiving -- before the game was 20 minutes old. It was part of a dizzying offensive display by both teams that had six touchdowns on the board with 10:37 left in the second quarter.

"I told the defensive coaches, 'My God, we have nobody that can cover him,' " Stewart said.

Nicks' circus catch midway through the third quarter appeared to put the Tar Heels in good shape.





White completed 14 of

Williams later recovered

BOWL HISTORY - 2008

Yates threw a pass behind Nicks on a crossing pattern. Nicks reached back and clutched the ball with his left hand, moved it behind his back and grabbed it with his right hand on the other side of his body for an 8-yard gain. That set up Yates' 4-yard scramble to give North Carolina a 30-24 lead.

"I just wanted to go out in front of my home crowd and pursue the game plan," Nicks said.

Nicks caught three TD passes in the first half, and his first will rival his behind-the-back catch for YouTube hits.

Yates' deep heave over the middle was underthrown and nearly intercepted by Ellis Lankster, but the ball went through his hands and Nicks caught it behind him, then started to celebrate about 15 yards shy of the end zone. That allowed Keith Tandy to catch up, but Nicks wrestled away from him for the 73-yard touchdown.

White was doing his best to keep up in a game that



much White.

According to the West Virginia sports information staff, White is believed to be the first quarterback in college football to start four bowl victories.

"He was on target on everything," Arnett said. "That's the type of player he is. He's going to make a play with his arm or with his legs."

			West Virginia North Carolina	21 14	0 9	3 7	7 0	- 31 - 30		
Scorin 1st 2nd	ng Summa 08:56 07:22 05:11 04:57 02:35 13:23	WVU - Noel Du 8 plays, 5 UNC - Hakeen 3 plays, 6 WVU - Alric Ar 5 plays, 6 UNC - Nicks 6 1 plays, 6 WVU - Bradley 5 plays, 6 UNC - Team S	5	UNC 0 Yates (Cas UNC 7 te (McAfee - UNC 7 I (Barth kic - UNC 14 White (Mc/	kick)	ck)	Penalties Punts-Av Intercept	rns Yards Yards ds Gain -Lost wn Conv. -Yards erage ions-Yards	WVU 20 42-123 26-32-1 332 74 455 6.1 2-1 12-19 1-10 3-44.3 1-13	UNC 15 29-93 16-26-1 277 55 370 6.7 2-1 5-11 4-37 5-40.0 1-0
	10:37	5 plays, 4	5 yd pass from Yates (Barth 0 yards, TOP 2:46, WVU 21					Possession ce: 73,712	33:44	26:16
3rd 4th	09:00 04:29 07:14	11 plays, UNC - Yates 4 8 plays, 6 WVU - Arnett 2	25 yd field goal 65 yards, TOP 6:00, WVU 24 yd run (Barth kick) 2 yards, TOP 4:31, WVU 24 0 yd pass from White (McAfr 0 yards, TOP 1:05, WVU 31	- UNC 30 ee kick)			End of G Total elar Tempera Wind: Lig		6	



MEINEKE CAR CARE BOWL VIII Pittsburgh 19, North Carolina 17

Saturday, December 26, 2009, 4:30 pm, ESPN

By MIKE CRANSTON, AP Sports Writer

CHARLOTTE, N.C. (AP) - Pittsburgh hasn't won this many games since Dan Marino was the quarterback. The only player in school history to rush for more yards in a season than freshman sensation Dion Lewis is somebody named Tony Dorsett.

Thanks to a late-game rally in front of a hostile crowd, the Panthers made a strong case they've returned to prominence.

Lewis rushed for 159 yards and a touchdown to move up in the record book and Dan Hutchins kicked a 33-yard field goal with 52 seconds left, giving 17thranked Pitt a 19-17 victory over North Carolina on Saturday in the Meineke Car Care Bowl.

Winning 10 games for the first time since the Marino era in 1981, Pitt (10-3) overcame a disappointing loss to Cincinnati three weeks ago that cost it a spot in a BCS bowl.

"It's back," Lewis said of Pitt football, moments after he was voted bowl MVP. "We're not satisfied with just 10 wins. We want to get more next year."

The last win in 2009 required a remarkable 17play drive that lasted nearly 9 minutes, included a key fourth-down conversion, a costly penalty against North Carolina and 13 runs by the dynamic Lewis.

Eclipsing Dorsett's freshman rushing record of 1,686 yards in the first quarter, Lewis also moved past Craig Heyward into second on the school's single-season list with 1,799 yards. Dorsett rushed for 2,150 yards in 1976 when he won the Heisman Trophy and Pitt won its last national title.

"It's tough to describe what Dion has accomplished," coach Dave Wannstedt said. "He's special."

T.J. Yates threw two touchdown passes to Greg Little, but his incomplete pass on fourth-and-10 from

his own 49 with 6 seconds left sent the Tar Heels (8-5) to their second straight loss.

ates was 19 of 32 for 183 yards and an interception while Little caught seven passes for 87 yards and Ryan Houston rushed for 83 yards.

But North Carolina's defense, which came in sixth in the nation overall and ninth against the run, struggled to contain the shifty Lewis and continued a trend

> of struggling to close out games over the past two seasons under coach Butch Davis.

> "I don't think we played as smart as we needed to," Davis said.

> The matchup of old coaching buddies went to Wannstedt.

Davis and Wannstedt worked on Jimmy Johnson's staffs at Oklahoma State, Miami and the Dallas Cowboys, winning a national title

and Super Bowl together. Their careers then included NFL head coaching jobs before they returned to college.

It took Wannstedt's big gamble to lift Pitt after North Carolina took a 17-16 lead late in the third quarter on Yates' 14-yard TD pass to Little.

Facing a fourth-and-1 from his own 30 with 6:36 left, senior Bill Stull got 3 yards on a quarterback keeper.

Lewis was later stuffed on third down, leaving Wannstedt with another decision on fourth-and-2 from the North Carolina 30 with 1:30 left. He brought out the field goal unit, but Pitt used a hard count and North Carolina's Cam Thomas jumped offsides, giving Pitt a first down.

"We were definitely trying to draw them offsides," Wannstedt said. "But we were going to kick it. ... But that extra 20 yards sure helped."





Lewis got 13 yards on the next play, and his 6-yard run into the middle of the field on his 28th carry set up Hutchins' fourth field goal.

Lewis broke Dorsett's 36-yearold freshman mark on a 24-yard run late in the first quarter that ended with him fumbling the ball through the end zone for a touchback when E.J. Wilson knocked the ball free.

The speedy Lewis made up for it an 11-yard touchdown run that put Pitt ahead 10-7 early in the second quarter.

The 5-foot-8 Lewis had

eclipsed 100 yards by halftime, his 10th 100-yard game of the season and his eighth straight. Not bad for a lightly recruited player deemed too small by most of the major schools.

Davis compared him to Clinton Portis, and Lewis was already fielding 2010 Heisman Trophy questions after the game.

"That's too much," Lewis said. "I don't think I'm ready



for that right now."

North Carolina couldn't overcome its numerous mistakes in falling to 0-3 in the Charlotte bowl.

Erik Highsmith's fumble set up a Pitt field goal, and Yates was picked off by Dan Mason near the goal line in the second quarter. Even Yates' 15yard TD pass to a double-covered Little in the first quarter ended with a 15-yard penalty when Little punted the ball into the stands.

There wasn't much competition for the ball. The crowd

of 50,389 was the smallest in the bowl's eight seasons, and North Carolina ended with a loss in Charlotte for a second straight season.

"To put ourselves in back-to-back winning seasons, back-to-back bowl games these last two years, we've covered an awful lot of ground," Davis said. "We haven't scratched the surface of where we want to go.

		Pittsburgh North Carolina	0	13 3	3	3	- 19 - 17		
Scorir	ng Summa		,			Team Sta			
1st	06:57	UNC - Greg Little 15 yd pass from T.J. Yate 7 plays, 77 yards, TOP 4:23, PITT 0 -		Barth kick)		First Down Rushing-Y		<u>PITT</u> 17 36-129	<u>UNC</u> 18 29-81
2nd	14:11	PITT - Dan Hutchins 31 yd field goal 7 plays, 26 yards, TOP 2:21, PITT 3 -				Passing Passing Y		17-24-0 163	19-33-1 183
	11:08	PITT - Dion Lewis 11 yd run (Hutchins kick) 3 plays, 45 yards, TOP 1:15, PITT 10				Total Play Total Yard Average C	S	60 292 4.9	62 264 4.3
	01:05	UNC - Barth 37 yd field goal 5 plays, 18 yards, TOP 1:48, PITT 10				Fumbles-L	ost	4.9 4-1 6-15	4.3 2-1 6-13
	00:00	PITT - Hutchins 31 yd field goal 6 plays, 46 yards, TOP 1:05, PITT 13				Penalties- Punts-Ave	Yards	4-26 2-45.0	8-78 3-41.3
3rd	09:11	PITT - Hutchins 42 yd field goal 7 plays, 11 yards, TOP 4:06, PITT 16				Interceptio	ons-Yards ossession	1-2 29:25	0-0 30:35
	04:00	UNC Little 14 yd pass from Yates (Barth kid 10 plays, 70 yards, TOP 5:11, PITT 16		,		Attendanc	e: 50,389		
4th	00:52	PITT - Hutchins 33 yd field goal 17 plays, 79 yards, TOP 8:47, PITT 14	9 - UNC 10)		End of Ga	W 5 mph		



MEINEKE CAR CARE BOWL IX South Florida 31, Clemson 26

Friday, December 31, 2010, 12:00 pm, ESPN

By MIKE CRANSTON, AP Sports Writer

CHARLOTTE, N.C. (AP) - Skip Holtz came to South Florida in a tough spot, replacing a popular coach whose firing left some bad feelings in the locker room. The 3-3 start fueled by a shaky offense didn't help matters.

Slowly, Holtz got a grip on the young program and thanks to an impressive comeback from an injury by his quarterback, the Bulls have reached another milestone.

B.J. Daniels threw two touchdowns passes and ran for a third and in South Florida's 31-26 victory over Clemson on Friday in the Meineke Bowl that gave Holtz a strong finish to his

first season and left his team full of smiles.

"We are all so happy to be here," Daniels said. "The coaches have been so supportive and have put a lot of confidence in us."

Mo Plancher also ran for a score for the Bulls (8-5), who took control after Tigers quarterback Kyle Parker left at halftime with a cracked rib. South Florida secured its fifth straight eight-win season and earned its first bowl win over a team from a BCS automatic-qualifying league.

"It was really a great team effort all the way around," said Holtz, who helped the beleaguered Big East move to 3-1 in bowls.

Holtz's grin was in stark contrast to Clemson coach Dabo Swinney after a bad ending to a rough season that left him not ruling out changes to his coaching staff. The Tigers were 2-0 before an overtime loss to No. 1 Auburn set off an avalanche of bad news and losses. Parker's final game before embarking on a baseball career ended abruptly when he was tackled near the goal line at the end of the second quarter.



Backup Tajh Boyd was picked off by JaQuez Jenkins on the first play of the fourth. His 48yard return set up Daniels' 8-yard TD run to make it 31-13 and gave the Tigers (6-7) their first losing season in 11 years.

It was a triumphant return to North Carolina for Holtz, who left East Carolina in January to take over at South Florida.

A steady Daniels completed 20 of 27 passes for 189 yards and an interception to win the MVP award.

"B.J. is a veteran and I made the comment we were going to need his feet with this defensive front with the way they get after the passer," Holtz said. "I thought he did a great job out there today. He made some super decisions."

South Florida stormed to a 17-3 second-quarter lead behind Daniels' 2 TD passes. The Bulls added a field goal following Quenton Washington's 45-yard interception return.

Parker led two scoring drives to end the first half, but he was hurt on a 1-yard run before Jamie Harper punched it in from yard out to make it 17-13 at halftime.

Plancher's 2-yard TD run early in the third quarter gave South Florida a comfortable cushion again and the elusive Daniels was able to keep Clemson's





stout defense at bay.

D a ' Q u a n Bowers, who came in with a nationbest 15 1/2 sacks, never got to Daniels and failed to set the school's single-season sacks record in what might be his final college game. Bowers is projected to be a high first-round draft pick.

Clemson made a last-gasp comeback bid. Boyd threw a 6-yard touchdown pass to Brandon Ford with 1:47 left.

The Tigers recovered the onside kick and Boyd found Ford again for a 10-yard TD. But Clemson's second onside kick was touched by the Tigers about a half yard short of the 10 it needed to travel and USF took over.

Clemsons's difficult season ended with small group of its disgruntled fans making the 2 1/2 drive to Charlotte to see them. Fewer than 40,000 came through the turnstiles in the lowest-attended game in the bowl's nine-year history.

"I don't blame the fans one bit for being ticked off," Swinney said. "They should be ticked off. I'm going to do everything I can to make us better."



		South Florida Clemson	7 3	10 10	7 0		- 31 - 26		
	ng Summ	-				Team Stati		<u>USF</u> 18	<u>CU</u> 17
1st	05:30 00:39	CU - Chandler Catanzaro 27 yd field goal 7 plays, 25 yards, TOP 3:16, USF 0 - CU USF - Demetri Murray 25 yd pass from B.J. Da 6 plays, 82 yards, TOP 2:25, USF 7 - CU	niels (M	laikon Bonan	i kick)		irds	37-90 20-28-1 189	27-50 24-41-2 246
2nd	13:42	USF - Bonani 27 yd field goal 4 plays, 1 yards, TOP 1:41, USF 10 - CU				Total Plays Total Yards Average Ga		65 279 4.3	68 296 4.4
	07:19	USF - Dontavia Bogan 15 yd pass from Daniel 9 plays, 64 yards, TOP 4:15, USF 17 - C	s (Bonar	ni kick)		Fumbles-Lo	ost	2-1 9-14	0-0 5-16
	03:55	CU - Catanzaro 44 yd field goal 8 plays, 48 yards, TOP 3:17, USF 17 - C				Penalties-Y Punts-Aver	'ards	3-40 3-29.3	6-46 5-42.6
	00:30	CU - Jamie Harper 1 yd run (Catanzaro kick) 7 plays, 43 yards, TOP 0:50, USF 17 - C				Interception Time of Po	ns-Yards	2-93 30:25	1-0 29:35
3rd	09:47	USF - Moise Plancher 2 yd run (Bonani kick) 13 plays, 83 yards, TOP 5:05, USF 24 - (CU 13			Attendance	e: 41,122		
4th	13:58	USF - Daniels 8 yd run (Bonani kick) 2 plays, 5 yards, TOP 0:48, USF 31 - CU	13				e: 12:07 p.m.		
	01:47	CU - Brandon Ford 6 yd pass from Tajh Boyd (7 plays, 59 yards, TOP 1:59, USF 31 - C	U 19	ss failed)		Total elaps	ne: 3:19 p.m ed time: 3:16		
	01:47	CU - Ford 10 yd pass from Boyd (Catanzaro kie 5 plays, 43 yards, TOP 1:00, USF 31 - C				Temperatur Wind: Calm Weather: N		y	



BELK BOWL X NC State 31, Louisville 24

Tuesday, December 27, 2011, 8:00 pm, ESPN

By STEVE REED, AP Sports Writer

CHARLOTTE, N.C. (AP) - North Carolina State coach Tom O'Brien took a lot of heat when he decided to part ways with star quarterback Russell Wilson and go with unproven junior Mike Glennon as his starter.

It all worked out on Tuesday night in the Belk Bowl, with Glennon throwing for 264 yards and three touchdowns to lead N.C. State over Louisville 31-24 -and earn MVP honors in the process.

So O'Brien feels vindicated, right? Well, not so much.

"I never had to feel vindicated by any of that," said O'Brien, who ran his record

to 8-2 in bowl games. "That would never be my goal once I made a decision. I don't care what people think. I made a decision what was best for this football team going forward. When I made the decision and weighing all options and looking at the talent this kid has I knew we would have a quarterback. I don't have to feel vindicated by anybody."

Then he smiled and added, "but he helped (vindicate) me."

Glennon threw two of his touchdown passes to senior receiver T.J. Graham, who made the most of his final game at N.C. State with seven catches for 116 yards, including a 65-yard score on a nifty catch-and-run.

He threw another to Tobais Palmer, who made what Glennon called "the best catch I've seen all year" when Palmer completely turned his body around in midair and managed to catch it and keep running to the end zone for a 35-yard score. Glennon finished the season with 31 touchdown passes.

"I knew Russell was a great player and would do great wherever he ended up but I also felt confi-



dence in myself and I know my teammates had confidence in me, so I knew I would do just fine this year," Glennon said.

N.C. State (8-5) also got a huge effort from its defense, which came in leading the country in interceptions.

David Amerson, the nation's individual leader in interceptions, had two of the

Wolfpack's three picks on Louisville freshman quarterback Teddy Bridgewater. He returned one 65 yards for a touchdown to put the Wolfpack up by 21 midway through the third quarter and later sealed the win with a pick on a final fourth-and-23 heave by Bridgewater with 41 seconds left.

Amerson finished the season with 13 interceptions, a new Atlantic Coast Conference record.

"The DB's had to step up and make a play at the end of the game and that's what we did," Amerson said. "I just saw that ball and it was like tunnel vision. I was going to go get it."

Bridgewater had an up and down night, throwing for 274 yards and two touchdowns and running for another. But the three picks hurt.

"Their blitz pattern was simple, it's just that they blitz so much though that they disguised it well," Bridgewater said. "It was more than we faced all year."



Down 21, Louisville coach Charlie Strong used a fake punt and recovered an onside kick to get back in the game after falling behind by 21.



Bridgewater threw 2-yard touchdown passes to tight end Nate Nord and wide receiver Josh Bellamy to close the gap to 31-24 with 3:55 left in the game.

The Cardinals had one last chance to send the game into overtime after stopping N.C. State on fourth-and-2. However, on a third-and-12, Dontae Johnson sacked Bridgewater for an 11-yard loss to set up Amerson's clinching interception.

O'Brien was worried about his young special teams unit entering the game and his worst fears were realized early in the game when freshman punter Will Baumann mishandled a low snap from center and was swarmed under at the 5-yard line. The Cardinals cashed in three plays later on an 8-yard touchdown run by Bridgewater to tie the game.

After Louisville went ahead 10-7, Glennon bounced back from an early interception by completing five straight passes for 80 yards, capped by a 35-yard touchdown to Palmer, who made a nice

adjustment with the ball in midair to haul in the pass.

Then came the play of the game as Graham caught a pass over the middle from Glennon and broke two tackles en route to a 68-yard touchdown reception giving the Wolfpack a 21-10 lead at the break.



		Louisville NC State	7 7	3 14	7 10	7 0	- 24 - 31		
Scorin 1st 2nd	ng Summ 05:39 01:06 06:07 04:03 01:35		ennon (Nikla - NCSt 7 hilpott kick) NCSt 7 - NCSt 7 non (Sade F - NCSt 14	is Sade kicl		First Down Rushing-Ya Passing Passing Ya Total Plays Total Plays Total Yards Average G Fumbles-L Third Down Penalties-	istics ards ards ards ards ards ards ards ard	UofL 18 35-117 24-43-3 274 78 391 5.0 2-0 7-17 4-52	NCSt 19 28-65 21-33-1 264 61 329 5.4 3-2 5-12 8-47
3rd	08:04 06:39 02:00	2 plays, 68 yards, TOP 0:36, UofL 10 NCSt - Sade 34 yd field goal 14 plays, 60 yards, TOP 6:51, UofL 1 NCSt - David Amerson 65 yd interception re UofL 10 - NCSt 31 UofL - Nate Nord 2 yd pass from Bridgewat	- NCSt 21) - NCSt 24 eturn (Sade) er (Philpott)			Punts-Aver Interceptio Time of Po Attendance	rage ns-Yards ossession	3-37.0 1-0 31:50	2-34.0 3-69 28:10
4th	3:55	10 plays, 71 yards, TOP 4:31, UofL 1 UofL - Josh Bellamy 2 yd pass from Bridge 12 plays, 75 yards, TOP 4:28, UofL 2	water (Sade	kick)		End of Gar Total elaps Temperatu Wind: WS	me: 11:28 p.i ed time: 3:22 re: 47	2	



BELK BOWL XI Cincinnati 48, Duke 34

Thursday, December 27, 2012, 6:30 pm, ESPN

By STEVE REED, AP Sports Writer

CHARLOTTE, N.C. (AP) - Duke seemed to have its first bowl win since 1961 well in hand — and then the bettem fell out

then the bottom fell out.

With the game tied at 34 and the Blue Devils working on the clock while setting up for a potential go-ahead field goal, Josh Snead fumbled on a second-and-goal at the Cincinnati 5-yard line and the Bearcats recovered.

Four plays later, game MVP Brendon Kay connected on an 83-yard

touchdown pass to tight end Travis Kelce to help lift Cincinnati to a 48-34 victory in the Belk Bowl.

"It's heartbreaking, because we wanted to win this game for our seniors," Snead said. "But as a team, we're going to learn from this and build off the momentum from this."

After the game, Duke coach David Cutcliffe refused to pin the loss on Snead, saying there were numerous missed opportunities.

Snead said he'll move on and learn from the mistake. As for the fumble, he couldn't explain what happened.

"The exchange to my handoff carrying the ball, it just popped out," Snead said. "Somebody got their hand in there and it popped out."

Kay threw for 332 yards and his four scoring passes were a Belk Bowl record.



His biggest TD pass came when Kelce got behind the Duke defense on a seam route, caught

the ball in stride and raced the final 60 yards to the end zone as Blue Devils fans looked on in stunned silence.

Cincinnati (10-3) sealed it on the next series when Maalik Bomar came crashing into Duke quarterback Sean Renfree, forcing a deflection that Nick Temple returned 55 yards for a touchdown.

Renfree threw for 358 yards — another Belk Bowl record — for the Blue Devils (6-7). Conner Vernon, the ACC's all-time leader in receptions and receiving yards, had 10 catches for 119 yards and a touchdown in his final game for the Blue Devils.

Duke, which came in having allowed 51 points and an average of 294.5 yards rushing over its

previous four games, struggled to stop Cincinnati after the first quarter.

The Bearcats piled up 554 total yards of offense, including 130 yards on the ground by George Winn. Duke wasn't too shabby on offense, either, combining with the Bearcats for a Belk Bowl-record 1,114 yards.

Kay's MVP performance comes after a career beset by injuries, but this turned out to be his night to shine.

The Bearcats trailed 16-0 before rattling off 27 straight points to seem-





ingly take control, and the big turning point came from Cincinnati linebacker Greg Blair.

With Duke leading 16-3 and looking for more, Renfree fired a pass over the middle for running back Jela Duncan, who lunged for the goal line but was hit by Blair and fumbled. Blair recovered and suddenly the Bearcats had a shot.

Cincinnati came to life a short time later when Kay connected on a 25-yard touchdown pass to Anthony McClung, cutting the Duke lead to 16-10. Kay's second scoring pass, a 41-yard strike to Abernathy, capped a 98-yard drive in the final two minutes of the first half and gave the Bearcats their first lead.

Cincinnati carried the momentum into the second half, scoring on their first two possessions. Tony Miliano connected from 25 yards out and Winn cut back against the grain and raced 46 yards for his 13th touchdown of the season.

But the Blue Devils stormed back to take the lead on a 10-yard touchdown pass from Renfree

to Vernon and a 2-yard pass from reserve quarterback Brendon Connette to David Reeves.

The game went back and forth from there before Kelce, who finished with 123 yards receiving, put the Bearcats ahead for good.



		Cincinnati Duke	3 16	14 0	10 8	21 10	- 48 - 34		
	ng Summ					T Club			
1st	11:48 06:12 04:45 01:43	Duke - Brandon Connette 5 yd run (Ross Ma 8 plays, 79 yards, TOP 3:12, Cin. 0 - E Duke - Martin 33 yd field goal 11 plays, 44 yards, TOP 3:38, Cin. 0 - Duke - Tony Foster 0 yd blocked punt return Cin. 0 - Duke 16 CIN - Tony Miliano 45 yd field goal	ouke 6 Duke 9 (Martin kic	<)		First Down Rushing-Ya Passing Passing Ya	s ards ards	<u>CIN</u> 18 28-222 17-25-0 332	Duke 36 39-200 38-50-2 360
2nd	04:02 00:42	8 plays, 50 yards, TOP 2:56, Cin. 3 - E CIN - Anthony McClung 25 yd pass from Bre 5 plays, 54 yards, TOP 2:08, Cin. 10 - CIN - RD Abernathy 41 yd pass from Kay (M 6 plays, 98 yards, TOP 1:46, Cin. 17 -	Duke 16 endon Kay (Duke 16 Iiliano kick)	Miliano kic	k)	Total Plays Total Yards Average G Fumbles-L	s ain	53 554 10.5 0-0	89 560 6.3 3-2
3rd	10:02 07:41 03:00	CIN - Miliano 27 yd field goal 8 plays, 70 yards, TOP 4:52, Cin. 20 - CIN - George Winn 46 yd run (Miliano kick) 2 plays, 60 yards, TOP 0:41, Cin. 27 - Duke - Connor Vernon 10 yd pass from Sea (Isaac Blakeney pass from Renfree)	Duke 16 Duke 16 n Renfree			Third Down Penalties-Y Punts-Aven Interception Time of Po	n Conv. Yards rage ns-Yards	3-10 6-59 4-39.2 2-76 26:18	7-13 5-48 1-79.0 0-0 33:42
4th	12:45 11:19 07:24 00:44 00:14	 11 plays, 80 yards, TOP 4:41, Cin. 27 Duke - David Reeves 2 yd pass from Conne 9 plays, 68 yards, TOP 2:55, Cin. 27 - CIN - Chris Moore 25 yd pass from Kay (Mil 4 plays, 77 yards, TOP 1:18, Cin. 34 - Duke - Martin 52 yd field goal 10 plays, 46 yards, TOP 3:48, Cin. 34 CIN - Travis Kelce 83 yd pass from Kay (Mil 4 plays, 94 yards, TOP 0:36, Cin. 41 - CIN - Nick Temple 55 yd interception return Cin. 48 - Duke 34 	- Duke 24 tte (Martin I Duke 31 ano kick) Duke 31 0 Duke 34 ano kick) Duke 34			End of Gar Total elaps Temperatu Wind: WN	e: 6:35 p.m. me: 10:20 p. ed time: 3:4 re: 47	5	

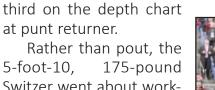


BELK BOWL XII North Carolina 39, Cincinnati 17

Saturday, December 28, 2013, 3:20 pm, ESPN

By STEVE REED, AP Sports Writer

CHARLOTTE, N.C. (AP) - When North Carolina freshman Ryan Switzer reported to training camp in August he was a little miffed to learn he was did it 10 years ago, but Brendon Kay — the MVP last year — was limited to 181 yards passing and no touchdowns.



5-foot-10, 1/5-pound Switzer went about working even harder to earn the starting job.

The 18-year-old not only did that, but capped a memorable season Saturday by returning a punt 86 yards for a touchdown to help North Carolina beat Cincinnati 39-17 for its first Belk

Bowl title in four tries. It was Switzer's fifth punt return for a TD this season, tying an NCAA record.

T.J. Logan returned a kickoff 78 yards for a touchdown, Marquise Williams threw for 171 yards and a score and Romar Morris had two short TD runs as the Tar Heels (7-6) won a bowl game for the first time since 2010.

The victory also capped a huge turnaround for the Tar Heels, who started the season 1-5.

"We're standing here today because of our coaching staff and our senior leadership," said Switzer, the game's MVP. "Those two groups, they didn't let us hang our heads. They didn't let one person walk into the building who wasn't willing to work. We knew we had the talent the ability to turn the season around. We had to have the heart to do it."

Cincinnati (9-4) was looking to become the bowl's first back-to-back champion since Virginia



The Tar Heels brought relentless pressure and had five sacks, including one for a safety.

"They knew we were missing some starters on the offensive line, and they threw the kitchen sink at us," Cincinnati coach Tommy Tuberville said. "They twisted, they did all kinds of things up front, and our quarterback could never set his

feet. He didn't have a chance. ... We expected it, but there's not a lot we could do about it."

North Carolina came in having lost its previous three in-state Belk Bowl appearances, but bolted to a 23-3 halftime lead behind a pair of long touchdown drives led by Williams and Logan's nifty kickoff return.

After Morris scored on a 2-yard run to make it 7-0, Brandon Ellerbe and Kareem Martin sacked Kay in the end zone for a safety — the first of three sacks in the opening half. On the ensuing kickoff, Logan put the Tar Heels in control by fielding the ball near the left sideline and cutting back up the middle of the field for the score.

Williams made it 23-3 in the second quarter, hitting Tabb on a quick slant for a 3-yard touch-down strike.

Unlike last year's Belk Bowl when Cincinnati spotted Duke 17 points and stormed back to win



48-34 behind Kay's four touchdown passes, there would be no Bearcats comeback.

Switzer turned in another big special teams play in the third quarter when he fielded a punt at his own 14 exploded up the field for an 86-yard TD after several Bearcats overran the punt.



The Bearcats reached the end zone on a 15yard touchdown run by Ralph David Abernathy, but the Tar Heels answered with a methodical 13play, 65-yard drive, with Morris scoring his second touchdown on a 1-yard plunge to make it 36-10.

Fedora said he's excited about North Carolina's future as the school looks to put the memory of NCAA sanctions behind them for good.

"We are going in the right direction," Fedora said. "There is a tremendous positive buzz about the Tar Heels in the state of North Carolina."

Kay said it was an emotional way to end his career at Cincinnati.

"This is not the way (the seniors) wanted to go out, by any means," Kay said. "It's tough. We've been through a lot this year — coaching changes, losing a teammate (in a deadly car accident), other ups and downs — but I wouldn't want to go to war with anybody else but this team, these seniors."

		Cincinnati North Carolina	0 16	3 7	7 13	7 3	- 17 - 39		
Scori	ng Summ	nary:							
1st	05:40 02:25	UNC - Romar Morris 2 yd run (Thomas Moore 11 plays, 68 yards, TOP 3:39, Cin. 0 - U UNC - Kareem Martin safety Cin. 0 - UNC 9				Team Stat	IS	<u>CIN</u> 20 36-168	<u>UNC</u> 23 46-174
	02:12	UNC - T.J. Logan 78 yd kickoff return (Moore Cin. 0 - UNC 16	kick)			Passing Passing Ya Total Plays		16-36-1 181 72	19-33-0 171 79
2nd	14:17	CIN - Tony Miliano 34 yd field goal 10 plays, 48 yards, TOP 2:55, Cin. 3 - U	NC 16			Total Yards	5	349	345
	10:16	UNC - Jack Tabb 3 yd pass from Marquise Wi 12 plays, 76 yards, TOP 4:01, Cin. 3 - U	lliams (Mo	ore kick)		Average G Fumbles-L Third Down	ost	4.8 1-1 4-14	4.4 1-1 6-15
3rd	10:41	UNC - Ryan Switzer 86 yd punt return (Moore Cin. 3 - UNC 29		d)		Penalties-	Yards	3-35 5-36.4	4-25 4-44.2
	08:08	CIN - RD Abernathy 15 yd run (Miliano kick) 9 plays, 75 yards, TOP 2:33, Cin. 10 - U	NC 29				ns-Yards	0-0 26:36	1-0 33:24
	03:32	UNC - Morris 1 yd run (Moore kick) 13 plays, 65 yards, TOP 4:36, Cin. 10 -				Attendance		20.00	55.24
4th	14:26	CIN - Shaq Washington 10 yd run (Miliano kic	k)				e: 3:25 p.m.		
	02:52	3 plays, 61 yards, TOP 0:44, Cin. 17 - U UNC - Moore 40 yd field goal 15 plays, 74 yards, TOP 9:19, Cin. 17 -				End of Gar	me: 6:35 p.m sed time: 3:10 re: 53 5 2 mph		



BELK BOWL XIII

#13 Georgia 37, #20 Louisville 14

Tuesday, December 30, 2014, 3:20 pm, ESPN

By STEVE REED, AP Sports Writer

CHARLOTTE, N.C. (AP) - Louisville coach Bobby Petrino wasn't about to let a disappointing finish put a damper on his team's accomplishments this

season — or what he perceives to be a bright future for the program.

"It's been a good year for us and we have a ways to go," Petrino said. "This was a good measuring stick for us."

Freshman Nick Chubb ran for a career-high 266 yards and two touchdowns as No. 13 Georgia defeated 20th-ranked Cardinals 37-14 in the Belk Bowl on Tuesday night.

Louisville finished 9-4 in its first season with Petrino back at the helm.

But how it ended was a bit surprising.

The Cardinals came in with the nation's second best defense but allowed 301 yards on the ground. Chubb's rushing total was second highest in school history behind only Herschel Walker's 283 yards rushing against Vanderbilt in 1980. Chubb averaged 8 yards per carry.

Louisville linebacker Keith Kelsey called Chubb the best running back the Cardinals have faced this season. He said the goal now is to get bigger, stronger and faster this offseason.

Petrino decided to give redshirt freshman Kyle Bolin his first career start.

It was a struggle for Bolin, who finished 20 of 40 for 300 yards with two interceptions and one touchdown. Backup Reggie Bonnafon attempted just three passes and completed one for 14 yards along with one interception.

DeVante Parker lived up to his billing with eight catches for 120 yards for Louisville.



Georgia quarterback Hutson Mason threw for 149 yards and a touchdown before leaving with blurred vision in the second quarter with the Bulldogs (10-3) ahead 20-7. He was replaced by Brice Ramsey, whose primary duty was to hand the ball off to Chubb and watch him run.

Mason said after the

game he didn't have a concussion, but couldn't see straight.

Georgia's defense certainly contributed to the win.

They came up with three interceptions, two of those by Dominick Sanders.

The Bulldogs leaned heavily on the 5-foot-10, 228-pound Chubb after Mason left the game and Ramsey was intercepted on his first play from scrimmage.

Chubb set a new Belk Bowl rushing record, eclipsing the 174-yard effort set by Boston College's Andrew Callender in 2004.

Louisville's defense came into the game allowing just 93.7 yards per game on the ground. Chubb nearly had that in the first half, rushing for 78 yards on 12 carries and a touchdown. He added an 82-yard run in the second half that led to another Georgia score.





Georgia coach Mark Richt said Ramsey, who could be Georgia's starting quarterback next season, made a few mistakes during the game but "overall he secured the ball well."

The Bulldogs roared to a 20-7 lead in the first half as Mason found wide open flanker Chris Conley down the middle of the field for a 44-yard touchdown strike for a 7-0 lead. Chubb added a 31-yard scoring run.

The Bulldogs (10-3) made it a three-possession game late in the third quarter when Chubb broke free from his own 3 and raced 82 yards, setting up a 2-yard touchdown run by Sony Michel.

Chubb later sealed the win with an 8-yard touchdown run.

Louisville's only scores came on an 11-yard scoring strike from Bolin to Gerald Christian and a 6-yard run by Brandon Radcliff.



		#13 Georgia #20 Louisville	7 7	13 0	7 7	10 0	- 37 - 14		
<u>Scorir</u> 1st	ng Summ 08:24	ary: UGA - Chris Conley 44 yd pass from Hutson	Mason (M	Morgan kig	~k)	Team Stat	istics		
150	00.24	8 plays, 90 yards, TOP 3:16, UGA 7 - L		. WUYAN KI	JN)			UGA	LOU
	04:25	LOU - Gerald Christian 11 yd pass from Kyle 9 plays, 84 yards, TOP 3:54, UGA 7 - L	Bolin (Joh	n Wallace k	(ick)	First Down Rushing-Ya Passing		22 53-292 14-24-1	20 27-62 21-44-3
2nd	11:33	UGA - Marshall Morgan 41 yd field goal 9 plays, 43 yards, TOP 2:30, UGA 10 -	10117			Passing Ya		200	314
	06:40	UGA - Nick Chubb 31 yd run (Morgan kick) 7 plays, 76 yards, TOP 2:19, UGA 17 -				Total Plays Total Yards		77 492	71 376
	04:58	UGA - Morgan 22 yd field goal				Average G Fumbles-L		6.4 1-1	5.3 1-0
3rd	05:41	4 plays, 4 yards, TOP 1:23, UGA 20 - L UGA - Sony Michel 2 yd run (Morgan kick)				Third Dowr Penalties-Y	'ards	12-18 4-19	6-14 7-44
	01:48	3 plays, 97 yards, TOP 0:57, UGA 27 - LOU - Brandon Radcliff 6 yd run (Wallace kic 10 plays, 70 yards, TOP 3:47, UGA 27	k)			Punts-Aver Interception Time of Po	ns-Yards	2-41.0 3-42 33:00	6-37.5 1-0 27:00
4th	05:20	UGA - Morgan 41 yd field goal 9 plays, 43 yards, TOP 4:13, UGA 30 -				Attendance		55.00	27.00
	02:02	UGA - Chubb 8 yd run (Morgan kick) 4 plays, 45 yards, TOP 2:16, UGA 37 -				End of Gar	5 mph		



BELK BOWL XIV

Mississippi State 51, NC State 28

Wednesday, December 30, 2015, 3:30 pm, ESPN

By STEVE REED, AP Sports Writer

CHARLOTTE, N.C. (AP) - Dak Prescott was determined to put an exclamation point on his impressive career at Mississippi State.

Wide receiver Fred Ross had seven catches for 74 yards and a touchdown and scored on a 33-

He did just that Wednesday.

Prescott threw for a Belk Bowl-record 380 yards and four touchdowns on a rain-soaked field in Mississippi State's 51-28 victory over North Carolina State.

Selected the game MVP, Prescott completed 25 of 42 passes and ran for 47 yards joining Colin Kaepernick, Tim Tebow, Dan LeFevour as the only players in FBS history to throw for 9,000 yards and run for 2,500 yards in their career.

"There aren't words to

describe what he has done for this program," Mississippi State coach Dan Mullen said. "He has taken a university and a football program and changed the way people think about it. That's pretty unique. I've coached a lot of good football players, and I hate comparing guys, but he could very easily be the best guy I've ever coached."

That's some high praise from Mullen, who was Tebow's offensive coordinator at Florida.

Prescott threw two touchdown passes to Brandon Holloway in the second half to break it open for the Bulldogs, who finished the season 9-4 after being picked to finish last in the SEC West in the preseason poll.



yard reverse. De'Runnya Wilson added five catches for 96 yards and a touchdown to help the Bulldogs break the Belk Bowl scoring record.

North Carolina State's Jacoby Brissett threw for one score and ran for another, but had two early interceptions that led to Mississippi State's first 14 points.

Brissett had only thrown four interceptions all season coming into the game.

The Bulldogs led 31-14 at the half before Prescott put the game away. He lobbed his third

TD pass of the game to Holloway over a blitzing defense to put the Bulldogs up 37-21 late in the third quarter. The senior quarterback hit Holloway in stride on a go route along the right sideline for a 55-yard touchdown in the fourth quarter.

Holloway finished with 78 yards on four catches.

Mississippi State's defense set the tone early.

On the first play from scrimmage, defensive end Jonathan Calvin hit Brissett as he released the ball and linebacker Gerri Green came up with the diving interception on the slick field at the Wolfpack 26. Five plays later, Ross hauled in a pass from Prescott in the left flat, turned up the



NC STATE

left sideline and raced 14 yards for a score.

Brissett had another pass picked off later in

the first quarter and Prescott capitalized by finding Wilson for a 28yard scoring strike. Mississippi State made it 21-0 when Ross scored on a 33-yard reverse.

Brissett did battle back. He hooked up with former defensive end

Pharoah McKever on an 82-yard scoring strike on a blown coverage to get NC State on the board, and Jaylen Samuels raced 46 yards for a touchdown to trim the lead to seven. But that was as close as the Wolfpack would get.

The Bulldogs made it a twopossession game when left guard Justin Malone bent over to pick up a loose ball in the end zone after Prescott fumbled on a quarterback draw.

Doeren believes a young Wolfpack (7-6) team has a bright future.

"There's two things that happen: You have struggle in your life and then you deal

with struggle," he said. "I told them I've been through this and the first thing that you do is you stick together as a family."

		NC State Mississippi State	0 14	14 17	7 6	7 14	- 28 - 51		
<u>Scorin</u>	ng Summ	ary:							
1st	13:33	MSU - Fred Ross 14 yd pass from Dak Prescot	t (Westir	n Graves ki	ck)				
	03:31	5 plays, 26 yards, TOP 1:23, MSU 7 - NC MSU - De'Runnya Wilson 28 yd pass from Dak 2 plays, 67 yards, TOP 0:18, MSU 14, N	Prescot	t (Graves k	ick)	Team Stat		NCSU	MSU
2nd	12:17	2 plays, 67 yards, TOP 0:18, MSU 14 - N MSU - Fred Ross 33 yd run (Graves kick) 4 plays, 68 yards, TOP 1:46, MSU 21 - N				First Down Rushing-Ya Passing		20 51-210 12-28-2	25 35-189 25-42-1
	11:16	NCSU - Pharoah McKever 82 yd pass from Jac (Kyle Bambard kick) 2 plays, 76 yards, TOP 1:01, MSU 21 - N	5	sett		Passing Ya Total Plays Total Yards	5	214 79 424	380 77 569
	06:43	NCSU - Jaylen Samuels 48 yd run (Bambard k 4 plays, 57 yards, TOP 1:07, MSU 21 - N	ick)			Average G Fumbles-L		5.4 0-0	7.4 0-0
	03:18	MSU - Justin Malone 0 yd Fumble Recovery (G 2 plays, 76 yards, TOP 1:01, MSU 28 - N	iraves ki	ck)		Third Down		6-17 4-50	9-17 5-55
	00:14	MSU - Graves 39 yd Field Goal 7 plays, 33 yards, TOP 1:25, MSU 31 - N				Punts-Ave Interceptio	ns-Yards	5-36.8 1-0	4-38.5 2-0
3rd	07:20	NCSU - Brissett 3 yd run (Bambard kick) 7 plays, 65 yards, TOP 1:35, MSU 31 - N				Time of Po		32:05	27:55
	01:16	MSU - Brandon Holloway 10 yd pass from Pres 7 plays, 65 yards, TOP 1:35, MSU 37 - N	scott (We	estin kick fa	iled)	Attendance			
4th	09:41	MSU - Holloway 55 yd pass from Prescott (Gra 2 plays, 56 yards, TOP 0:42, MSU 44 - N	ves kick))		End of Gai	e: 3:35 p.m. me: 7:11 p.m		
	05:38	MSU - Aeris Williams 33 yd run(Graves kick) 5 plays, 51 yards, TOP 1:49, MSU 51 - N				Temperatu)	
	00:45	NCSU - Jaylen Samuels 1 yd run (Bambard kic 17 plays, 65 yards, TOP 4:53, MSU 51 - I	k)	}		Wind: SE ! Weather: L			



BELK BOWL XV

#18 Virginia Tech 35, Arkansas 24

Thursday, December 29, 2016, 5:30 pm, ESPN

By STEVE REED, AP Sports Writer

CHARLOTTE, N.C. (AP) - It's never easy to replace an icon.

One way to do that is to create your own legacy, something first-year coach Justin Fuente is

doing at Virginia Tech after taking over for Frank Beamer.

Jerod Evans threw for 243 yards and two touchdowns and ran for two scores and No. 18 Virginia Tech pulled off an epic comeback -- the largest in the school's 124-year history -- by erasing a 24point halftime deficit to beat Arkansas 35-24 on Thursday night in the Belk Bowl.

"It's a fantastic honor,"

Fuente said. "And I think it speaks to our guys -the character and toughness and what it means to play for Virginia Tech. They love Virginia Tech."

Along with that memorable feat, Fuente also won 10 games this season -- something no other Hokies coach, even Beamer, can say he accomplished in his first season.

It wasn't easy though.

After being limited to 180 yards in the first half, the Hokies (10-4) took advantage of three interceptions by Razorbacks quarterback Austin Allen and scored touchdowns on five of their first seven possessions of the second half to rattle off 35 unanswered points.

Fuente said the Hokies made minor adjustments to their pass rush at halftime, but it was "nothing revolutionary." "Our kids have phenomenal character, work ethic and toughness," Hokies coach Justin Fuente said. "Playing well was important to them today and we didn't do it in the first half. They



regrouped and said they were going to do it one play at a time and they came out and fought, and scratched and clawed and found a way to get the job done."

Evans scored on a 4-yard run and threw touchdown strikes to Sam Rogers and Chris Cunningham to cut it to 24-21 in the third quarter. Travon McMillan put the

Hokies ahead for good with 12:03 left in the game when he scored on a 6-yard run. Evans sealed the win with an 8-yard touchdown scamper.

"Everyone kept coming to me and telling me they're following my lead," Evans said. "I definitely carried that with a chip on my shoulder, and made sure they understood that I'm with them until the wheels fall off. They fed off of me and I fed off of them."

He completed 12 of 16 passes for 129 yards and two TDs in the second half.

Virginia Tech came in averaging 35 points, but the Razorbacks (7-6) set the tone early by turning Evans' fumble and interception into 10 points to take a 17-0 lead in the first quarter. Arkansas extended the lead to 24-0 at halftime and it looked as if it might cruise to an easy victory.



But Evans had other ideas.

Allen was spectacular in the first half,

completing 13 of 16 passes for 215 yards and two t o u c h d o w n s . However, his three interceptions in the second half proved costly and he was limited 63 yards passing.

"The second half has been our melting point," Arkansas coach

Bret Bielema said. "... I've never seen anything like it and the tied turn against us like that in all three

phases of the game."

Fuente became the first coach in Virginia Tech

history to win 10 games in his first season at the helm.

Fuente credited his seniors handling the change in the coaching staff so well and for developing into leaders.

"They desperately wanted to get Virginia Tech back in the ACC picture and in the national scene and back to 10 victories — and they did it," Fuente said.

The MVP award was er Cam Phillins He had six

given to wide receiver Cam Phillips. He had six catches for 115 yards.

		Arkansas #18 Virginia Tech	17 0	7 0	0 21	0 14	- 24 - 35		
<u>Scori</u>	ng Summ	ary:							
1st	13:23	ARK - Cole Hedlund 38 yd FG			_				
	02:22	4 plays, 6 yards, TOP 1:24, ARK 3 - VT ARK - Austin Allen 1 yd run (Hedlund kick)				Team Stat		ARK	<u>VT</u>
	00:21	9 plays, 90 yards, TOP 4:32, ARK 10 - ARK - Cheyenne Grady 28 yd pass from Alle 2 plays, 30 yards, TOP 0:40, ARK 17 -	n (Hedlund	kick)		First Down Rushing-Ya Passing		14 34-36 18-31-3	25 44-159 21-34-1
2nd	10:05	ARK - Keon Hatcher 12 yd pass from Allen (l 6 plays, 54 yards, TOP 3:36, ARK 24 -	Hedlund kic	k)		Passing Ya Total Plays		278 65	243 78
3rd	13:27	VT - Jerod Evans 4 yd run (Joey Slye kick)	VT 7			Total Yards Average G		314 4.8	402 5.2
	04:18 04:00	3 plays, 30 yards, TOP 0:40, ARK 24 - VT - Sam Rogers 3 yd pass from Evans (Sly 5 plays, 44 yards, TOP 2:10, ARK 24 - VT - Chris Cunningham 5 yd pass from Evan	e kick) VT 14 s (Slye kick	:)		Fumbles-L Third Down Penalties-	ost 1 Conv. /ards	1-1 2-14 12-75	2-1 7-15 4-45
4th	12:03	1 plays, 5 yards, TOP 0:05, ARK 24 - V VT - Travon McMillian 6 yd run (Slye kick) 10 plays, 76 yards, TOP 3:07, ARK 24				Punts-Aver Interceptio Time of Po	ns-Yards	7-43.4 1-50 31:14	6-39.2 3-22 28:46
	06:41	VT - Evans 1 yd run (Slye kick) 2 plays, 8 yards, TOP 0:16, ARK 24 - V				Attendance	e: 46,902		
						End of Gar Total elaps Temperatu Wind: N/N		5	





BELK BOWL XVI

Wake Forest 55, Texas A&M 52

Friday, December 29, 2017, 1:00 pm, ESPN

By STEVE REED, AP Sports Writer

CHARLOTTE, N.C. (AP) - Wake Forest coach Dave Clawson called it a fitting ending to senior quarterback John Wolford's adversity-filled career — one where nothing seemed to come easy.

The four-year starter who battled through two difficult sack-filled 3-9 seasons to begin his career, threw for 400 yards and four touchdowns to help Wake Forest beat Texas A&M 55-52 in the Belk Bowl on Friday.

"If you write the movie script, as soon as he walks out that door there's a girl that falls in love with him and he gets married and lives happily

ever after," Clawson said. "It's a storybook ending. You can't make this stuff up."

Clawson said Wolford, who was named the game's Most Valuable Player, deserves every accolade he receives given how he helped put the Wake Forest program back on the map with toughness and tenacity.

It was Wake Forest's second straight bowl season with a bowl win and its first eight-win season since 2008. The Demon Deacons won seven games last season.

"Two years ago there weren't a lot of big John Wolford fans," Clawson said. "For him to go out and ignore the critics and believe in himself is really a testament to his character and the type of person he is."

For Texas A&M (7-6), the future now belongs

to Jimbo Fisher , who will coach next season. Interim coach Jeff Banks coached the team Friday.

The teams combined for 1,260 yards and 107 points, tied for the fourth-highest scoring game in



college bowl history. The all-time record is the 2011 GMAC Bowl where Marshall and East Carolina combined for 125 points.

Running back Matt Colburn ran for 150 yards and provided the go-ahead score with 2:18 left in the game.

Wake Forest's defense stopped the Aggies on downs on their final drive to seal the win, which was no

easy task considering Texas A&M's potent offense.

Aggies quarterback Nick Starkel threw for a Belk Bowl-record 499 yards and four touchdowns — three of those to NFL-ready wide receiver Christian Kirk, who caught 13 passes for 189 yards.

But Wolford got the win.

"Football's a game in which you face a lot of adversity," Wolford said. "I'm not the only one who's faced it. This team has battled for four years, and to get the win today in such a great game, I'm so proud of them."

Scotty Washington had nine catches for 138 yards and a touchdown for the Demon Deacons, while tight end Cam Serigne had nine catches for 112 yards and a score. Tabari Hines added eight



receptions for 58 yards and two touchdowns.

Clawson said he had a feeling it would be a shootout.

"I told our offensive coordinator before the game, 'Go fast. I don't know how much it's going to take. ... Keep your foot on the gas,'" Clawson said. "This game was going to come down to whoever could outscore the other team."

Wake Forest spotted Texas A&M (7-6) a 14-point first quarter lead following a pair of special teams miscues, but rattled off 31



onds to take a 31-14 lead in the second quarter. Texas A&M battled back to take the lead late

in the third quarter behind Starkel and Kirk.

"After that first quarter, it felt like an old Western Athletic Conference shootout," said Banks, whose future with the team remains uncertain. "We wanted to stay positive with the kids and not get down on them. They were starting to get down in the first half. We got down three scores, and I was like, 'guys, there's nine minutes left in the second

straight points in a span of 11 minutes, 16 sec- quarter."

_			Wake Forest Texas A&M	17 14	21 14	3 14	14 10	- 55 - 52		
Scori	ng Sum	imary:								
1st	12:48	A&M - Charles Oliv	ver 0 yd blocked punt return (Dani	el LaCamera	a kick)					
	11:04	A&M - Trayveon W	yards, TOP 0:55, WF 0 - A&M 7 /illiams 2 yd run (LaCamera kick) yards, TOP 0:31, WF 0 - A&M 14				Team Stat	<u>istics</u>		A 0 M
	8:47	WF - Scotty Washi	ngton 50 yd pass from John Wolfd	ord (Mike We	eaver kick)		First Down	<u> </u>	<u>WF</u> 31	<u>A&M</u> 32
	5:47	WF - Tabari Hines	yards, TOP 2:17, WF 7 - A&M 14 7 yd pass from Wolford (Weaver I yards, TOP 1:07, WF 14 - A&M 1	kick)			Rushing-Ya		48-246 32-49-0	31-115
	1:33	WF - Weaver 28 y	d field goal				Passing Passing Ya	ards	32-49-0 400	42-63-1 499
2nd	13:25	WF - Tabari Hines	yards, TOP 0:56, WF 17 - A&M 1 7 yd pass from Wolford (Weaver I yards, TOP 2:12, WE 24, A&M 1	kick)			Total Plays	i	97	94
	12:21	WF - Jessie Bates	yards, TOP 2:13, WF 24 - A&M 1 III 59 yd punt return (Weaver kick)			Total Yards Average G		646 6.7	614 6.5
	7:31	3 plays, 2 A&M - Christian Ki 3 plays, 75	yards, TOP 1:04, WF 31 - A&M 14 rk 52 yd pass from Nick Starkel (L yards, TOP 0:50, WF 31 - A&M 2	aCamera kio 1	ck)		Fumbles-L Third Down	ost	2-2 9-21	2-2 6-15
	4:33	WF - Cam Serigne	37 yd pass from Wolford (Weave yards, TOP 0:53, WF 38 - A&M 2	r kick) 1			Penalties-	/ards	4-45	7-75
	0:18	A&M - Kirk 10 yd p	oáss from Starkel (LaCamera kick)				Punts-Aver		4-47.3	7-38.7
3rd	12:51	A&M - Kirk 9 yd pa 4 plays, 64	yards, TOP 1:59, WF 38 - A&M 2 iss from Starkel (LaCamera kick) yards, TOP 0:58, WF 38 - A&M 3				Interception Time of Po		1-8 30:10	0-0 29:50
	5:55 1:59	WF - Weaver 27 y 10 plays, 7 A&M - Keith Ford	d field goal 5 yards, TOP 2:19, WF 41 - A&M 1 yd run (LaCamera kick)	35			Attendance	e: 32,784		
4th	12:39	7 plays, 67 A&M - LaCamera	ýards, TOP 1:57, WF 41 - A&M 4 19 yd field goal					e: 1:03 p.m.		
	9:06	WF - Cade Carney	yárds, TOÞ 2:50, WF 41 - A&M 4 / 1 yd run (Weaver kick) 9 yards, TOP 3:33, WF 48 - A&M				Total elaps	me: 5:10 p.m ed time: 4:0		
	2:51	A&M - Jhamon Au	sbon 13 yd pass from Starkel (La(Camera kick)			Temperatu Wind: W 3			
	2:18	WF - Matt Colburn	2 yards, TO'P 3:14, WF 48 - A&M 1 yd run (Weaver kick) 9 yards, TOP 3:34, WF 55 - A&M					Clear and co	ol	



BELK BOWL XVII Virginia 28, South Carolina 0

Saturday, December 29, 2018, 12:00 pm, ABC

By STEVE REED, AP Sports Writer

CHARLOTTE, N.C. (AP) - Shortly after winning the Belk Bowl and earning Virginia its first bowl victory since 2005, quarterback Bryce Perkins

raised the bar.

"This is the first step toward making big strides," Perkins said. "Next year we want the Coastal Division — and the ACC championship."

That would mean knocking off perennial ACC power Clemson, which has won four straight conference titles.

For now though, the

Cavaliers (8-5) will have to settle for savoring a 28-0 victory over South Carolina in the Belk Bowl, a win that snapped the longest bowl drought in the ACC.

Perkins threw three touchdown passes to Olamide Zaccheaus, the game's Most Outstanding Player, and Virginia's 14th-ranked pass defense dominated a South Carolina team that had averaged more than 38 points over its previous five games.

Perkins completed 22 of 31 passes for 208 yards and ran for 81 yards. Zaccheaus had 12 catches for 100 yards and Jordan Ellis ran for 106 yards and a touchdown as Virginia held more than a 24-minute edge in time of possession.

Perkins said he felt chemistry with Zaccheaus the first day he transferred in last year from Arizona Western Community College — and his favorite target agreed.

"The biggest thing with me and Bryce is we

get along so well off the field — and that just carries over," Zaccheaus said. "Even when I might not make a play or he might not make a play, it's like,



'Who wants it on the next play?' We're the same that way."

Virginia's defense was relentless.

It put the clamps on quarterback Jake Bentley, who had thrown for 16 touchdowns over the previous five games, including a 510-yard, five-TD per-

formance against Clemson earlier this month. Bentley was limited to 218 yards on 17-of-39 passing and was intercepted twice.

South Carolina (7-6) was 2 of 13 on third down conversions and 2 of 5 on fourth downs.

The Gamecocks clearly weren't the same playing without wide receiver Deebo Samuel, who bypassed the bowl game to begin preparing for the NFL draft.

Coach Will Muschamp said he was "disappointed" in the team's performance, adding "we didn't put on a good show and that's on me."

Bentley said he didn't play well at all.

"The interceptions especially and then not executing in the red zone is a tough thing to swallow," said Bentley, who added that he hasn't made a decision on whether he'll enter the NFL draft.

The Gamecocks were shut out for the first time since 2006, when they lost 18-0 to Georgia.





"That is huge," Virginia safety Joey Blount said. "I don't know of many teams that have done that

in a bowl. That just shows our defense is for real."

Bronco Mendenhall's defense limited what the Gamecocks could muster on offense with a series of blitzes and strong coverage in the secondary. Most of that unit will return next season.

Muschamp said he felt Perkins should have been

the game's MVP because of his ability to "keep plays alive with his feet on third downs" time and time again.

Ellis said having Perkins on the field is like playing a video game. "You think he's going to get sacked and he ends up getting out it and running for 10 or 15

> yards and getting a first down," Ellis said. "It's just crazy to watch him play. He gets out of trouble and can throw the ball down the field. It's just hard to stop him. He's going to be even better next year."

Virginia defensive back Bryce Hall announced he is returning for his senior season after contemplating

entering the NFL draft. Hall leads the nation with 20 pass breakups during the regular season. That should bolster a secondary that is returning most of its players other than Tim Harris.

		South Carolina Virginia	0 7	0 7	0 7	0 7	- 0 - 28		
Scoring S 1st 03:3 2nd 13:2 3rd 12:5 4th 06:5	0 VA - Olamide Zacch 13 plays, 77 5 VA - Jordan Ellis 9 y 14 plays, 90 1 VA - Zaccheaus 10 8 plays, 39 y 4 VA - Zaccheaus 12	leaus 6 yd pass from Bryce Perkins (yards, TOP 6:31, VA 7 - SC 0 d run (Delaney kick) yards, TOP 8:10, VA 14 - SC 0 yd pass from Perkins (Delaney kick) yards, TOP 4:25, VA 21 - SC 0 yd pass from Perkins (Delaney kick) yards, TOP 5:00, VA 28 - SC 0	Brian De	laney kick)		End of Gar Total elaps Temperatu Wind: SW	s ards ards ain ost n Conv. Yards rage ns-Yards pssession e: 48,263 e: 12:07 p.m me: 3:23 p.m red time: 3:10 re: 59	۱.	VA 28 48-205 22-31-0 208 79 413 5.2 1-1 11-17 3-30 4-38.2 2-60 42:35



BELK BOWL XVIII

Kentucky 37, Virginia Tech 30

Tuesday, December 31, 2019, 12:00 pm, ESPN

By STEVE REED, AP Sports Writer

CHARLOTTE, N.C. (AP) - Lynn Bowden Jr. outplayed Virginia Tech all day with his feet.

Then he closed them out with his arm.

"Ya'll said I couldn't throw, so over the top it goes," Bowden joked after the game.

Bowden ran for 233 yards on 34 carries, and then tossed a 13-yard

touchdown pass to Josh Ali with 15 seconds left as Kentucky rallied behind its remarkable receiver-turned-quarterback to beat Virginia Tech 37-30 on Tuesday in the Belk Bowl.

Bowden ran for two touchdowns before leading an 18-play, 85-yard game-winning drive that took more than eight minutes off the clock. It ended with Ali getting open down the middle of the end zone.

Bowden, who took over as Kentucky's quarterback after five games because of injuries, passed for 73 yards on 12 attempts. His rushing day was the biggest in a bowl game since Texas A&M's Johnny Manziel ran for 219 yards vs. Oklahoma in 2013.

Bowden said he never would have believed his final play as a college player would be a touchdown pass to win a bowl game. But a pregame scuffle with Virginia Tech players -- in which TV footage showed Bowden apparently throwing a punch -- could have written a very different story



for the dynamic quarterback.

For two programs that hadn't met since 1987 -long before anyone on either roster was born -- this one got testy before kickoff. Tussles broke out between players during pregame warmups, but offi-

cials didn't levy penalties or warnings for the actions.

"It's a lot of emotion," Bowden said. "I could have hurt my team and not been out there (today) with them, so I apologized to my program, my teammates. . We respect Virginia Tech, and if I could go back, I wouldn't do it. But it's in the past."

Wildcats coach Mark Stoops said if Bowden had been the starting quarterback since the beginning of the season he would have been a Heisman Trophy candidate.

"This guy right here is one of the best players in the country," Stoops said of Bowden, the Paul Hornung Award winner for the nation's most versatile player. "He showed that. He and I have been talking for years about him playing defensive back. He's been ready to go in there."

Hendon Hooker threw for 110 yards and two touchdowns and Deshawn McClease ran for 126 yards and a score to lead the Hokies (8-5).





Kentucky overcame two second-half turnovers by holding Virginia Tech to two field goals and a punt on its final three possessions.

Bowden, the game's MVP, carried 13 times on the winning drive, converting a fourth down along the way to take a 31-30 lead. The Wildcats (8-5) added a final touchdown as time expired when Jordan Wright returned a failed lateral attempt by the Hokies 28 yards for a score.

"He's dynamic with the ball in his hands but throwing the ball, that should have been to our advantage when all was said and done," said Virginia Tech's long-time defensive coordinator Bud Foster, who ended his coaching career with a loss. The state of Kentucky improved to 3-0 for the bowl season.



			Virginia Tech Kentucky	10 7	7 7	10 10	3 13	- 30 - 37		
Scori 1st 2nd 3rd 4th	10:20 00:53 11:29 09:57 07:57	VT - Brian Johnson 10 plays, 3 UK - Lynn Bowder 12 plays, 8 VT - Damon Hazel 5 plays, 75 VT - Dalton Keene 9 plays, 60 UK - Chris Rodrigu 8 plays, 64 UK - Ruffolo 40 yd 7 plays, 43 VT - Deshawn Mcc 4 plays, 76 UK - Bowden 61 y 5 plays, 75 VT - Johnson 40 y 12 plays, 5 VT - Johnson 27 y 6 plays, 30 UK - Josh Ali 13 yc 18 plays, 8	Kentucky 9 yards, TOP 3:45, VT 3 - UK 0 125 yd run (Matt Ruffolo kick) 0 yards, TOP 6:48, VT 3 - UK 7 ton 18 yd pass from Hendon Hool yards, TOP 2:16, VT 10 - UK 7 6 yd pass from Hooker (Johnson yards, TOP 4:40, VT 17 - UK 7 iez 2 yd run (Ruffolo kick) yards, TOP 4:09, VT 17 - UK 14 field goal yards, TOP 3:31, VT 17 - UK 17 Clease 43 yd run (Johnson kick) yards, TOP 1:26, VT 24 - UK 17 d run (Ruffolo kick) yards, TOP 2:00, VT 24 - UK 24 d field goal 3 yards, TOP 4:44, VT 27 - UK 24	7 xer (Johnson kick)	7	10 Fi R P Tr Tr Tr T T T T T T T T T	13 eam Stati rst Down ushing-Ya assing assing Ya btal Plays btal P	- 37 istics s ards ards ards ain ost n Conv. /ards rage ns-Yards ssession e: 44,138 e: 12:03 p.m ne: 3:23 p.m	٦.	UK 22 55-331 6-13-1 73 68 404 5.9 3-1 6-13 6-65 2-36.5 0-0 35:46
						E To Te W	nd of Gar	me: 3:23 p.n ed time: 3:2 re: 52 9 mph	٦.	



DUKE'S MAYO BOWL XIX Wisconsin 42, Wake Forest 28 Wednesday, December 30, 2020, 12:00 pm, ESPN

By STEVE REED, AP Sports Writer

CHARLOTTE, N.C. (AP) - The Wisconsin Badgers captured the Duke's Mayo Bowl and the trophy that came along with it.

And then they broke it.

While dancing around to celebrate his team's 42-28 victory over Wake Forest on Wednesday, quarterback Graham Mertz dropped the footballshaped piece of Waterford crystal, leaving it shattered on the floor of the locker room after it fell off its base.



"We just wanted everybody to have a piece of that trophy," Wisconsin coach Paul Chryst joked.

That would seem appropriate.

Mertz accounted for three touchdowns and Wisconsin turned four second-half interceptions, all by different players, into 21 points to turn a close game into a near-rout of the Demon Deacons. Five players scored touchdowns for the Badgers.

Mertz, a redshirt freshman, threw for 130 yards and ran for two short TDs as Wisconsin (4-3) finished a rocky 2020 season on a high note.

With the game tied at 21 late in the third quarter, Noah Burks intercepted Wake Forest's Sam Hartman on a pass in the flat when the intended receiver failed to turn his head around.

Burks returned the ball 41 yards to set up a 14-yard scoring strike from Mertz to Mason Stokke on a wheel route, giving the Badgers their first lead. Hartman, who had thrown only one interception all season, was picked off on the next three possessions as well.

Scott Nelson had a 60-yard interception

return and Collin Wilder returned a pick 72 yards to set up short TD runs that gave the Badgers a 42-21 lead, resulting in Hartman getting benched. Jack Sanborn had 11 tackles and an interception and was named MVP of the game.

Sanborn said the Badgers picked up on some of Hartman's tendencies.

"Throughout the game, similar concepts coming up," Sanborn said. "We kind of knew where he wanted to throw the ball. He was making throws early in the game. But we got a tell on where he wanted to go with the ball."

Hartman finished 20 of 37 passing for 318 yards with three touchdowns and four



interceptions.

Clawson said he felt Hartman was telegraphing his passes.

Wake Forest (4-5) outgained Wisconsin 518-266 on offense, but the Badgers had 176 return yards off interceptions.





Hartman threw three touchdown passes to Jacquarii Roberson to give the Demon Deacons a 21-14 lead early in the third quarter against the nation's No. 1-ranked defense.

The game was played in front of no fans other than family and friends due to the coronavirus pandemic.

_		Wake Forest Wisconsin	14 0	0 14	7 14	7 14	- 28 - 42		
Scor	ing Sum	<u>ımary:</u>							
1st	11:21	WF - Jaquarii Roberson 4 yd pass from Sam Hartman 9 plays, 65 yards, TOP 3:39, WF 7 - WIS 0	(Jack Cra	ne kick)	Г				
	07:21	WF - Roberson 18 yd pass from Hartman (Crane kick) 6 plays, 71 yards, TOP 1:59, WF 14 - WIS 0	1			Team Stat	<u>istics</u>	WF	WIS
2nd	13:28	WIS – John Chenal 2 yd run (Collin Larsh kick) 11 plays, 75 yards, TOP 6:28, WF 14 - WIS 7				First Down Rushing-Ya		27 35-111	19 44-122
	03:21	WIS – Graham Mertz 1 yd run (Larsh kick) 5 plays, 9 yards, TOP 2:13, WF 14 - WIS 14				Passing Passing Ya		24-52-4 407	13-20-1 144
3rd	11:11	WF - Roberson 8 yd pass from Hartman (Crane kick) 5 plays, 50 yards, TOP 1:51, WF 21 - WIS 14				Total Plays	i	87	64
	08:45	WIS – Mertz 1 yd run (Larsh kick) 5 plays, 33 yards, TOP 2:15, WF 21 - WIS 21				Total Yards Average G	ain	518 6.0	266 4.2
	01:20	WIS – Mason Stokke 14 yd pass from Mertz (Larsh ki 2 plays, 32 yards, TOP 0:44, WIS 28 - WF 21	ck)			Fumbles-L Third Down		1-0 7-16	2-0 3-11
4th	13:49	WIS – Garrett Groshek 1 yd run (Larsh kick) 2 plays, 2 yards, TOP 0:40, WIS 35 - WF 21				Penalties-		5-26 4-34.2	6-39 6-35.0
	09:24	WIS – Jalen Berger 1 yd run (Larsh kick) 1 play, 3 yards, TOP 0:09, WIS 42 - WF 21				Interception Time of Po	ns-Yards	1-0 26:08	4-176 33:52
	00:06	WF - Christian Beal-Smith 1 yd run (Crane kick) 12 plays, 59 yards, TOP 2:08, WIS 42 - WF 28	5				e: 1,500 (res		00.02
						End of Gar	2 mph	n.	
							J		



DUKE'S MAYO BOWL XX South Carolina 38, North Carolina 21

Thursday, December 30, 2021, 11:30 am, ESPN

By STEVE REED, AP Sports Writer

CHARLOTTE, N.C. (AP) - Shane Beamer had a bucket of mayonnaise dumped over his head Thursday, putting a memorable and messy finish on the Gamecocks' 38-21 victory over North Carolina in the Duke's Mayo Bowl.

Jaheim Bell had five catches for 159 yards and two touchdowns for South Carolina (7-6), which rebounded nicely after it lost 30-0 to Clemson in its regularseason finale on Nov.



27. Kevin Harris added 169 yards rushing and a score, helping secure the mayo bath for Beamer.

Bell came into the game with 338 yards receiving and three TDs during the regular season, but figured prominently into the game plan early on.

The sophomore tight end got free for a 69yard touchdown reception from wide receiverturned-quarterback Dakereon Joyner and hauled in a 66-yard TD catch from former graduate assistant coach Zeb Noland on South Carolina's first two possessions.

Juju McDowell added a 35-yard TD run in the second quarter as South Carolina averaged 11.6 yards per play while opening a 25-13 lead in the first half.

Sam Howell threw for 205 yards and a touchdown for the Tar Heels (6-7), and reserve running back British Brooks had a bowl record 63-yard touchdown run for the Tar Heels.

South Carolina rotated Joyner and Noland under center, and both were effective.

Joyner came into the game having attempted only one pass this season and 31 in his college career.

But the element of

surprise proved effective on the Gamecocks' first possession, when Joyner hit the 6-foot-3, 232-pound Bell in stride down the middle of the field.

Joyner finished 9-of-9 passing for 160 yards and also ran for 64 yards. Noland was 3-of-6 passing for 82 yards as the Gamecocks went nearly three quarters before their first incomplete pass.

Howell, a projected first-round pick in the NFL draft, made several impressive throws with his strong, accurate arm. But the junior quarterback spent most of the game under heavy duress playing behind an offensive line that struggled most of the season.

The Tar Heels cut the lead to 11 midway through the third quarter on a double-reverse



flea flicker, with Howell finding a wide-open Garrett Walston for a 37-yard touchdown.

But South's Carolina's offense proved too much for a porous North Carolina defense as the Gamecocks racked up 543 yards on offense.





GAME CHANGER - Dakereon Joyner found Jaheim Bell on Carolina's first possession for a 69-yard touchdown pass with 10:15 left in the first quarter, giving the Gamecocks a lead it would not relinquish. Joyner was a perfect 9-for-9 passing and earned MVP honors while Bell had a career high 159 yards on five receptions.

_			North Carolina South Carolina	0 18	13 7	8 7	0 6	- 21 - 38		
<u>Scor</u>	ing Sum	nmary:								
Scor 1st 2nd 3rd 4th	ing Sum 10:14 07:45 00:27 13:11 05:44 02:27 00:44 09:53 07:24 07:24	USC - Jaheim Bell 6 3 plays, 93 y; USC - Bell 66 yd pas 3 plays, 78 y; USC - White 30 yd F 9 plays, 54 y; UNC - British Brooks 6 plays, 75 y; UNC - Atkins 40 yd F 8 plays, 50 y; USC - Juju McDowel 6 plays, 75 y; UNC - Atkins 36 yd F 8 plays, 56 y; USC - Kevin Harris 1 9 plays, 75 y; UNC - Garrett Walstor 6 plays, 75 y; UNC - Garrett Walstor 6 plays, 75 y; USC - White 22 FG	ards, TOP 05:14, USC 18 - UNC 63 yd run (Grayson Atkins kick) ards, TOP 02:16, USC 18 - UNC G ards, TOP 03:30, USC 18 - UNC I 35 yd run (White kick) ards, TOP 03:17, USC 25 - UNC G ards, TOP 01:43, USC 25 - UNC yd run (White kick) ards, TOP 05:07, USC 32 - UNC on 37 yd pass from Sam Howell (ards, TOP 02:29, USC 32 - UNC	ass from K 0 7 10 13 13 Ty Chandle 21	ai Kroeger)		Team Stat First Down Rushing-Y- Passing Ya Total Plays Total Plays Total Yards Average G Fumbles-L Third Dow Penalties-Y Punts-Aver Interceptio Time of Pc	ards ards ards ain ost n Conv. Yards rage ns-Yards ossession	UNC 14 29-128 12-21-0 205 50 333 6.7 0-0 1-10 4-37 5-46.6 0-0 20:58	USC 27 51-301 12-15-0 242 66 543 8.2 0-0 6-11 4-20 2-41.5 0-0 39:02
	00:50	USC - White 22 FG	γards, TOP 06:20, USC 35 - UNC γards, TOP 05:02, USC 38 - UNC				End of Ga	e: 11:34 a.m me: 2:43 p.m ed time: 3:00 re: 68 7 mph	1.	

